
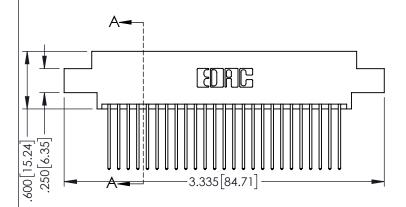
Contact Dimensions: 542-Wire Wrap .025 Sq.(0.64 Sq.) - Tail LG=.645(16.38) .100 (2.54) Contact Spacing x .200 (5.08) Row Spacing



1





345/395 SERIES CARD EDGE CONNECTOR PART NUMBER: 395-050-542-807

YOUR CONNECTION TO QUALITY & SERVICE

	CHECKED:	DATE:	
	SCALE: 1:1	SHEET 1	OF 2
0	DRAWING NUMBER 345-ENG-MASTER		ISSUE
			1

**SECTION A-A** 

ACAD REFERENCE NO. 345-ENG-MASTER

DRAWN: R.STA.MONICA DATE:MAY.16/2017

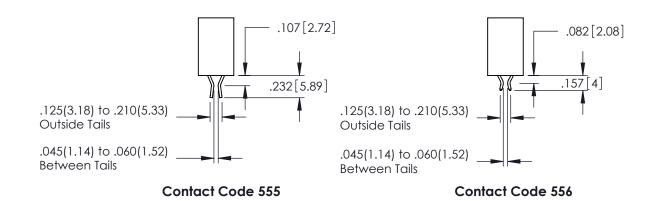
INSULATOR MATERIAL: THERMOPLASTIC PBT BLACK, UL 94V-0

CONTACT MATERIAL; COPPER TIN ALLOY

CONTACT PLATING: GOLD ON THE MATING AREA, TIN PLATING ON THE CONTACT TAILS, NICKEL UNDERPLATE

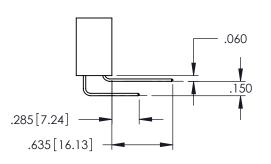
.160[4.06] POINT OF CONTACT .330[8.38] CARD SLOT .150 [3.81]





.060

.200 .235 [5.97] .635 [16.13]



.152[3.86] .362[9.19] .125(3.18) to .210(5.33) **Outside Tails** .045(1.14) to .060(1.52) Between Tails

## **Contact Code 558**

## Contact Code 559

## Contact Code 560

INSULATOR MATERIAL: THERMOPLASTIC POLYESTER, UL 94V-0 DAP MATERIAL AVAILABLE UPON REQUEST

CONTACT MATERIAL; COPPER ALLOY CONTACT PLATING: GOLD ON THE MATING AREA, TIN PLATING ON THE CONTACT TAILS, NICKEL UNDERPLATE

## 345/395 SERIES CARD EDGE CONNECTOR CONTACT CODE 555,556,558,559,560 DIMENSIONS

YOUR CONNECTION TO QUALITY & SERVICE

ACAD REFERENCE NO. 345-ENG-MASTER DATE:MAY.16/2017 DRAWN: R.STA.MONICA 1:1 SHEET 2 OF 2

345-ENG-MASTER