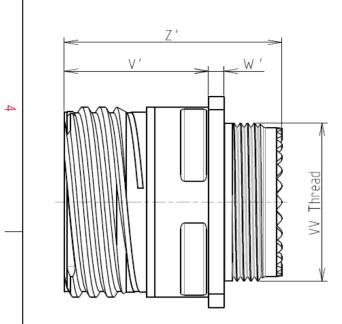

т	۵	н п	т	0







LAYOUT SHOWN AS

Keying Shown as example

CHARACTERISTICS

BASIC SERIES:

SHELL SIZE : 15

PLATING : M = Nickel

Н

SHELL TYPE : Square Flange Receptacle

CONTACT TYPE : Standard Crimp Contact

ယ

-Standard : Based on MIL-DTL-38999 Series III

	-Shell Material	: Composite				
N	-Shell Plating	: Nickel				
	-Insulator	: Thermoplastic				
	-Contacts	: Copper Alloy				
	-Seals & Grommet	: Silicon Elastomer				
	-Contact Plating	: Gold over copper Alloy 0.8µm minimum				
	-Durability	: 500 Mating cycles				
	-Delivered with Souriau contacts and Accessories					
	-Temperature Range	: -65°C to +200°C				
	-Salt Spray	: 2000 hours				
	-Mass	: 17.4 g ± 10%				

8D 0

G

15

Μ

15

Ρ

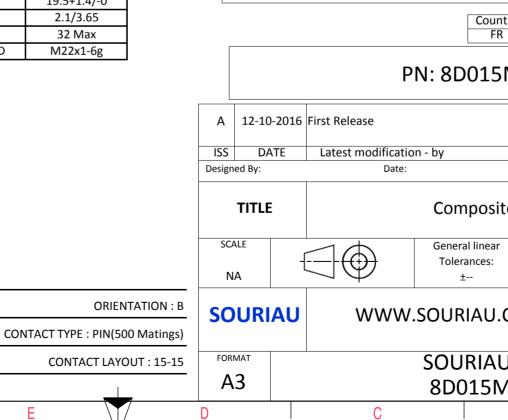
F

В

Dim	Nominal
Р	3.25±0.2
PP	4.39±0.2
R1	24.61
R2	23.01
S	31±0.3
V'	19.5+1.4/-0
W'	2.1/3.65
Ζ'	32 Max
VV THREAD	M22x1-6g

Е

SOURIAU shall not be liable for due to a use of the Products the Specifications issued by either (professional recomment



	Φ		A		_	
					4	
AS EXA	AMPLE				3	
s whic er of t	non-conformit ch does not co che Parties or b on, technical no	mply with by a third part	у			
untry FR 5M	Jurisdiction & Control List Not Listed					
				1	-	
		CUSTOME	RDRAWING	MOD N°		
site	ite Receptacle 8D series					
ar :	NPRDS / PROJECT 859					
	.COM This document is the property of SOURIAU it must not be reproduced or communicated without permission					
	DRG N° 15PB-C			SHEET 1/2		
	В		А		J	

-	Ŧ	G	г	m	Ū	0	
		Contact Layout					Panel Cutout
4		$\begin{array}{c} \begin{array}{c} & & & \\ & & & \\ & & & \\ & & & \\ & & \\ & & \\ & & \\ & & \\ & & \\ & & \\ & & \\ & & \\ & & \\ & & \\ & \\ & & \\ $			A	SQUARE FLANGE RECEPTACLE (TYPE (REAR MOUNTING))
	Contact position ID Locc X-axis (mm) A +.100 (2:54) B +.202 (5:13) C +.244 (6:20) D D E +.126 (5:4) E +.126 (3:20) F +.001 (-01) G 126 (5:54) Shell Arrangement Nun	Y-axis (mm) Contact position ID (mm) X-axis (mm) Y-axis (mm) +.225 (5.72) J 244 (6.20) +.014 (0.36) +.140 (3.56) K 202 (5.13) +.140 (3.56) +.014 (0.36) L 100 (2.54) +.225 (5.72) 113 (2.87) M +.000 (.00) +.140 (3.56) 229 (5.31) N +.110 (2.79) +.040 (1.02) 245 (6.22) P +.000 (.00) 077 (1.66) 209 (5.31) R 110 (2.79) +.040 (1.02) 113 (2.87)	1		M 25 –		QT 2
ω	size no. cor	ntacts contacts rating location <u>1 16 I P</u> MS20052-15 14 20 I All other MS20052-15				Ø Ø/ R	im ja AA R1 jT
	_					SOURIAU shall not be due to a use of the the Specifications issue	e Products whi ed by either of
N						(professional r PN:	Country FR 8D015N
					ISS DATE Designed By:	16 First Release Latest modification - by Date:	
_					SCALE NA	G G	composite eneral linear Tolerances: ±
		C	F	E	FORMAT A3	SC 8	URIAU.CO DURIAU D015M2
	Н	G		E	D	С	I

