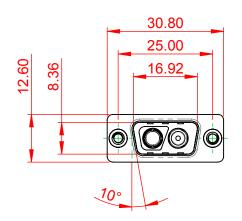


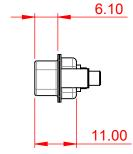
THIS IS A C.A.D. GENERATED DRAWING DO NOT MAKE MANUAL REVISIONS TO MASTER.



ISSUE NUMBER

(1)







MATERIAL: HOUSING: THERMOPLASTIC POLYESTER, UL94V-0 SHELL: STEEL, Sn or Ni PLATED CONTACT: COPPER ALLOY SEE ORDERING GUIDE FOR PLATING

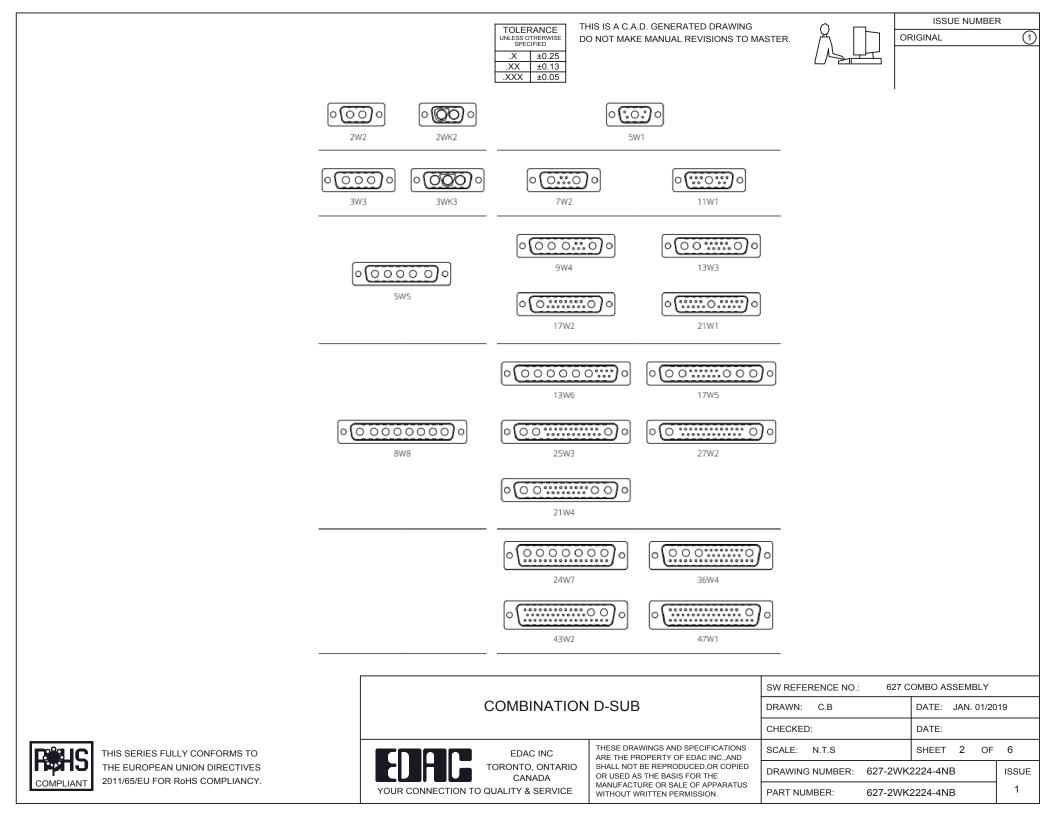
OPERATING TEMPERATURE: -55°C ~ 125°C

SIGNAL CONTACT CURRENT RATING: 5A PER CONTACT SIGNAL CONTACT RESISTANCE: 10mΩ MAX. INSULATOR RESISTANCE: 5000MΩ min. DIELECTRIC WITHSTANDING VOLTAGE: 1000V AC rms

|  |                                      | SW REFERENCE NO.: 627 COMBO ASSEMBLY                                                                                                  |                                 |            |       |
|--|--------------------------------------|---------------------------------------------------------------------------------------------------------------------------------------|---------------------------------|------------|-------|
|  | COMBINATION                          | DRAWN: C.B                                                                                                                            | DATE: JAN. 01/20                | 19         |       |
|  |                                      |                                                                                                                                       | CHECKED:                        | DATE:      |       |
|  | EDAC INC                             | THESE DRAWINGS AND SPECIFICATIONS<br>ARE THE PROPERTY OF EDAC INCAND                                                                  | SCALE: (IN C.A.D. 1:1)          | SHEET 1 OF | 4     |
|  | YOUR CONNECTION TO QUALITY & SERVICE | SHALL NOT BE REPRODUCED, OR COPIED<br>OR USED AS THE BASIS FOR THE<br>MANUFACTURE OR SALE OF APPARATUS<br>WITHOUT WRITTEN PERMISSION. | DRAWING NUMBER: 627-2WK2224-4NB |            | ISSUE |
|  |                                      |                                                                                                                                       | PART NUMBER: 627-2WK            | 2224-4NB   | 1     |



THIS SERIES FULLY CONFORMS TO THE EUROPEAN UNION DIRECTIVES 2011/65/EU FOR RoHS COMPLIANCY.



THIS IS A C.A.D. GENERATED DRAWING TOLERANCE UNLESS OTHERWISE SPECIFIED DO NOT MAKE MANUAL REVISIONS TO MASTER. .X ±0.25 .XX ±0.13 .XXX ±0.05



(1)

2W2 / 2WK2

3W3 / 3WK3

5W1 Male/Female

7W2 Male/Female





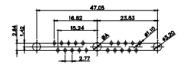
21W4 Male/Female



27W2 Male/Female



21W1 Male/Female



11W1 Male/Female 8W8 Female 47.00 31.76 23.53 22.83 17W2 Male/Female CURRENT RATING / ØA 10A / 2.2 20A / 3.3 8.31 30A / 3.7 40A / 4.2

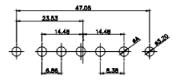


THIS SERIES FULLY CONFORMS TO THE EUROPEAN UNION DIRECTIVES 2011/65/EU FOR RoHS COMPLIANCY.

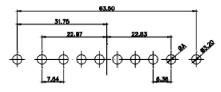
|                                      | 277 84                                                               | · ++-                   | 177        |       |
|--------------------------------------|----------------------------------------------------------------------|-------------------------|------------|-------|
|                                      | SW REFERENCE NO.: 627 COMBO ASSEMBLY                                 |                         |            |       |
| COMBINATION                          | DRAWN: C.B                                                           | DATE: JAN. 01/20        | )19        |       |
|                                      |                                                                      | CHECKED:                | DATE:      |       |
| EDAC INC                             | THESE DRAWINGS AND SPECIFICATIONS<br>ARE THE PROPERTY OF EDAC INCAND | SCALE: N.T.S            | SHEET 3 OF | 4     |
| TORONTO, ONTARIO<br>CANADA           | SHALL NOT BE REPRODUCED, OR COPIED<br>OR USED AS THE BASIS FOR THE   | DRAWING NUMBER: 627-2WK | 2224-4NB   | ISSUE |
| YOUR CONNECTION TO QUALITY & SERVICE | MANUFACTURE OR SALE OF APPARATUS<br>WITHOUT WRITTEN PERMISSION.      | PART NUMBER: 627-2WK    | 2224-4NB   | 1     |

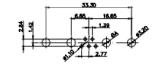
5W5 Male

5W5 Female



8W8 Male





THIS IS A C.A.D. GENERATED DRAWING TOLERANCE UNLESS OTHERWISE SPECIFIED DO NOT MAKE MANUAL REVISIONS TO MASTER. .X ±0.25





9W4 Male



25W3 Male



47.02 23.53 14,51 9.70 7.79 김 영



36W4 Female



13W3 Male



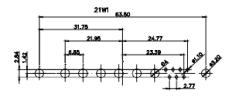
36W4 Male





30.50 20.70 16,62 13.72 15.24 6.74 2.77

13W6 Male



43W2 Male

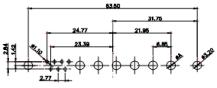




.XX ±0.13 .XXX ±0.05

9W4 Female

13W3 Female



43W2 Female

47W1 Female

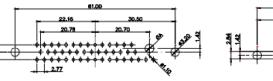


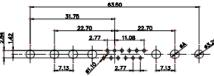
17W5 Male

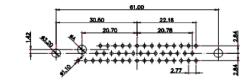
COMPLIANT












|                                                                  |                                                                                |                                                                                                                                                                                                                | SW REFERENCE NO.: 627 COMBO ASSEMBLY |            |       |
|------------------------------------------------------------------|--------------------------------------------------------------------------------|----------------------------------------------------------------------------------------------------------------------------------------------------------------------------------------------------------------|--------------------------------------|------------|-------|
|                                                                  | COMBINATION                                                                    | DRAWN: C.B                                                                                                                                                                                                     | DATE: JAN. 01/20                     | 19         |       |
|                                                                  |                                                                                |                                                                                                                                                                                                                | CHECKED:                             | DATE:      |       |
| THIS SERIES FULLY CONFORMS TO                                    | EDAC INC<br>TORONTO, ONTARIO<br>CANADA<br>YOUR CONNECTION TO QUALITY & SERVICE | THESE DRAWINGS AND SPECIFICATIONS<br>ARE THE PROPERTY OF EDAC INC.,AND<br>SHALL NOT BE REPRODUCED,OR COPIED<br>OR USED AS THE BASIS FOR THE<br>MANUFACTURE OR SALE OF APPARATUS<br>WITHOUT WRITTEN PERMISSION. | SCALE: N.T.S                         | SHEET 4 OF | 4     |
| THE EUROPEAN UNION DIRECTIVES<br>2011/65/EU FOR R₀HS COMPLIANCY. |                                                                                |                                                                                                                                                                                                                | DRAWING NUMBER: 627-2WK2224-4NB      |            | ISSUE |
|                                                                  |                                                                                |                                                                                                                                                                                                                | PART NUMBER: 627-2WK                 | 2224-4NB   | 1     |



17W5 Female

