SIEMENS

Data sheet

3VA5210-7ED32-0AA0



circuit breaker 3VA5 UL frame 250 breaking capacity class C 100kA @ 480 V 3-pole, line protection TM210, FTFM, In=100A overload protection Ir=100A fixed short-circuit protection Ii=10 x In nut keeper kit on both sides

Model				
product brand name	SENTRON			
product designation	Molded-case circuit breaker			
product designation / according to UL file	CFAS			
Product version	System protection			
design of the load switch / according to UL 489 / Heating, Air Conditioning, and Refrigeration circuit breaker (HACR Type)	Yes			
design of the load switch / according to UL 489 / High- Intensity-Discharge circuit breaker (HID Type)	No			
design of the load switch / according to UL 489 / Switching Duty circuit breaker (SWD Type)	No			
design of the overcurrent release	TM210			
protection function of the overcurrent release	LI			
number of poles	3			
General technical data				
rated insulation voltage Ui	800 V			
Max. rated operational voltage Ue with DC	750 V			
operating voltage / at AC / rated value	690 V			
power loss [W] / maximum	32 W			
Active power loss / for rated value of the current / at AC / in hot operating state / per pole	10.53 W			
mechanical service life (switching cycles) / typical	20 000			
Electrical endurance (switching cycles) / at AC-1 / at 380/415 V 50/60 Hz	8 000			
Electrical endurance (switching cycles) / at AC-1 / at 690 V 50/60 Hz	4 000			
electrical endurance (switching cycles) / at 480 V	8 000			
electrical endurance (switching cycles) / at 600 V	4 000			
Neutral conductors / upgradeable/retrofittable	No			
ground-fault monitoring version	without			
product function				
 communication function 	No			
 other measurement function 	No			
Net Weight	2.252 kg			
Current				
marking / according to UL 489 / 100%-rated breaker	No			
operational current				
● at 40 °C	100 A			
● at 45 °C	97 A			
● at 50 °C	95 A			

• at 55 °C	92 A
• at 60 °C	89 A
• at 65 °C	87 A
• at 70 °C	84 A
Switching capacity according to IEC 60947	
switching capacity class of the circuit breaker	C
breaking capacity maximum short-circuit current (Icu)	
• at 240 V	200 kA
• at 415 V	110 kA
• at 690 V	10 kA
breaking capacity operating short-circuit current (Ics)	
• at 240 V	200 kA
• at 415 V	110 kA
• at 690 V	10 kA
short-circuit current making capacity (lcm)	
• at 240 V	440 kA
• at 415 V	242 kA
• at 690 V	17 kA
design of short-circuit protection	For switching power values in DC networks, see the 3VA molded case circuit breaker device manual; link to be found under Service & Support
	in the last chapter
Switching capacity according to UL 489	
breaking capacity current	
• at 240 V	200 kA
• at 480 V	100 kA
• at 600 V	35 kA
Adjustable parameters	
Adjustable response value current / lg min.	100 A
Adjustable response value current / Ig min.	100 A
Ground fault protection / tripping switchable / I2t=ON/OFF	No
Mechanical Design	
height [in]	7.28 in
Height	185 mm
width [in]	4.13 in
Width	105 mm
depth [in]	3.27 in
depth	83 mm
Connections	
arrangement of electrical connectors / for main current	Front connection
circuit type of electrical connection / for main current circuit	nut keeper kit on both ends
	13 x 1 mm
Type of connectable conductor cross-section, connection screw, width x thickness, min.	
Type of connectable conductor cross-section, connection screw, width x thickness , max.	25 x 8 mm
design of the surface / of the connections / on the bottom of the switch (N, 2, 4, 6)	silver
Auxiliary circuit	
product component	
 undervoltage release 	No
 voltage trigger 	No
trip indicator	No
number of CO contacts / for auxiliary contacts	0
Accessories	
product extension / optional / motor drive	Yes
Environmental conditions	
protection class IP / on the front	IP40
ambient temperature	
 during operation / minimum 	-25 °C
 during operation / maximum 	70 °C

during storageduring storage			-40 °C 80 °C				
Certificates		_	00 0				
reference code / acco	ording to IEC 81346-2		Q				
General Product Ap	oproval				EMC	Declaration of Conformity	
SA CSA	<u>Confirmation</u>			(ال س	RCM	CE EG-Konf.	
Declaration of Conformity	Marine / Shipping	other					
UK CA	ABS	<u>Miscellaneou</u>	<u>IS</u>				
Further information				_			
Information- and Downloadcenter (Catalogs, Brochures,) http://www.siemens.com/lowvoltage/catalogs							
Industry Mall (Online ordering system) https://mall.industry.siemens.com/mall/en/en/Catalog/product?mlfb=3VA5210-7ED32-0AA0							

Service&Support (Manuals, Certificates, Characteristics, FAQs,...)

https://support.industry.siemens.com/cs/ww/en/ps/3VA5210-7ED32-0AA0

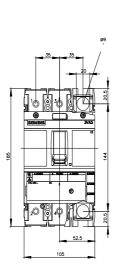
Image database (product images, 2D dimension drawings, 3D models, device circuit diagrams, ...) http://www.automation.siemens.com/bilddb/cax_en.aspx?mlfb=3VA5210-7ED32-0AA0

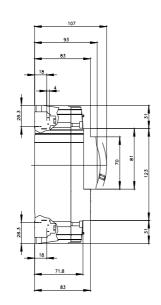
CAx-Online-Generator

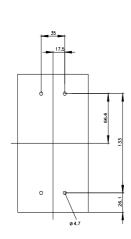
http://www.siemens.com/cax

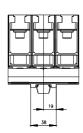
Tender specifications

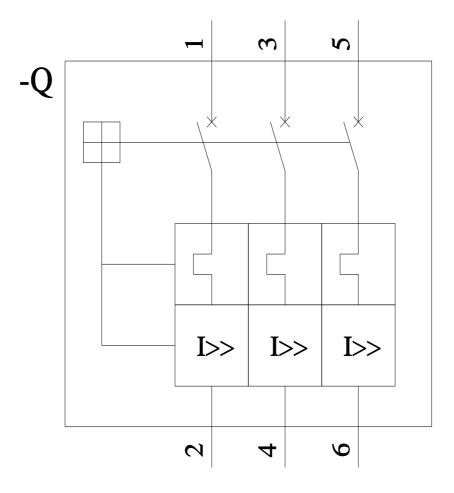
http://www.siemens.com/specifications

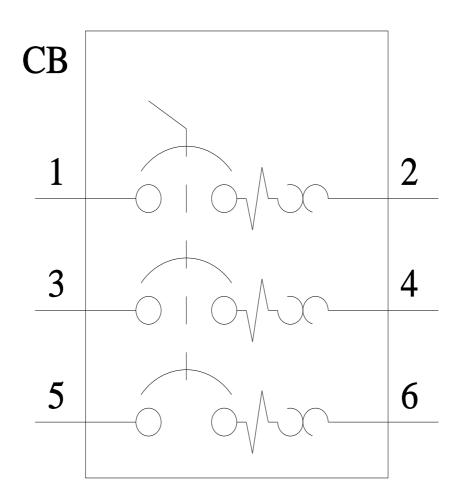












last modified:

7/15/2022 🖸