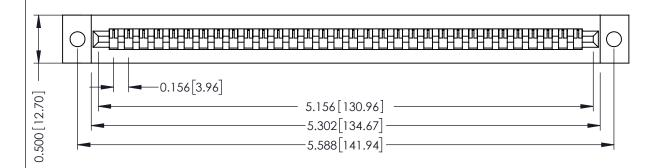
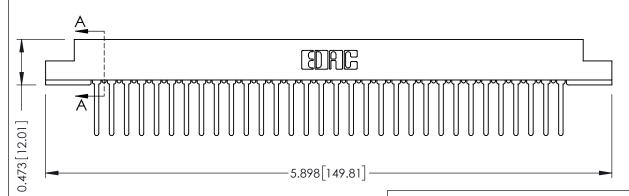
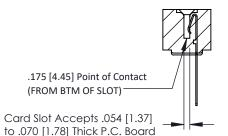
Mounting Option .128 (3.25) Dia. Mounting Holes **Contact Detail**

Wire Wrap .046x.013(1.17x0.33) - Tail LG=.520(13.21) .156 [3.96] Contact Spacing x .200 [5.08] Row Spacing





SECTION A-A



See Accompanying Pages for:

- **Contact Bend Details**
- **Mounting Options**

307 / 357 Card Edge Connector Part Number: 357-032-547-102



307 ENG MASTER J.LEE DATE: AUG. 11/09 SHEET 1 OF 3 307 Assembly



