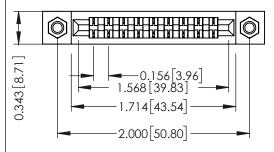
M3-0.5 Metric Threaded Inserts

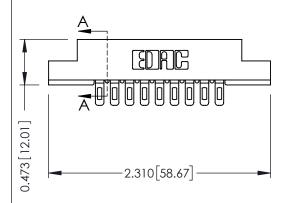
Wire Hole .089x.014(2.29x0.36) - Tail LG=.213(5.41) .156 [3.96] Contact Spacing x .200 [5.08] Row Spacing

THIS IS A C.A.D. GENERATED DRAWING DO NOT MAKE MANUAL REVISIONS TO MASTER.



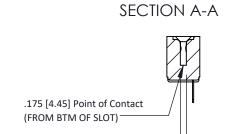
ORIGINAL (





See Accompanying Pages for:

- Contact Bend Details
- Mounting Options



Card Slot Accepts .054 [1.37] to .070 [1.78] Thick P.C. Board

DRAWN:

SCALE:

CHECKED:

ACAD REFERENCE NO.

NTS

DRAWING NUMBER

J.LEE

307 Assembly

307 ENG MASTER

OF 3

ISSUE

DATE: AUG. 11/09

DATE:

SHEET

307 / 357 Card Edge Connector

Part Number: 357-009-401-107

EDAC INC
TORONTO, ONTARIO
CANADA
YOUR CONNECTION TO QUALITY & SERVICE

TORONTO, ONTARIO
WITHOUT WRITTER PERMISSION.
WITHOUT WRITTER PERMISSION.



