Mounting Option
M3-0.5 Metric Threaded Inserts

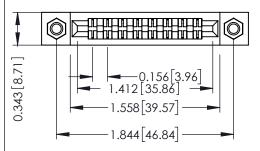
Contact Detail

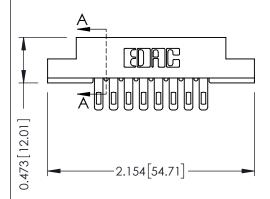
Wire Hole .087x.013(2.21x0.33) - Tail LG .282(7.16) .156 [3.96] Contact Spacing x .200 [5.08] Row Spacing THIS IS A C.A.D. GENERATED DRAWING DO NOT MAKE MANUAL REVISIONS TO MAS

ER.

ISSUE NUMBER

ORIGINAL





See Accompanying Pages for:

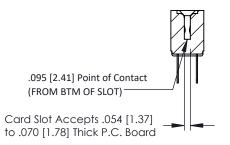
- Contact Bend Details
- Mounting Options

SECTION A-A

307 ENG MASTER

DATE: AUG. 11/09

SHEET 1 OF 3



J.LEE

307 Assembly

NTS

307 / 357 Card Edge Connector Part Number: 357-016-500-207		ACAD RE
		DRAWN:
		CHECKE
EDAC INC TORONTO, ONTARIO CANADA	THESE DRAWINGS AND SPECIFICATIONS ARE THE PROPERTY OF EDAC INC.,AND SHALL NOT BE REPRODUCED,OR COPIED OR USED AS THE BASIS FOR THE MANUFACTURE OR SALE OF APPARATUS WITHOUT WRITTEN PERMISSION.	SCALE:
		DRAWING
YOUR CONNECTION TO QUALITY & SERVICE		3



