

# PRODUCT FAMILY DATASHEET ANGELA

# **ANGELA**

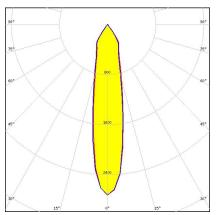
Ø120 mm LEDiL System Reflectors compatible with various accessories, sockets and solderless connectors and up to 32 mm LES size COBs

ANGELA family is part of the LEDiL System Reflectors range and shares the mechanical interface with ANGELETTE and ANGELINA. ANGELA reflectors (Ø120 mm, H 74.5 mm) are optimized for a wide range of COB's and are compliant with Zhaga solderless connectors. ANGELA is optimized to achieve beam angles (FWHM) from a very narrow 10° to an extremly wide 80° flood. An optional colour mixing sublens is available. Compatible with 3rd party connectors from Ideal, Bender+Wirth, TE and Molex.



#### **PRODUCTS:**

#### F13663\_ANGELA-M-B



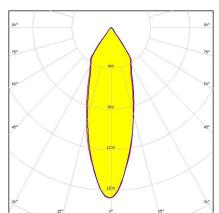
Dimensions: 119.5 mm x 119.5 mm

Height: 74.50 mm

~30° medium beam compatible with

BJB connectors

### F13381\_ANGELA-W

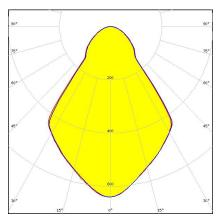


Dimensions: 119.5 mm x 119.5 mm

Height: 74.27 mm

~45° wide beam

### F13841\_ANGELA-XW-B



Dimensions: 119.5 mm x 119.5 mm

Height: 74.50 mm

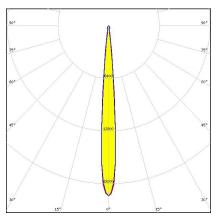
White version with ~70° wide beam compatible with BJB connectors



# PRODUCT FAMILY DATASHEET ANGELA

### **PRODUCTS:**

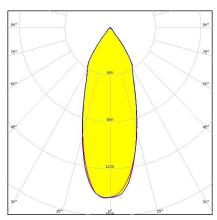
# F13379\_ANGELA-S



Dimensions: 119.5 mm x 119.5 mm Height: 74.27 mm

~10° spot beam

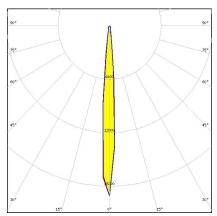
# F13664\_ANGELA-W-B



Dimensions: 119.5 mm x 119.5 mm Height: 74.50 mm

~45° wide beam compatible with BJB connectors

# F13662\_ANGELA-S-B

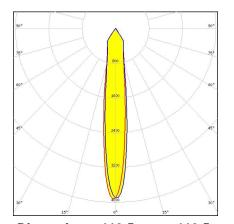


**Dimensions: 119.5 mm x 119.5 mm** 

Height: 74.50 mm

~10° spot beam compatible with BJB connectors

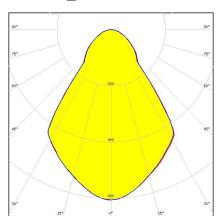
#### F13380\_ANGELA-M



**Dimensions: 119.5 mm x 119.5 mm** 

Height: 74.27 mm ~30° medium beam

#### F13840\_ANGELA-XW



Dimensions: 119.5 mm x 119.5 mm

Height: 74.27 mm

White version with ~70° wide beam



# PRODUCT FAMILY DATASHEET ANGELA

#### **GENERAL INFORMATION:**

NOTE: The typical beam angle will be changed by different color, chip size and chip position tolerance. The typical total beam angle is the full angle measured where the luminous intensity is half of the peak value.

#### **MATERIALS:**

As part of our continuous research and improvement processes, and to ensure the best possible quality and availability of our products, LEDiL reserves the right to change material grades without notice.

#### PRODUCT DATA USER AGREEMENT AND DISCLAIMER:

The measured data in the provided downloadable LEDiL Product Datasheets and Mechanical 2D-Drawings is rounded and provided as reference for planning. LEDiL Oy's optical specifications have been verified by conducting performance testing of the products in accordance with the company's quality system. The reported data are averaged results of multiple measurements with typical variation. LEDiL Oy reserves the right to without prior notification make changes and improvements to its products.

LEDiL Oy assumes neither warranty, nor guarantee nor any other liability of any kind for the contents and correctness of the provided data. The provided data has been generated with highest diligence but the provided data may in reality not represent the complete possible variation range of all intrinsic parameters. Therefore, in certain cases a deviation from the provided data could occur.

LEDiL Oy reserves the right to undertake technical changes of its products without further notification which could lead to changes in the provided data. LEDiL Oy assumes no liability of any kind for the possible deviation from any provided data or any other damage resulting from the usage of the provided data.

The user agrees to this disclaimer and user agreement with the download or usage of the provided files.

#### **LEDIL Oy**

Joensuunkatu 13 FI-24240 SALO Finland

#### LEDiL Inc.

228 West Page Street Suite D Sycamore IL 60178 USA

# Local sales and technical support

www.ledil.com/ where\_to\_buy

#### **Shipping locations**

Salo, Finland Hong Kong, China

#### **Distribution Partners**

www.ledil.com/ where\_to\_buy