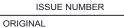
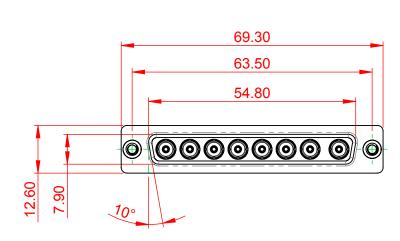


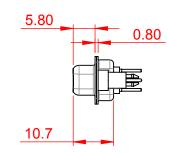
THIS IS A C.A.D. GENERATED DRAWING DO NOT MAKE MANUAL REVISIONS TO MASTER.

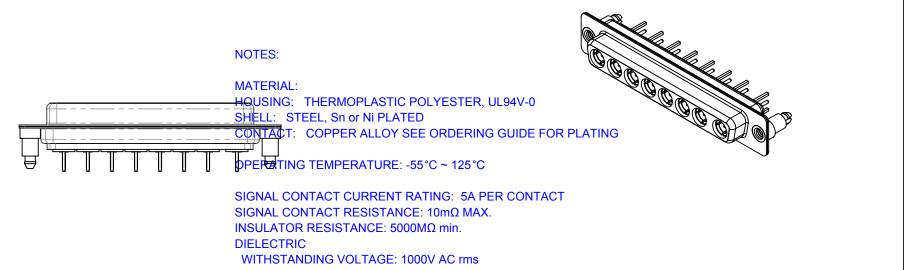
þ



(1)



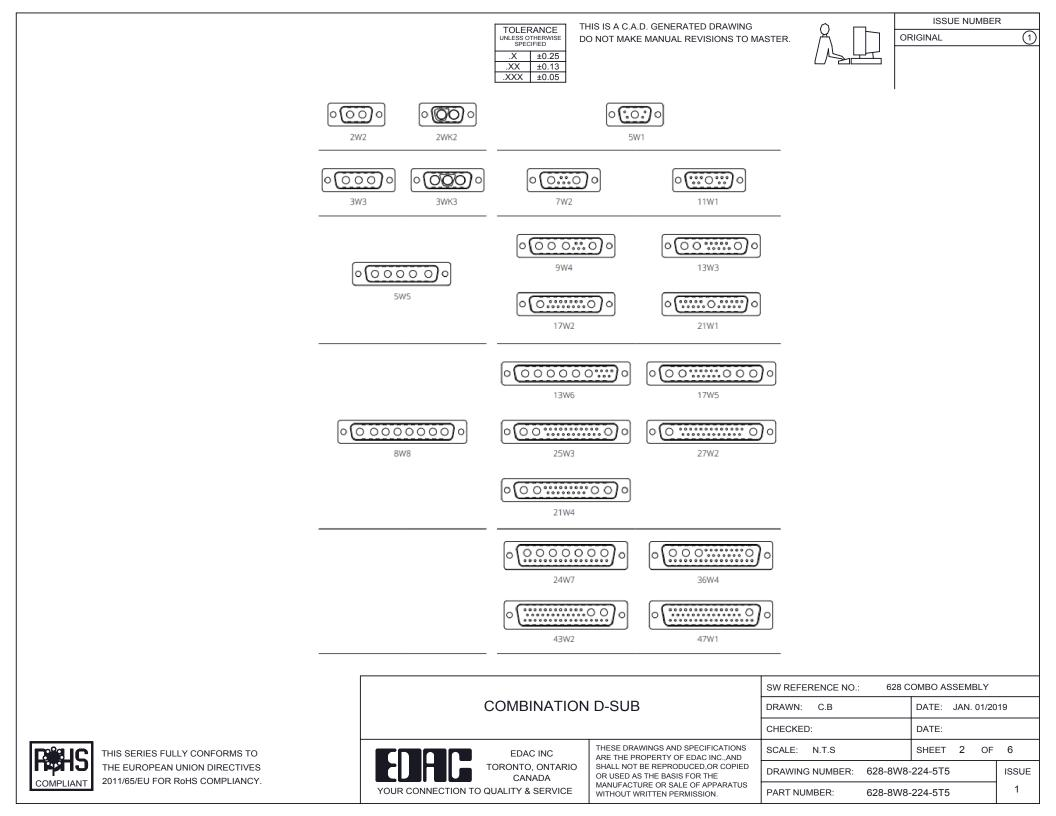




	COMBINATION D-SUB		SW REFERENCE NO.: 628 COMBO ASSEMBLY			
С			DRAWN: C	C.B	DATE: JAN. 01/20	19
			CHECKED:		DATE:	
	EDAC INC	THESE DRAWINGS AND SPECIFICATIONS ARE THE PROPERTY OF EDAC INC.,AND	SCALE: (IN	N C.A.D. 1:1)	SHEET 1 OF	4
	ORONTO, ONTARIO CANADA	SHALL NOT BE REPRODUCED OR COPIED OR USED AS THE BASIS FOR THE	DRAWING NU	UMBER: 628-8W8-	224-5T5	ISSUE
YOUR CONNECTION TO QU	JALITY & SERVICE	MANUFACTURE OR SALE OF APPARATUS WITHOUT WRITTEN PERMISSION.	PART NUMBE	ER: 628-8W8-	224-5T5	1



THIS SERIES FULLY CONFORMS TO THE EUROPEAN UNION DIRECTIVES 2011/65/EU FOR RoHS COMPLIANCY.



THIS IS A C.A.D. GENERATED DRAWING TOLERANCE UNLESS OTHERWISE SPECIFIED DO NOT MAKE MANUAL REVISIONS TO MASTER. .X ±0.25 .XX ±0.13 .XXX ±0.05





5W5 Male

5W5 Female

23.53

3W3 / 3WK3

8W8 Male

63.50

5W1 Male/Female

7W2 Male/Female





(1)

21W4 Male/Female



ale/Female



ale/Female

16.6

ISSUE

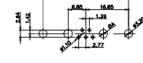
1

			1 2 15.65 ++		
		11W1 M	1ale/Female		27W2 Male
47.06 23.03 14.48 90 9528 9528 9528	8W8 Female				7587 7587 7587
+-mas++		17W2 M	1ale/Female		21W1 Male
CURRENT RATINO 10A / 2.2 20A / 3.3 30A / 3.7 40A / 4.2	G/ ØA	<u>87</u>	47.00 23.65 		344 314
				SW REFE	ERENCE NO.:
	COMBI	NATION E	)-SUB	DRAWN:	C.B
				CHECKEI	D:
ERIES FULLY CONFORMS TO	EDAC		HESE DRAWINGS AND SPECIFICATIONS	SCALE:	N.T.S



THIS SERIES FULLY CONFORMS TO THE EUROPEAN UNION DIRECTIVES 2011/65/EU FOR RoHS COMPLIANCY.

	SW REFERENCE NO .:	628 C	OMBO ASSEMB	3LY				
COMBINATION D-SUB		DRAWN: C.B		DATE: JAN. (	01/20	19		
		CHECKED:		DATE:				
EDAC INC	THESE DRAWINGS AND SPECIFICATIONS ARE THE PROPERTY OF EDAC INC.,AND	SCALE: N.T.S		SHEET 3	OF	4		
TORONTO, ONTARIO CANADA	SHALL NOT BE REPRODUCED, OR COPIED OR USED AS THE BASIS FOR THE	DRAWING NUMBER:	628-8W8-	-224-5T5		ISS		
YOUR CONNECTION TO QUALITY & SERVICE	MANUFACTURE OR SALE OF APPARATUS WITHOUT WRITTEN PERMISSION.	PART NUMBER:	628-8W8-	-224-5T5		1		



 TOLERANCE
 THIS IS A C.A.D. GENERATED DRAWING

 UNLESS OTHERWISE
 DO NOT MAKE MANUAL REVISIONS TO MASTER.

 .X
 ±0.25





9W4 Male



25W3 Male





36W4 Female



13W3 Male





51.00 30.50 13.72 16.62 5.74 15.24 1





13W6 Male



43W2 Male





17W5 Female

.XX ±0.13 .XXX ±0.05

9W4 Female

13W3 Female



43W2 Female

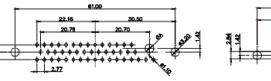
47W1 Female

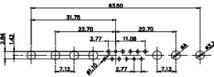


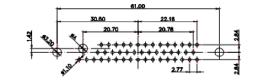
17W5 Male











				SW REFERENCE NO.: 628 COMBO ASSEMBLY			
			DRAWN: C.B	DATE: JAN. 01/207	19		
			CHECKED:	DATE:			
NFORMS TO	EDAC INC	THESE DRAWINGS AND SPECIFICATIONS ARE THE PROPERTY OF EDAC INCAND	SCALE: N.T.S	SHEET 4 OF	4		
DIRECTIVES COMPLIANCY.		SHALL NOT BE REPRODUCED, OR COPIED OR USED AS THE BASIS FOR THE MANUFACTURE OR SALE OF APPARATUS WITHOUT WRITTEN PERMISSION.	DRAWING NUMBER: 628-8W8	-224-5T5	ISSUE		
			PART NUMBER: 628-8W8	-224-5T5	1		



THIS SERIES FULLY CONFORMS TO THE EUROPEAN UNION DIRECTIVES 2011/65/EU FOR RoHS COMPLIANCY.