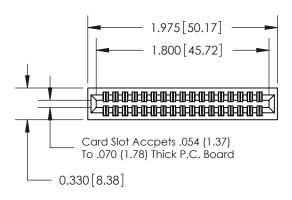
### **Mounting Option**

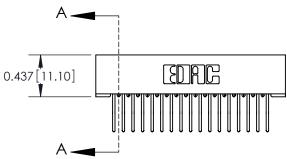
01-No Mounting Lugs

### **Contact Detail**

560-Extender Board Bend (Code 522 Contacts)

.100 [2.54] Contact Spacing x .140 [3.56] Row Spacing





# 0.437 [11.10]

# 341/391 Series Card Edge Connector Part Number: 391-034-560-201

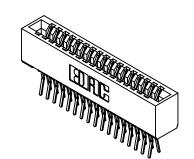
YOUR CONNECTION TO QUALITY & SERVICE

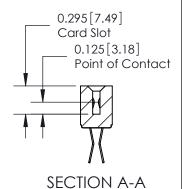
341 ENG MASTER DATE: SEPT. 03/09 J.LEE SHEET 1 OF 3

341 Assembly









## **See Accompanying Pages for:**

- **Contact Bend Details**
- **Mounting Options**
- **Features and Specifications**

DRIGINAL

1

### **Bend Detail**







# **Mounting Options**



| 341/391 Series Card Edge Connector<br>Bend Detail and Mounting Options |  | ACAD REFERENCE NO. 341 ENG MASTER |                          |        |  |
|--|--|-----------------------------------|--------------------------|--------|--|
|  |  | DRAWN: J.LEE                      | DATE: <b>SEPT. 03/09</b> |        |  |
|  |  | CHECKED:                          | DATE:                    |        |  |
| CANADA CANADA  | THESE DRAWINGS AND SPECIFICATIONS ARE THE PROPERTY OF EDAC INCAND SHALL NOT BE REPRODUCED, OR COPIED OR USED AS THE BASIS FOR THE MANUFACTURE OR SALE OF APPARATUS WITHOUT WRITTEN PERMISSION. | SCALE: NTS                        | SHEET 2                  | 2 OF 3 |  |
|  |  | DRAWING NUMBER                    |                          | ISSUE  |  |
|  |  | 341 Assembly                      |                          | 1      |  |

ISSUE NUME

ORIGINA

### **Features**

- UL Recognized
- .100 (2.54) Contact Spacing x .140 (3.56) Row Spacing
- Accepts .062 (1.57) Nominal Thickness P.C. Board
- Low Profile Insulator Body .437 (12.01)
- Contact Termination Options include P.C. Tail, Wire Hole, and Extender Board Bends
- Single or Dual Row Configurations
- Variety of Mounting Options
- Accepts Between Contact and In-Contact Polarizing Keys

### **Specifications**

- Insulator Material: Thermoplastic Polyester, UL 94V-0
- Contact Material: Copper, Nickel, Tin Alloy CA-725
- Contact Plating: Gold on the Mating Area, Tin on the Contact Tails, Nickel Underplate
- Current Rating: 3 Amperes Continuous
- Contact Resistance: 10 Milliohms Maximum
- Dielectric Withstanding Voltage: 1200 V AC rms at Sea Level Between Adjacent Contacts
- Insulation Resistance: 5000 Megohms Minimum
- Operating Temperature: -65 to +105 Degrees C
- Insertion Force: 16 oz (4.45 N) Maximum per Contact Pair when Tested with a .070 (1.78) Thick Gauge
- Withdrawal Force: 1 oz (0.28 N) Minimum per Contact Pair when Tested with a .054 (1.37) Thick Gauge

| 341/391 Series Card Edge Connector<br>Features and Specifications     |   | ACAD REFERENCE NO. 341 ENG MASTER |             |                          |        |
|---|---|-----------------------------------|-------------|--------------------------|--------|
|   |   | DRAWN:                            | J.LEE       | DATE: <b>SEPT. 03/09</b> |        |
|   |   | CHECKED:                          |             | DATE:                    |        |
| EDAC INC TORONTO, ONTARIO CANADA YOUR CONNECTION TO QUALITY & SERVICE | THESE DRAWINGS AND SPECIFICATIONS ARE THE PROPERTY OF EDAC INC.,AND SHALL NOT BE REPRODUCED,OR COPIED OR USED AS THE BASIS FOR THE MANUFACTURE OR SALE OF APPARATUS WITHOUT WRITTEN PERMISSION. | SCALE:                            | NTS         | SHEET :                  | 3 OF 3 |
|   |   | DRAWING                           | NUMBER      |                          | ISSUE  |
|   |   | 3                                 | 41 Assembly |                          | 1      |