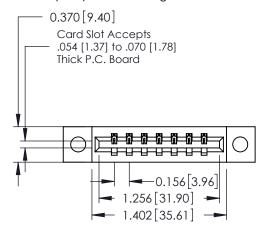
## **Mounting Option**

04-.156 (3.96) Dia. Mounting Holes



## **Contact Detail**

THIS IS A C.A.D. GENERATED DRAWING 544-Wire Wrap .050x.025(1.27x0.64) - Tail LG=.750(19.05) DO NOT MAKE MANUAL REVISIONS TO MASTER. .156 [3.96] Contact Spacing x .200 [5.08] Row Spacing

Part Number: 387-007-544-104

YOUR CONNECTION TO QUALITY & SERVICE

**EDAC INC** 

TORONTO, ONTARIO

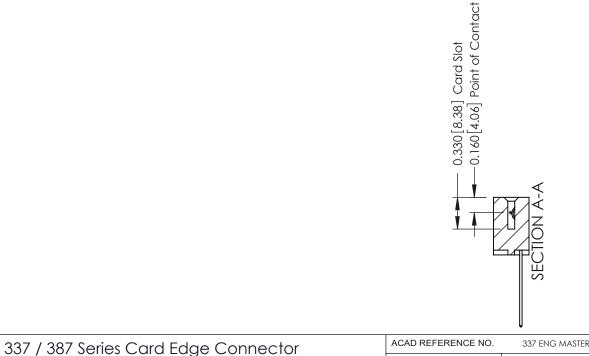
CANADA



ISSUE NUMBER

ORIGINAL

1



THESE DRAWINGS AND SPECIFICATIONS

ARE THE PROPERTY OF EDAC INC.,AND

OR USED AS THE BASIS FOR THE MANUFACTURE OR SALE OF APPARATUS

WITHOUT WRITTEN PERMISSION.

SHALL NOT BE REPRODUCED, OR COPIED

DRAWN:

SCALE:

CHECKED:

J.LEE

337 Assembly

NTS

DRAWING NUMBER

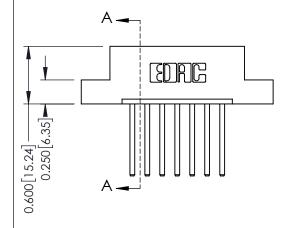
DATE: OCT. 06/09

OF 3

**ISSUE** 

DATE:

SHEET



**See Accompanying Pages for:** 

- **Contact Bend Details**
- **Mounting Options**



ISSUE NUMBER

ORIGINAL

1



337 / 387 Series Card Edge Connector Contact Bend Detail		ACAD REFERENCE NO. 337 E		G MASTER
		DRAWN: J.LEE	DATE: OCT. 06/09	
		CHECKED:	CKED: DATE:	
EDAC INC TORONTO, ONTARIO CANADA YOUR CONNECTION TO QUALITY & SERVICE	THESE DRAWINGS AND SPECIFICATIONS ARE THE PROPERTY OF EDAC INC.,AND SHALL NOT BE REPRODUCED, OR COPIED OR USED AS THE BASIS FOR THE MANUFACTURE OR SALE OF APPARATUS WITHOUT WRITTEN PERMISSION.	SCALE: NTS	SHEET	2 <b>OF</b> 3
		DRAWING NUMBER		ISSUE
		337 Assembly		1

