Mounting Option .116 (2.95) I.D. Floating Eyelets **Contact Detail**

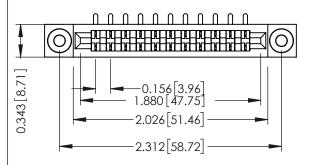
90 Degree Bend (Code 421 Contacts)

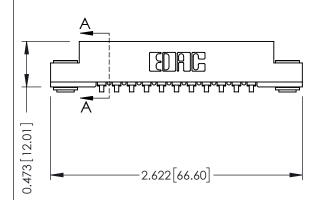
.156 [3.96] Contact Spacing x .200 [5.08] Row Spacing

THIS IS A C.A.D. GENERATED DRAWING DO NOT MAKE MANUAL REVISIONS TO MASTER.



1 ORIGINAL





See Accompanying Pages for:

- **Contact Bend Details**
- **Mounting Options**

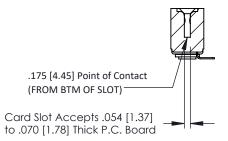
SECTION A-A

307 ENG MASTER DATE: AUG. 11/09

SHEET 1 OF 3

ISSUE

DATE:



ACAD REFERENCE NO.

J.LEE

DRAWN:

307 / 357 Card Edge Connector			
Part Number: 357-011-453-103			
	EDAC INC	THESE DRAWINGS AND SPECIFICATIONS	
	TORONTO, ONTARIO	ARE THE PROPERTY OF EDAC INC.,AND SHALL NOT BE REPRODUCED,OR COPIED	r
	CANADA	OR USED AS THE BASIS FOR THE	l

YOUR CONNECTION TO QUALITY & SERVICE

103		
		CHECKED:
	THESE DRAWINGS AND SPECIFICATIONS ARE THE PROPERTY OF EDAC INC. AND	SCALE: NTS
	SHALL NOT BE REPRODUCED, OR COPIED OR USED AS THE BASIS FOR THE	DRAWING NUMBER
	MANUFACTURE OR SALE OF APPARATUS WITHOUT WRITTEN PERMISSION.	307 Assembly



