Contact Dimensions: 523-P.C. Tail .025 Sq.(0.64 Sq.) - Tail LG=.390(9.91) .100 (2.54) Contact Spacing x .200 (5.08) Row Spacing



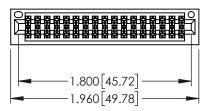
1

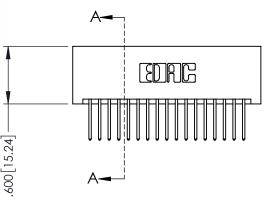
..330[8.38] CARD SLOT .160[4.06] POINT OF CONTACT

SECTION A-A

ACAD REFERENCE NO. 345-ENG-MASTER

50 [3.81]

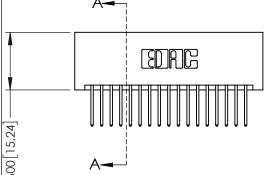




345/395 SERIES CARD EDGE CONNECTOR PART NUMBER: 345-034-523-201

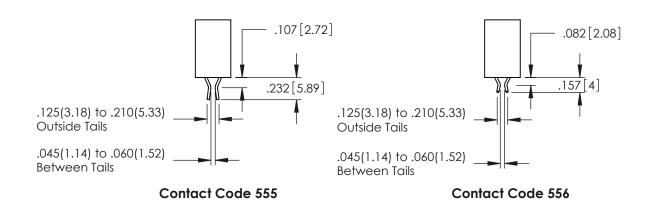
YOUR CONNECTION TO QUALITY & SERVICE

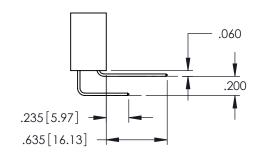
NINECTOR	DRAWN:	R.STA.MONICA	DATE: MA	Y.16/2017
	CHECKE	D:	DATE:	
E DRAWINGS AND SPECIFICATIONS THE PROPERTY OF EDAC INCAND	SCALE:	1:1	SHEET 1	OF 2
L NOT BE REPRODUCED,OR COPIED USED AS THE BASIS FOR THE	DRAWING NUMBER			ISSUE
JEACTURE OR SALE OF APPARATUS	345-ENG-MASTER		1	

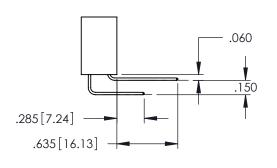


INSULATOR MATERIAL: THERMOPLASTIC PBT BLACK, UL 94V-0 CONTACT MATERIAL; COPPER TIN ALLOY

CONTACT PLATING: GOLD ON THE MATING AREA, TIN PLATING ON THE CONTACT TAILS, NICKEL UNDERPLATE









Contact Code 558

Contact Code 559

Contact Code 560

INSULATOR MATERIAL: THERMOPLASTIC POLYESTER, UL 94V-0

DAP MATERIAL AVAILABLE UPON REQUEST

CONTACT MATERIAL; COPPER ALLOY CONTACT PLATING: GOLD ON THE MATING AREA, TIN PLATING ON THE CONTACT TAILS, NICKEL UNDERPLATE

345/395 SERIES CARD EDGE CONNECTOR CONTACT CODE 555,556,558,559,560 DIMENSIONS

YOUR CONNECTION TO QUALITY & SERVICE

ACAD REFERENCE NO. 345-ENG-MASTER DATE:MAY.16/2017 DRAWN: R.STA.MONICA 1:1 SHEET 2 OF 2

345-ENG-MASTER