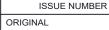
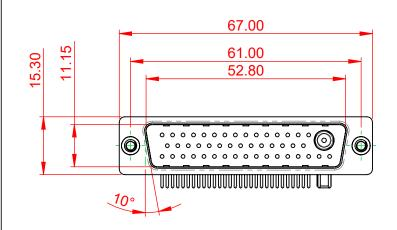
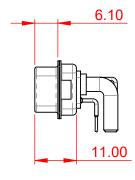


THIS IS A C.A.D. GENERATED DRAWING DO NOT MAKE MANUAL REVISIONS TO MASTER.



(1)

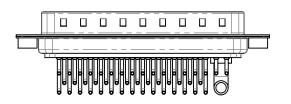




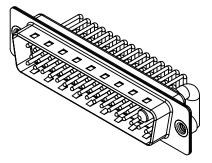
## NOTES:

MATERIAL: HOUSING: THERMOPLASTIC POLYESTER, UL94V-0 SHELL: STEEL, Sn or Ni PLATED CONTACT: COPPER ALLOY SEE ORDERING GUIDE FOR PLATING





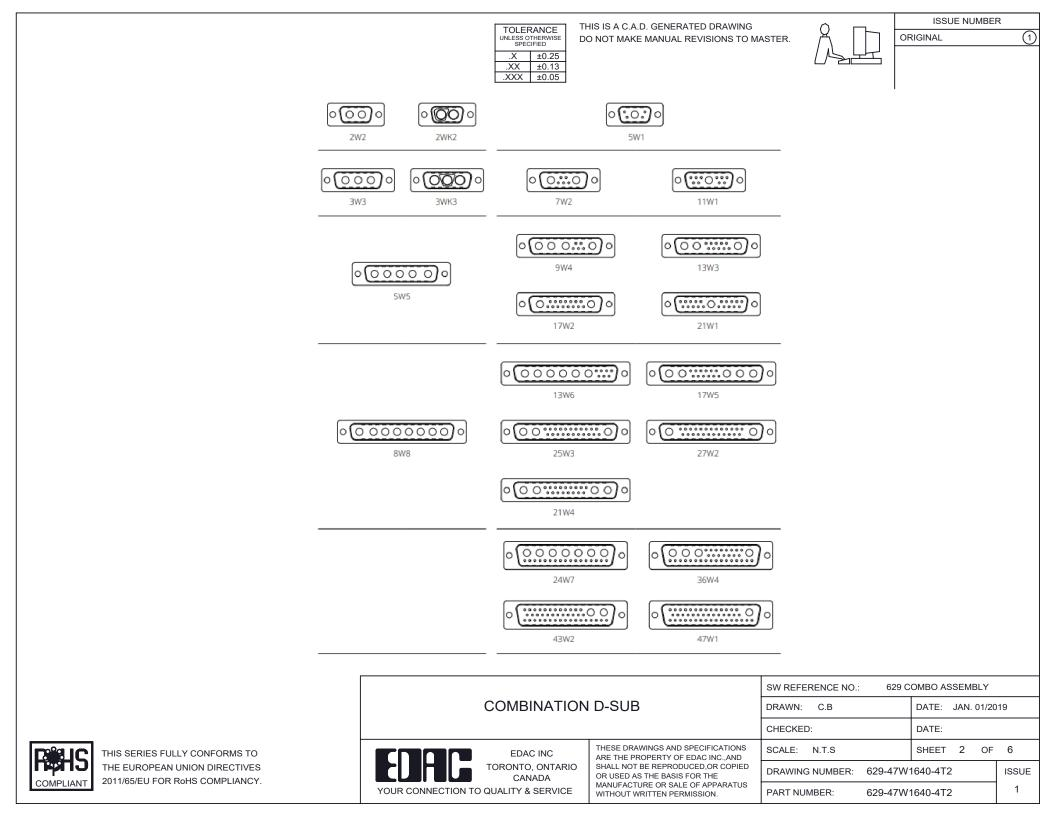
SIGNAL CONTACT CURRENT RATING: 5A PER CONTACT SIGNAL CONTACT RESISTANCE:  $10m\Omega$  MAX. INSULATOR RESISTANCE:  $5000M\Omega$  min. DIELECTRIC WITHSTANDING VOLTAGE: 1000V AC rms



|  |  | SW REFERENCE NO.: 629 COMBO ASSEMBLY |                  |       |  |
|--|--|--------------------------------------|------------------|-------|--|
| COMBINATION                            | COMBINATION D-SUB  |                                      | DATE: JAN. 01/20 | 19    |  |
|  |  |                                      | DATE:            |       |  |
| EDAC INC<br>TORONTO, ONTARIO<br>CANADA | THESE DRAWINGS AND SPECIFICATIONS<br>ARE THE PROPERTY OF EDAC INC.,AND<br>SHALL NOT BE REPRODUCED,OR COPIED<br>OR USED AS THE BASIS FOR THE<br>MANUFACTURE OR SALE OF APPARATUS<br>WITHOUT WRITTEN PERMISSION. | SCALE: (IN C.A.D. 1:1)               | SHEET 1 OF       | 4     |  |
|  |  | DRAWING NUMBER: 629-47W1640-4T2      |                  | ISSUE |  |
| YOUR CONNECTION TO QUALITY & SERVICE   |  | PART NUMBER: 629-47W                 | 1640-4T2         | 1     |  |



THIS SERIES FULLY CONFORMS TO THE EUROPEAN UNION DIRECTIVES 2011/65/EU FOR RoHS COMPLIANCY.





THIS IS A C.A.D. GENERATED DRAWING DO NOT MAKE MANUAL REVISIONS TO MASTER.



2W2 / 2WK2

3W3 / 3WK3

5W1 Male/Female

7W2 Male/Female

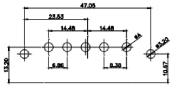
24W7 Male/Female



**ISSUE NUMBER** 

 $\overline{(1)}$ 

5W5 Male



PCB EDGE

8W8 Male



PCB EDGE



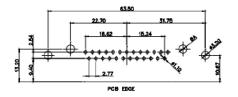
POB EDGE

53.50 22.70 31.70 7.13 11.00 9.70 1

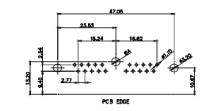
PCB EDGE

27W2 Male/Female

21W4 Male/Female

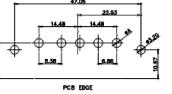


21W1 Male/Female



|                                     |                                      | SW REFERENCE NO.: 629 COMBO ASSEMBLY   |                                 |            |       |
|-------------------------------------|--------------------------------------|--|---------------------------------|------------|-------|
|                                     |                                      |  | OMBINATION D-SUB DRAWN: C.B     |            | 19    |
|                                     |                                      |  | CHECKED:                        | DATE:      |       |
| EDAC INC<br>TORONTO, ONTA<br>CANADA | EDAC INC                             | THESE DRAWINGS AND SPECIFICATIONS<br>ARE THE PROPERTY OF EDAC INC.,AND<br>SHALL NOT BE REPRODUCED,OR COPIED<br>OR USED AS THE BASIS FOR THE<br>MANUFACTURE OR SALE OF APPARATUS<br>WITHOUT WRITTEN PERMISSION. | SCALE: N.T.S                    | SHEET 3 OF | 4     |
|                                     | TORONTO, ONTARIO<br>CANADA           |  | DRAWING NUMBER: 629-47W1640-4T2 |            | ISSUE |
|                                     | YOUR CONNECTION TO QUALITY & SERVICE |  | PART NUMBER: 629-47W            | 1640-4T2   | 1     |

5W5 Female



8W8 Female

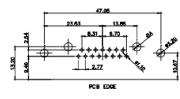
CURRENT RATING / ØA

10A / 2.2 20A / 3.3 30A / 3.7 40A / 4.2





11W1 Male/Female



PCB EDGE



THIS SERIES FULLY CONFORMS TO THE EUROPEAN UNION DIRECTIVES 2011/65/EU FOR RoHS COMPLIANCY.

THIS IS A C.A.D. GENERATED DRAWING TOLERANCE UNLESS OTHERWISE SPECIFIED DO NOT MAKE MANUAL REVISIONS TO MASTER.













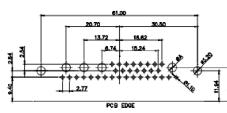


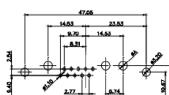
13W3 Male





25W3 Male

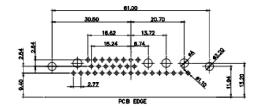




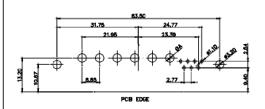
PCB EDGE

31.75

36W4 Female



13W6 Male





13W6 Female

13W3 Female

.X ±0.25 .XX ±0.13 .XXX ±0.05

## 43W2 Female

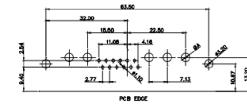


17W5 Male

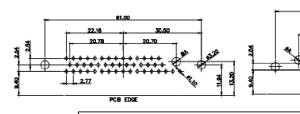








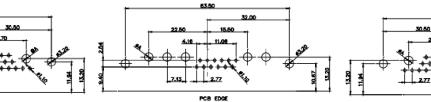
COMPLIANT



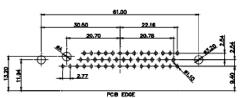
20.70

13.72

PCB EDGE



PCB EDGE



|   |  |  | SW REFERENCE NO.: 629 COMBO ASSEMBLY |            |       |
|---|--|--|--------------------------------------|------------|-------|
|   | COMBINATION  | DRAWN: C.B   | DATE: JAN. 01/20                     | 19         |       |
|   |  |  | CHECKED:                             | DATE:      |       |
| THIS SERIES FULLY CONFORMS TO<br>THE EUROPEAN UNION DIRECTIVES<br>2011/65/EU FOR RoHS COMPLIANCY. | EDAC INC<br>TORONTO, ONTARIO<br>CANADA<br>YOUR CONNECTION TO QUALITY & SERVICE | THESE DRAWINGS AND SPECIFICATIONS<br>ARE THE PROPERTY OF EDAC INC.,AND<br>SHALL NOT BE REPRODUCED,OR COPIED<br>OR USED AS THE BASIS FOR THE<br>MANUFACTURE OR SALE OF APPARATUS<br>WITHOUT WRITTEN PERMISSION. | SCALE: N.T.S                         | SHEET 4 OF | 4     |
|   |  |  | DRAWING NUMBER: 629-47W              | 1640-4T2   | ISSUE |
|   |  |  | PART NUMBER: 629-47W1640-4T2         |            | 1     |



0.50

2.77

22,16

20.78



24.77