



Features:

- · Universal AC input / Full range
- High efficiency up to 88.5%
- Protections: Short circuit / Over current / Over voltage / Over temperature
- Cooling by free air convection
- Built-in active PFC function
- Class 2 power unit
- Pass LPS
- 100% full load burn-in test
- High reliability
- · Suitable for LED lighting and moving sign applications
- · Compliance to worldwide safety regulations for lighting
- 2 years warranty

SPECIFICATION







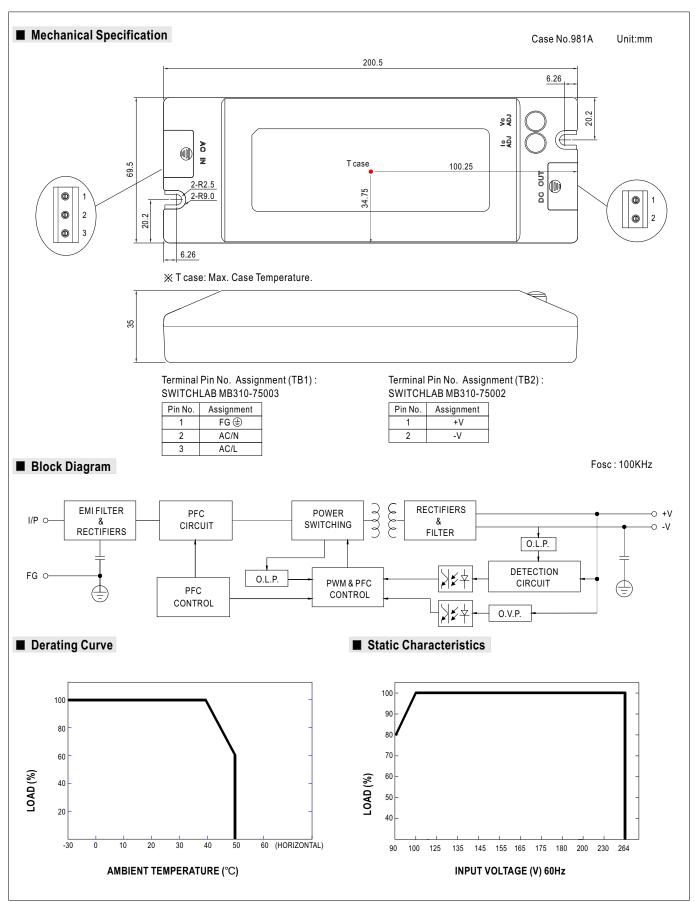


PECIFIC	DATION					BS EN/EN		
MODEL		PLC-100-12	PLC-100-15	PLC-100-20	PLC-100-24	PLC-100-27	PLC-100-36	PLC-100-48
ОИТРИТ	DC VOLTAGE	12V	15V	20V	24V	27V	36V	48V
	CONSTANT CURRENT REGION Note.4	9 ~ 12V	11.25 ~ 15V	15 ~ 20V	18 ~ 24V	20.25 ~ 27V	27 ~ 36V	36 ~ 48V
	RATED CURRENT Note.6	5A	5A	4.8A	4A	3.55A	2.65A	2A
	CURRENT RANGE Note.6	0 ~ 5A	0 ~ 5A	0 ~ 4.8A	0 ~ 4A	0 ~ 3.55A	0 ~ 2.65A	0 ~ 2A
	RATED POWER Note.6	60W	75W	96W	96W	95.85W	95.4W	96W
	RIPPLE & NOISE (max.) Note.2	150mVp-p	150mVp-p	150mVp-p	150mVp-p	150mVp-p	150mVp-p	200mVp-p
	VOLTAGE ADJ. RANGE(Vo ADJ)	10.2 ~ 12V	12.8 ~ 15V	17 ~ 20V	20.4 ~ 24V	23 ~ 27V	30.6 ~ 36V	40.8 ~ 48V
	CURRENT ADJ. RANGE(Io ADJ)	3.75 ~ 5A	3.75 ~ 5A	3.6 ~ 4.8A	3 ~ 4A	2.6 ~ 3.55A	2~2.65A	1.5 ~ 2A
	VOLTAGE TOLERANCE Note.3	±3.0%	±3.0%	±3.0%	±3.0%	±3.0%	±2.0%	±2.0%
	LINE REGULATION	±1.0%		•	•			•
	LOAD REGULATION	±2.0%						
	SETUP, RISE TIME	500ms, 80ms/230VAC 1200ms, 80ms/115VAC at full load						
	HOLD UP TIME (Typ.)	60ms/230VAC 16ms/115VAC at full load						
INPUT	VOLTAGE RANGE Note.5	90 ~ 264VAC 127 ~ 370VDC						
	FREQUENCY RANGE	47 ~ 63Hz						
	POWER FACTOR (Typ.)	PF>0.95/115VAC, PF>0.95/230VAC at full load (Please refer to "Power Factor Characteristic" curve)						
	TOTAL HARMONIC DISTORTION	THD< 20% when output loading≧75% at 115VAC/230VAC input						
	EFFICIENCY (Typ.)	83%	85%	88.5%	88.5%	88%	88%	88.5%
	AC CURRENT (Typ.)	12V:0.8A/115VA	C 0.4A/230VAC	15V:0.9A/115	5VAC 0.45A/230	VAC 20V ~ 48	3V:1.1A/115VAC	0.55A/230VAC
	INRUSH CURRENT (Typ.)	COLD START 40A(twidth=950µs measured at 50% Ipeak) at 230VAC						
	MAX. No. of PSUs on 16A CIRCUIT BREAKER	3 units (circuit breaker of type B) / 5 units (circuit breaker of type C) at 230VAC						
	LEAKAGE CURRENT	<0.75mA/240VAC						
PROTECTION	OVER CURRENT (Typ.) Note.4	95 ~ 102%						
			Constant current li	miting, recovers a	utomatically after fa	ault condition is ren	noved	
	OVER VOLTAGE	13 ~ 16V	16.5 ~ 20V	22 ~ 27V	27 ~ 34V	30 ~ 36V	39 ~ 48V	52 ~ 64V
		Protection type : Shut down and latch off o/p voltage, re-power on to recover						
	OVER TEMPERATURE	Shut down o/p voltage, re-power on to recover						
ENVIRONMENT	WORKING TEMP.	-30 ~ +50°C (Refer to "Derating Curve")						
	WORKING HUMIDITY	20 ~ 95% RH non-condensing						
		-40 ~ +80°C, 10 ~ 95% RH						
	TEMP. COEFFICIENT	±0.03%/°C (0~50°C)						
	VIBRATION	10 ~ 500Hz, 2G 12min./1cycle, period for 72min. each along X, Y, Z axes						
	VIBRATION	1 10 ~ 500HZ. ZG	12min./1cvcle. peri	od for 72min, eacl	h along X. Y. Z axe	S		
	SAFETY STANDARDS Note.7	UL1310, TUV BS	EN/EN60950-1, BS	EN/EN61347-1, B	S EN/EN61347-2-1	s 3, GB19510.14, GB C TP TC 004 approve		
		UL1310, TUV BS CAN/CSA C22.2	EN/EN60950-1, BS	EN/EN61347-1, B t for 48V),J61347-1	S EN/EN61347-2-1 I, J61347-2-13,EAC	3, GB19510.14, GB		
	SAFETY STANDARDS Note.7	UL1310, TUV BS CAN/CSA C22.2 I/P-O/P:3.75KV	EN/EN60950-1, BS No. 223-M91(excep	E EN/EN61347-1, B t for 48V),J61347-1 AC O/P-FG:0.5h	S EN/EN61347-2-1 I, J61347-2-13,EAC (VAC	3, GB19510.14, GB		
	SAFETY STANDARDS Note.7 WITHSTAND VOLTAGE	UL1310, TUV BS CAN/CSA C22.2 I/P-O/P:3.75KV I/P-O/P, I/P-FG,	EN/EN60950-1, BS No. 223-M91(excep AC I/P-FG:2KV/ O/P-FG:100M Oh	E EN/EN61347-1, B t for 48V), J61347-1 AC O/P-FG:0.5h ms / 500VDC / 25	S EN/EN61347-2-1 I, J61347-2-13,EAC (VAC °C/ 70% RH	3, GB19510.14, GB	ed	EN61000-3-3,
	SAFETY STANDARDS Note.7 WITHSTAND VOLTAGE ISOLATION RESISTANCE	UL1310, TUV BS CAN/CSA C22.2 I/P-O/P:3.75KV I/P-O/P, I/P-FG, Compliance to B EAC TP TC 020	EN/EN60950-1, BS No. 223-M91(excep AC I/P-FG:2KV/ O/P-FG:100M Oh S EN/EN55015, GB S EN/EN61000-4-2	E EN/EN61347-1, B at for 48V), J61347-1 AC O/P-FG:0.5h ms / 500VDC / 25 117743, GB17625.2	S EN/EN61347-2-1 I, J61347-2-13,EAC (VAC °C/ 70% RH I, BS EN/EN61000	3, GB19510.14, GB CTP TC 004 approve	ed '0% load) ; BS EN/E	
	SAFETY STANDARDS Note.7 WITHSTAND VOLTAGE ISOLATION RESISTANCE EMC EMISSION	UL1310, TUV BS CAN/CSA C22.2 I/P-O/P:3.75KV. I/P-O/P, I/P-FG, Compliance to B EAC TP TC 020 Compliance to B	EN/EN60950-1, BS No. 223-M91(excep AC I/P-FG:2KV/ O/P-FG:100M Oh S EN/EN55015, GB S EN/EN61000-4-2	EEN/EN61347-1, B t for 48V), J61347-1 AC O/P-FG:0.5H ms / 500VDC / 25 117743, GB17625.1 2,3,4,5,6,8,11, BS I	S EN/EN61347-2-1 I, J61347-2-13,EAC (VAC °C/ 70% RH I, BS EN/EN61000	3, GB19510.14, GB C TP TC 004 approve -3-2,-3, Class C (≧7	ed '0% load) ; BS EN/E	
SAFETY & EMC	SAFETY STANDARDS Note.7 WITHSTAND VOLTAGE ISOLATION RESISTANCE EMC EMISSION EMC IMMUNITY	UL1310, TUV BS CAN/CSA C22.2 I/P-O/P:3.75KV. I/P-O/P, I/P-FG, Compliance to B EAC TP TC 020 Compliance to B criteria A,EAC TI	EN/EN60950-1, BS No. 223-M91(excep AC I/P-FG:2KV/- O/P-FG:100M Oh S EN/EN55015, GB S EN/EN61000-4-2 P TC 020 MIL-HDBK-217F	EEN/EN61347-1, B t for 48V), J61347-1 AC O/P-FG:0.5H ms / 500VDC / 25 117743, GB17625.1 2,3,4,5,6,8,11, BS I	S EN/EN61347-2-1 I, J61347-2-13,EAC (VAC °C/ 70% RH I, BS EN/EN61000	3, GB19510.14, GB C TP TC 004 approve -3-2,-3, Class C (≧7	ed '0% load) ; BS EN/E	

NOTE

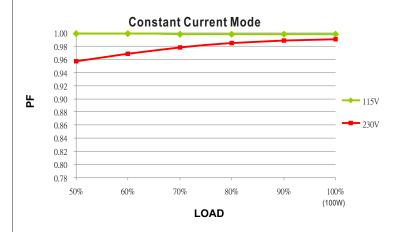
- 1. All parameters NOT specially mentioned are measured at 230VAC input, rated load and 25°C of ambient temperature.
- 2. Ripple & noise are measured at 20MHz of bandwidth by using a 12" twisted pair-wire terminated with a 0.1uf & 47uf parallel capacitor.
- 3. Tolerance : includes set up tolerance, line regulation and load regulation.
- 4. Please refer to "DRIVING METHODS OF LED MODULE".
- Please relief to Driving Man Hobs of LED Models.
 Derating may be needed under low input voltage. Please check the static characteristics for more details.
 This is the maximum possible output current and power. Over load protection may be activated slightly below this level to comply with the requirement
- Safety and EMC design refer to BS EN/EN60598-1, subject 8750(UL), CNS15233, GB7000.1, FCC part18.
- 8. The power supply is considered as a component that will be operated in combination with final equipment. Since EMC performance will be affected by the complete installation, the final equipment manufacturers must re-qualify EMC Directive on the complete installation again.
- 9. To fulfill requirements of the latest ErP regulation for lighting fixtures, this LED power supply can only be used behind a switch without permanently connected to the mains.
- 10. The ambient temperature derating of 3.5°C/1000m with fanless models and of 5°C/1000m with fan models for operating altitude higher than 2000m(6500ft).
- Product Liability Disclaimer: For detailed information, please refer to https://www.meanwell.com/serviceDisclaimer.aspx





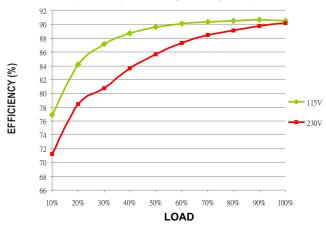


■ Power Factor Characteristic



■ EFFICIENCY vs LOAD (48V Model)

PLC-100 series possess superior working efficiency that up to 88.5% can be reached in field applications.

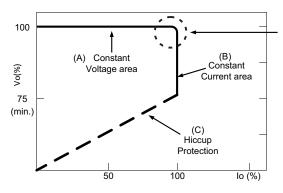


■ DRIVING METHODS OF LED MODULE

There are two major kinds of LED drive method "direct drive" and "with LED driver".

A typical LED power supply may either work in "constant voltage mode (CV) or constant current mode (CC)" to drive the LEDs.

Mean Well's LED power supply with CV+ CC characteristic can be operated at both CV mode [with LED driver, at area (A)] and CC mode [direct drive, at area (B)].



Typical LED power supply I-V curve

In the constant current region, the highest voltage at the output of the driver depends on the configuration of the end systems.

Should there be any compatibility issues, please contact MEAN WELL.