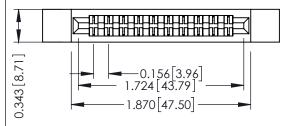
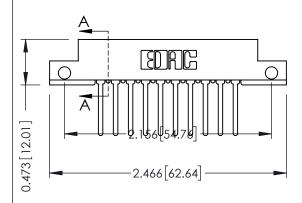
Mounting Option Contact Detail

.128 (3.25) Dia. Side Mounting Holes Wire Wrap .046x.013(1.17x0.33) - Tail LG=.520(13.21) .156 [3.96] Contact Spacing x .200 [5.08] Row Spacing

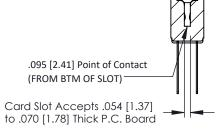




See Accompanying Pages for:

- **Contact Bend Details**
- **Mounting Options**

SECTION A-A



307 / 357 Card Edge Connector Part Number: 307-020-442-212		ACAD REFERENCE NO. 307 ENG MASTER			
		J.LEE	DATE: AU	G. 11/09	
Pari Number. 307-020-442-212	CHECKE):	DATE:		
EDAC INC THESE DRAWINGS AND SPECIFICATIONS	SCALE:	NTS	SHEET	1 OF 3	
SHALL NOT BE REPRODUCED,OR COPIED	DRAWING	NUMBER		ISSUE	
MANUFACTURE OR SALE OF APPARATUS WITHOUT WRITTEN PERMISSION.	3	07 Assembly		1	
	THESE DRAWINGS AND SPECIFICATIONS ARE THE PROPERTY OF EDAC INC.,AND SHALL NOT BE REPRODUCED,OR COPIED OR USED AS THE BASIS FOR THE MANUFACTURE OR SALE OF APPARATUS	DRAWN: C HECKET THESE DRAWINGS AND SPECIFICATIONS ARE THE PROPERTY OF EDAC INC., AND SHALL NOT BE REPRODUCED, OR COPIED OR USED AS THE BASIS FOR THE MANUFACTURE OR SALE OF APPARATUS 3	DRAWN: J.LEE CHECKED: THESE DRAWINGS AND SPECIFICATIONS ARE THE PROPERTY OF EDAC INC., AND SHALL NOT BE REPRODUCED, OR COPIED OR USED AS THE BASIS FOR THE MANUFACTURE OR SALE OF APPARATUS 307 Assembly.	DRAWN: J.LEE DATE: AU CHECKED: DATE: AU CHECKED: DATE: AU CHECKED: DATE: CHECKED: DATE: ARE THE PROPERTY OF EDAC INC., AND SHALL NOT BE REPRODUCED, OR COPIED ON USED AS THE BASIS FOR THE MANUFACTURE OR SALE OF APPARATUS 307 Assembly 307 Assembly	



