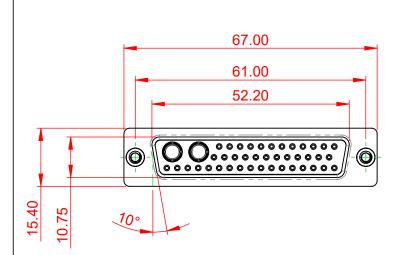


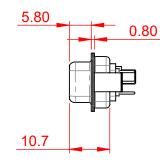
THIS IS A C.A.D. GENERATED DRAWING DO NOT MAKE MANUAL REVISIONS TO MASTER.



ISSUE NUMBER ORIGINAL

(1)





NOTES:

MATERIAL:

HOUSING: THERMOPLASTIC POLYESTER, UL94V-0 SHELL: STEEL, Sn or Ni PLATED CONTACT: COPPER ALLOY SEE ORDERING GUIDE FOR PLATING

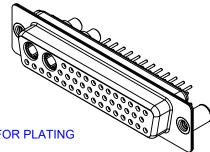
OPERATING TEMPERATURE: -55°C ~ 125°C

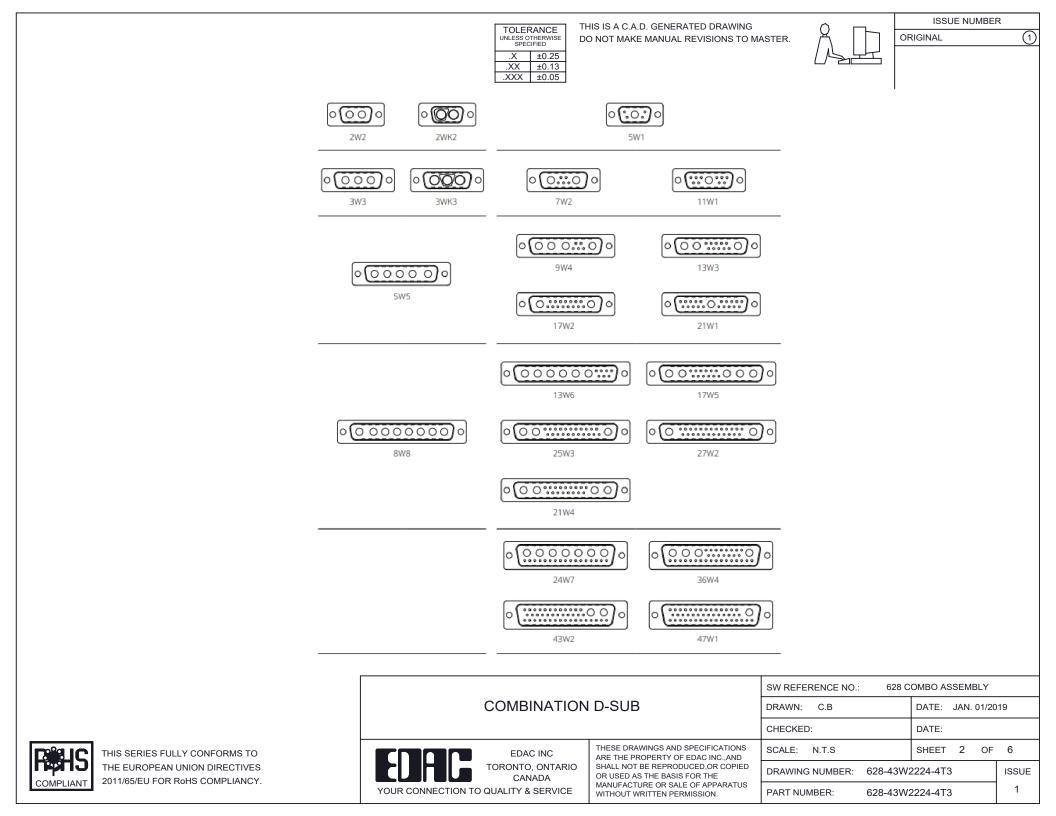
SIGNAL CONTACT CURRENT RATING: 5A PER CONTACT SIGNAL CONTACT RESISTANCE: 10mQ MAX. INSULATOR RESISTANCE: 5000MΩ min. DIELECTRIC WITHSTANDING VOLTAGE: 1000V AC rms

	COMBINATION D-SUB		SW REFERENCE NO.: 628 COMBO ASSEMBLY			
			DRAWN: C.B	DATE: JAN. 01/2019		
			CHECKED:	DATE:		
	EDAC INC	THESE DRAWINGS AND SPECIFICATIONS ARE THE PROPERTY OF EDAC INCAND	SCALE: (IN C.A.D. 1:1)	SHEET 1 OF	4	
	YOUR CONNECTION TO QUALITY & SERVICE	SHALL NOT BE REPRODUCED, OR COPIED OR USED AS THE BASIS FOR THE MANUFACTURE OR SALE OF APPARATUS WITHOUT WRITTEN PERMISSION.	DRAWING NUMBER: 628-43W	2224-4T3	ISSUE	
			PART NUMBER: 628-43W	2224-4T3	1	

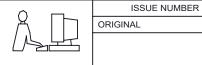


THIS SERIES FULLY CONFORMS TO THE EUROPEAN UNION DIRECTIVES 2011/65/EU FOR RoHS COMPLIANCY.





THIS IS A C.A.D. GENERATED DRAWING TOLERANCE UNLESS OTHERWISE SPECIFIED DO NOT MAKE MANUAL REVISIONS TO MASTER. .X ±0.25 .XX ±0.13 .XXX ±0.05





3W3 / 3WK3

3.30

5W1 Male/Female

7W2 Male/Female





(1)

1

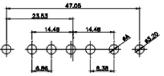
21W4 Male/Female



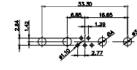
					, 100
		11W1 Male/Female	27W2 Male/Femal	le	
47.06 	W8 Female	33.30 18.65 9.70 8.31 19.65 9.70 8.31 19.90 9.70 9.			, esa
222† †224†	↓ 6.36 ↓ ↓ -7.64 ↓	17W2 Male/Female	21W1 Male/Femal	le	
CURRENT RATING / (10A / 2.2 20A / 3.3 30A / 3.7 40A / 4.2	ØA	47.05 23.63 13.85 13.85 47.05 23.63 23.63 2.70		47.05 2 4 4 4 4 4 4 4 4 4 4 4 4 4	æ,
				COMBO ASSEMBLY	
	COMBINAT	ION D-SUB	DRAWN: C.B	DATE: JAN. 01/2	019
		THESE DRAWINGS AND SPECIFICATIONS	CHECKED:	DATE:	
HIS SERIES FULLY CONFORMS TO HE EUROPEAN UNION DIRECTIVES	EDAC INC TORONTO, ONTAI	ARE THE PROPERTY OF EDAC INC., AND	SCALE: N.T.S		4
011/65/EU FOR RoHS COMPLIANCY.	CANADA	OR USED AS THE BASIS FOR THE MANUFACTURE OR SALE OF APPARATUS	DRAWING NUMBER: 628-43W	/2224-4T3	ISSUE

5W5 Male

5W5 Female



8W8 Male



THI THE EUROPEAN UNION DIRECTIVES 2011/65/EU FOR RoHS COMPLIANCY. COMPLIANT

		SW REFERENCE NO.:	628 C	OMBO ASS	EN
COMBINATIO	N D-SUB	DRAWN: C.B		DATE: J	AN
		CHECKED:		DATE:	
EDAC INC	THESE DRAWINGS AND SPECIFICATIONS ARE THE PROPERTY OF EDAC INC., AND	SCALE: N.T.S		SHEET	3
TORONTO, ONTARI CANADA	OR USED AS THE BASIS FOR THE	DRAWING NUMBER: 628-43W2224-		224-4T3	
YOUR CONNECTION TO QUALITY & SERVICE	MANUFACTURE OR SALE OF APPARATUS WITHOUT WRITTEN PERMISSION.	PART NUMBER:	224-4T3		

 TOLERANCE UNLESS OTHERWISE
 THIS IS A C.A.D. GENERATED DRAWING DO NOT MAKE MANUAL REVISIONS TO MASTER.

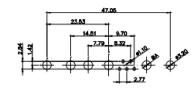
 .X
 ±0.25

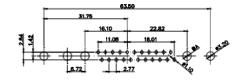






25W3 Male

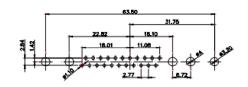








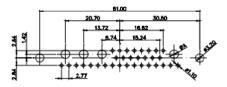
36W4 Female



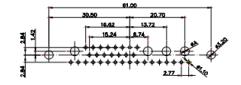
13W3 Male



36W4 Male



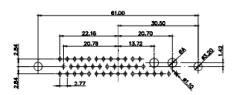




13W6 Male



43W2 Male

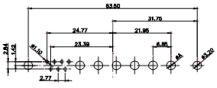




.XX ±0.13 .XXX ±0.05

9W4 Female

13W3 Female



43W2 Female

47W1 Female



17W5 Male

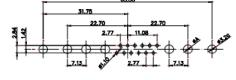
COMPLIANT

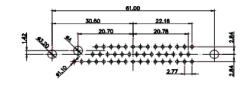




2.77







	COMBINATION D-SUB		SW REFERENCE NO.: 628 COMBO ASSEMBLY		
			DRAWN: C.B	DATE: JAN. 01/20)19
			CHECKED:	DATE:	
THIS SERIES FULLY CONFORMS TO	EDAC INC	THESE DRAWINGS AND SPECIFICATIONS ARE THE PROPERTY OF EDAC INC., AND SHALL NOT BE REPRODUCED, OR COPIED OR USED AS THE BASIS FOR THE MANUFACTURE OR SALE OF APPARATUS WITHOUT WRITTEN PERMISSION.	SCALE: N.T.S	SHEET 4 OF	4
THE EUROPEAN UNION DIRECTIVES 2011/65/EU FOR RoHS COMPLIANCY.	YOUR CONNECTION TO QUALITY & SERVICE		DRAWING NUMBER: 628-43W2224-4T3		ISSUE
			PART NUMBER: 628-43W	2224-4T3	1