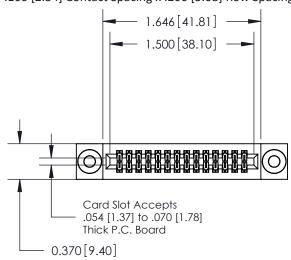
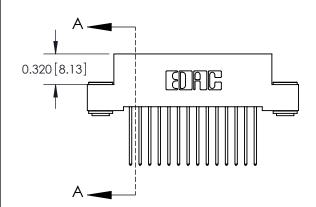
Mounting Option

03-.116 (2.95) I.D. Floating Eyelets

Contact Detail

540-Wire Wrap .025 Sq.(0.64 Sq.) - Tail LG=.570(14.48) .100 [2.54] Contact Spacing x .200 [5.08] Row Spacing



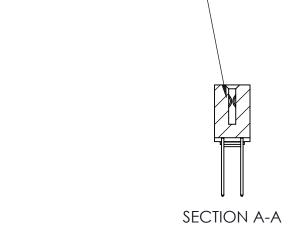


See Accompanying Pages for:

- **Contact Bend Details**
- **Mounting Options**



.240 [6.10] Point of Contact-



842/892 Series High Temp Card Edge Connector Part Number: 892-028-540-203

YOUR CONNECTION TO QUALITY & SERVICE

| ACAD REFERENCE NO | 842 ENG MASTER | | | |
|-------------------|------------------|--|--|--|
| DRAWN: J.LEE | DATE: OCT. 06/09 | | | |
| CHECKED: | DATE: | | | |
| SCALE: NTS | SHEET 1 OF 3 | | | |
| DRAWING NUMBER | ISSUE | | | |

842 Assembly

THIS IS A C.A.D. GENERATED DRAWING DO NOT MAKE MANUAL REVISIONS TO MASTER

ORIGINAL (1)



| 842/892 Series High Temp Card Edge Connector Contact Bend Detail | | ACAD REFERENCE NO. 842 ENG MASTER | | | |
|---|---|-----------------------------------|--------|------------------|--------|
| | | DRAWN: | J.LEE | DATE: OCT. 06/09 | |
| | | CHECKED: | | DATE: | |
| EDAC INC | THESE DRAWINGS AND SPECIFICATIONS ARE THE PROPERTY OF EDAC INCAND | SCALE: | NTS | SHEET : | 2 OF 3 |
| TORONTO, ONTARIO | SHALL NOT BE REPRODUCED, OR COPIED OR USED AS THE BASIS FOR THE | DRAWING | NUMBER | | ISSUE |
| YOUR CONNECTION TO QUALITY & SERVICE | MANUFACTURE OR SALE OF APPARATUS WITHOUT WRITTEN PERMISSION. | 842 Assembly | | | 1 |

THIS IS A C.A.D. GENERATED DRAWING
DO NOT MAKE MANUAL REVISIONS TO MASTER



ISSUE NUMBER

ORIGINAL

1



| 842/892 Series High Temp Card Edge Co Mounting Options | DRAWN: J.LEE DATE: OCT. 06/09 CHECKED: DATE: |
|--|---|
| EDAC INC THESE DRAWINGS AND S ARE THE PROPERTY OF | |
| | DUCED,OR COPIED DRAWING NUMBER ISSUE |
| YOUR CONNECTION TO QUALITY & SERVICE WITHOUT WRITTEN PERMI | |