

DATASHEET

Multi-Channel Superluminescent Diode Source

Integrated Spectral Bench (ISB2)

Multi-SLED Light Source, 3 SLEDs: 1300nm, 1340nm, 1390nm, SM Fiber, High Degree of Polarization, Spectral Coverage: 1265nm-1420nm, FWHM: 155nm, CW: 1343nm, Light Output Power >20mW

Luxmux Part Number: ASM000613







A. PRODUCT DESCRIPTION

The Luxmux broadband multi-superluminescent diode source (Multi-SLED) ASM000613 combines three output beams as a single spectrum product. The system provides individual control of light sources through a digitally controlled interface. Individual SLED performance dashboards are provided for optimum set up calibration as required. The light source is integrated with a high-performance SLED driver and temperature control electronics in a rugged compact package. Power meters can be added for additional monitoring capability.

Luxmux's Spectral Stitching technique of integrating multiple wavelengths into a single broad spectrum is designed for optimum coupling efficiency into a single mode fiber. This brings exceptional flexibility and usability to the sensing marketplace. The Multi-SLED can be spectrally tailored to suit specific application needs and offer excellent back reflection immunity. This provides extremely high stability, making these sources ideal for the applications included below:

B. KEY FEATURES

- Three superluminescent diodes (SLEDs)
- All SLEDs can be run from 0 100% of maximum rating
- Fiber-coupled output power: >19mW
- Bandwidth FWHM > 155nm, @10dB > 205nm
- Luxmux's patented technology for spectral stitching provides optimum power and bandwidth
- Multiple communication interfaces: USB, RS-232, Ethernet
- Each SLED comes with a built-in independent monitor photodiode and one

C. APPLICATIONS

- Optical Component Testing
- Telecom Test Equipment
- Medical Optical Coherence Tomography
- Industrial Optical Coherence Tomography
- Metrology

0 -5 Power [dBm/nm] -10 -15 -20 -25 1315 1240 1265 1290 1340 1365 1415 1440 1465 1390 1215 Wavelength [nm]

common thermoelectric cooler (TEC) for all SLEDs

- Internally optimized for maximum coupling efficiency with PM1300-XP Fiber
- Monolithic integration of a Broadband Dual Stage PMF Isolator (35dB)
- Light output: FC/APC Connector (Optional FC/PC or SMA)
- User friendly GUI and custom API available for test automation
- Biomedical Imaging Systems
- Optical Sensing
- White Light Interferometry & Chromatic Dispersion
- Research and Development



#LTC-ISB2-1300_1340_1390-SM-HP-1265_1420-155-1343-20_DS_2021_08_05 This document is the property of Luxmux, and contains proprietary information. Luxmux reserves the right to make product design or specification changes without notice.

> Luxmux Technology Corporation, 1030-2424 4th Street SW, Calgary, Canada, T2S 2T4 sales@luxmux.com, +1 (587) 392-6192, <u>www.luxmux.com</u>





D. ABSOLUTE MAXIMUM RATINGS (see note 1)

Parameter	Symbol	Condition	Minimum	Maximum	Unit				
D	RIVER POW	/ER SUPPLY SPECIFICA	TIONS						
Input Power Supply Voltage	Vs	CW	10	14	V				
Input Power Supply Current	ls	CW	5	-	А				
TEMPERATURE SPECIFICATIONS									
Case Temperature (see note 2)	T _{Case}		0	60	°C				
Storage Temperature (see note 4)	T _{stg}	No condensation, Unbiased	-40	85	°C				
Storage Humidity (see note 4)	RH _{stg}		5	85	%RH				
Ambient Operating Temperature (See note 3)	Тор		0	50	°C				

Notes:

1. Please note that exceeding the Absolute Maximum Ratings above may cause device failure. Luxmux does not bear responsibility for laser power damage that is attributed to electrostatic discharge, excessive current levels, and current spikes (transients).

Any attempts to increase the laser drive current above the pre-set limits or recommended specification limits, can damage the device, and nullify the warranty period. It should be emphasized that the current limit set points cannot be exceeded.

2. T_{Case} and T_{TEC} are monitored by internal thermistor with external readout.

3. For optimum performance of the Integrated Spectral Bench (ISB2), the ISB2 must be operated within the specified temperature ranges. The Multi-SLED® has an internal thermoelectric cooler (TEC) to remove heat from the light source and dissipate it through the ISB2 case. It is required to provide free air circulation around the ISB2 device. It is always recommended to cool down the unit with a fan, and/or to mount the ISB2 on an appropriate heatsink, capable of dissipating up to 15W. The thermal resistance between ISB2 metal case and heatsink can be minimized by applying thermal grease, thermal glue or thermal pad between the contact surfaces. When the Multi-SLED® is used without a heatsink, maximum ambient operating temperature is 35°C. The specification lists the operating temperature for the electrical/optical characteristics, which is the temperature of the ISB2 during the time that the specifications were measured. Variation in temperature beyond what is specified can have a significant effect on the optical characteristics, like changes in wavelength or drop in output power.

4. Storage temperature and relative humidity should be chosen so the dew point of the humid air around the package is below the storage temperature of the package, to avoid condensation inside the ISB2 enclosure.

#LTC-ISB2-1300_1340_1390-SM-HP-1265_1420-155-1343-20_DS_2021_08_05



E. OPTICAL AND ELECTRICAL SPECIFICATIONS (see note 5)

Parameter	Symbol	Condition	Minimum	Typical	Maximum	Unit
	DRIV	ER POWER SUPPLY	SPECIFICATIO	NS	÷	
Input Power Supply Voltage	Vs	CW	10	12	14	V
Input Power Supply Current	ls	CW	5	-	-	А
Input Power Supply Voltage Ripple and Noise	γ	CW	-	-	200	mVpp
		OPTICAL SPECIF	ICATIONS			
Center Wavelength (see note 6) SLED 1 – 1390nm SLED 2 – 1340nm SLED 3 – 1300nm SLED 1+2+3 – 1343nm	CWL	CW T _{OP} = 25°C T _{TEC} = 21°C I _{OP}	1380 1330 1290 1333	1390 1340 1300 1343	1400 1350 1310 1353	nm
SM Fiber Coupled Power (see note 7) SLED 1 – 1390nm SLED 2 – 1340nm SLED 3 – 1300nm SLED 1+2+3 – 1343nm	Р	CW T _{OP} = 25°C T _{TEC} = 21°C I _{OP}	5 7 8 20	-	-	mW
Bandwidth FWHM (see note 8) SLED 1 – 1390nm SLED 2 – 1340nm SLED 3 – 1300nm SLED 1+2+3 – 1343nm	Вғwнм	CW T _{OP} = 25°C T _{TEC} = 21°C I _{OP}	-	50 35 50 155	-	nm
Bandwidth @ -10dB SLED 1 – 1390nm SLED 2 – 1340nm SLED 3 – 1300nm SLED 1+2+3 – 1343nm	B@10dB	CW Top = 25°C T _{TEC} = 21°C Iop	-	90 60 90 205	-	nm
Spectrum Ripple (see note 9)	R	CW T _{OP} = 25°C T _{TEC} = 21°C IOP	< 0.15	< 0.30	< 0.45	dB
Spectral Coverage	SC	CW T _{OP} = 25°C T _{TEC} = 21°C I _{OP}	-	1265 – 1420	-	nm
Polarization Extinction Ratio (see note 10) SLED 1 – 1390nm SLED 2 – 1340nm SLED 3 – 1300nm	PER	CW T _{OP} = 25°C T _{TEC} = 21°C I _{OP}	17.8 18.0 17.8	-	-	dB

#LTC-ISB2-1300_1340_1390-SM-HP-1265_1420-155-1343-20_DS_2021_08_05



Parameter	Symbol	Condition	Minimum	Typical	Maximum	Unit			
RIN	RIN	CW T _{OP} = 25°C T _{TEC} = 21°C I _{OP}	-	< -130	-	dB/Hz			
Power Stability (After 1h warm up)	P _{STAB}	T _{OP} = 25°C <u>+</u> 2.5	-	< 0.1	-	dB			
Warmup Time	W	CW T _{OP} = 25°C T _{TEC} = 21°C I _{OP}	15	30	60	Min.			
	-	CONSTANT CURR	ENT MODE	-					
$ \begin{array}{c c c c c c c c c c c c c c c c c c c $									
Current Setting Resolution	R _{IOP_SET}		-	-	0.1	mA			
SLED Current Reading Resolution	R _{IOP_READ}		-	0.1	-	mA			
		MODULATION	MODE						
Waveform			-	Square	-				
Modulation Frequency Range	f _{mod}		0.016	-	1000	Hz			
Duty Cycle	D		10	50	90	%			
	•	INTERNAL MONIT	OR DIODE	•					
Monitor Diode Current Reading	I _{mon}		-	-	500	uA			
Monitor Diode Current Reading Resolution	RESImon		-	7.6	-	nA			
	-	LIGHT OUTPUT CO	ONNECTOR	-					
Type of Fiber Connector			-	FC/PC, FC/APC, SMA	-				
		SLED TEC SPECIF	ICATIONS						
SLED TEC Temperature Setpoint	T _{sled_set}		0	-	40	°C			
SLED TEC Temperature Setpoint Resolution	R _{TSLED_SET}		-	0.1	-	°C			
SLED TEC Temperature Reading	T _{SLED_READ}		-40	-	100	°C			
SLED TEC Temperature Reading Resolution	R _{tsled_} read		-	0.1	-	°C			
	Т	EMPERATURE SPE	CIFICATIONS						
Heatsink Temperature Reading Range	T _{HS}		-40	-	100	°C			

#LTC-ISB2-1300_1340_1390-SM-HP-1265_1420-155-1343-20_DS_2021_08_05



Parameter	Symbol	Condition	Minimum	Typical	Maximum	Unit
Heatsink Temperature Reading Resolution	R _{THS}		-	0.1	-	°C
	•	POWER M	ETER	-	-	
Spectral Response Range	λ_{PM}		900	-	1870	nm
Photosensitive Area	A _{PM}		-	Ф1	-	mm
Power Meter Current Reading	P _{PM}		50	-	-	uA
Peak Sensitivity Wavelength	λр		-	1750	-	nm
Photo Sensitivity	S	λ= λρ	0.9	1.1	-	A/W
Typical Dark Current	ID		-	1	10	nA
Detectivity	D*	λ= λρ	2 x 10 ¹²	5.5 x 10 ¹²	-	cm*Hz ^{1/2} /W
Noise Equivalent Power	NEP	λ= λρ	-	1.5 x 10 ⁻	4 x 10 ⁻¹⁴	W/Hz ^{1/2}
	POW	/ER METER TEC S	SPECIFICATION	IS	•	•
Power Meter TEC Temperature Setpoint	T _{PM_SET}		-20	-	40	°C
Power Meter TEC Temperature Setpoint Resolution	R _{TPM_SET}		-	0.1	-	°C
Power Meter TEC Temperature Reading	T _{PM_READ}		-40	-	85	°C
Power Meter TEC Temperature Reading Resolution	R _{TPM} _ read		-	0.1	-	°C

Notes:

5. There may be differences in typical values of output power, power stability, wavelength and bandwidth, due to coupling efficiency. These values are references and there is no guarantee that each particular ISB2 module will have EXACTLY the typical values shown on the previous chart.

- 6. Center Wavelength is defined as the center point of the 3dB bandwidth of each induvial SLED.
- 7. The ISB2 Integrated Spectral Bench uses a Dual Stage Isolator for back reflection protection. Isolators are used to protect a source from back reflections or signals that may occur after the isolator. Back reflections can damage a laser source or cause it to amplitude modulate, or frequency shift. In high-power applications, back reflections can cause instabilities and power spikes. Luxmux does not bear responsibility for laser power damage that is attributed to hot spots in the beam.
- 8. BeST-SLED[®] FWHM is defined as the bandwidth from the lowest spectral dip, when all the SLEDs are on.
- 9. *Resolution of 0.1nm. Figure of merit does not include dips between SLEDs.*
- 10. Polarization Extinction Ratio is defined as the ratio of optical powers of perpendicular polarizations, expressed in decibels (dB).

#LTC-ISB2-1300_1340_1390-SM-HP-1265_1420-155-1343-20_DS_2021_08_05



F. PLOTS - Test performed at T_{OP} =25°C and T_{TEC} =21°C

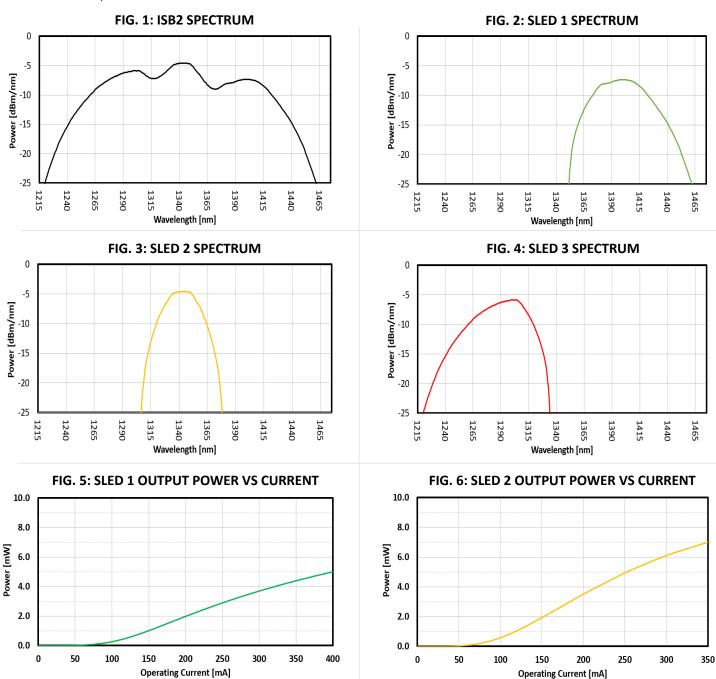


FIG. 7: SLED 3 OUTPUT POWER VS CURRENT 10.0 8.0 Power [mW] 6.0 4.0 2.0 0.0 0 50 100 150 200 250 300 350 400 450 500 **Operating Current [mA]**



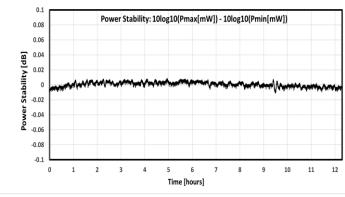
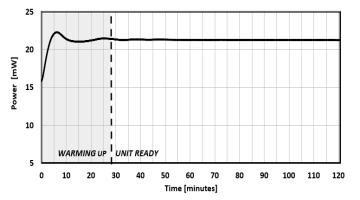


FIG. 9: WARM-UP TIME



G. CONNECTORS




Item	Description
А	FC/APC Connector (Optional: FC/PC, SMA)
В	Power Barrel Connector Jack 2.00mm ID, 5.50mm OD, 9.5 mm Length. Center Positive $\bigcirc - \bigcirc $
С	USB 2.0 Type B
D	RJ45 for MODBUS TCP/IP Communication
E	D-SUB 9 Positions for RS-232 Communication
F	Switches to change between PC Mode - Manual Mode and to turn SLED on when operating in Manual Mode

#LTC-ISB2-1300_1340_1390-SM-HP-1265_1420-155-1343-20_DS_2021_08_05

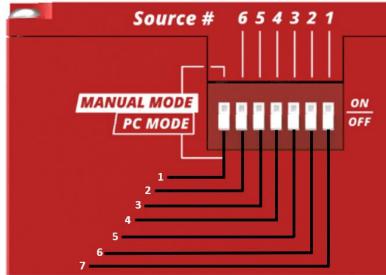


H. D-SUB CONNECTOR PIN OUT



Pin #	Function RS-232
1	Not used
2	Тх
3	Rx
4	Not used
5	GND
6	Not used
7	Not used
8	Not used
9	Not used

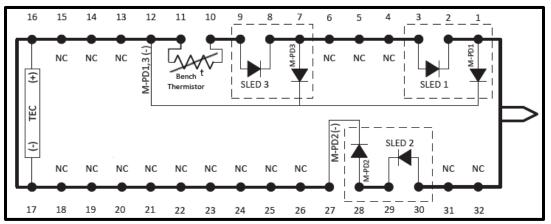
I. MANUAL CONTROL



Pin #	UP	DOWN
1	Light Source in Manual Mode	Light Source in PC Mode
2	N/A	N/A
3	N/A	N/A
4	N/A	N/A
5	SLED 3 ON	SLED 3 OFF
6	SLED 2 ON	SLED 2 OFF
7	SLED 1 ON	SLED 1 OFF

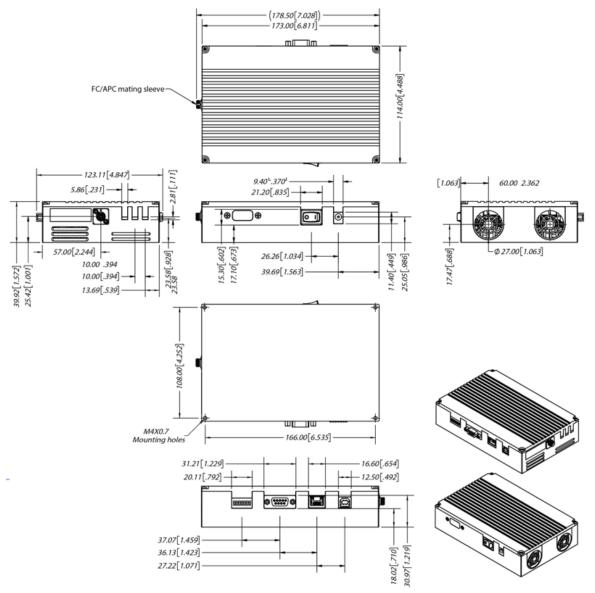


J. OSE2 32-PIN BUTTERFLY PACKAGE PIN OUT



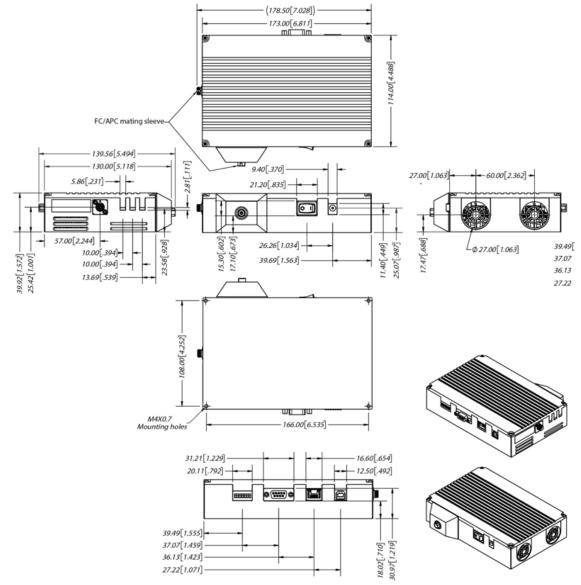
Ext	ernal Pin Assignm	ent	– BeST-SLED: 3	B SLE	Ds		
1	M-PD1 (+)	9	SLED 3(+)	17	TEC (-)	25	NC
2	SLED 1 (-)	10	Thermistor	18	NC	26	NC
3	SLED 1 (+)	11	Thermistor	19	NC	27	M-PD2 (-)
4	NC	12	M-PD1,3 (-)	20	NC	28	M-PD2 (+)
5	NC	13	NC	21	NC	29	SLED 2 (-)
6	NC	14	NC	22	NC	30	SLED 2 (+)
7	M-PD3 (+)	15	NC	23	NC	31	NC
8	SLED 3 (-)	16	TEC (+)	24	NC	32	NC

K. MECHANICAL DIAGRAM – STANDARD ISB2





L. MECHANICAL DIAGRAM – STANDARD ISB2 WITH POWER METER





M. SAFETY

All statements regarding safety of operation and technical data will only apply when the unit is operated correctly.

The driver must not be operated in environments susceptible to explosion hazards. Do not obstruct the air ventilation slots. If any parts of the driver, or electronics are broken or exposed, contact Luxmux technical support and do not attempt to operate the unit.

The BeST-SLED[®] Integrated Spectral Bench (ISB2) is a Class 1M laser product. It is safe for all conditions of use except when passed through magnifying optics such as microscopes and telescopes. It produces a beam that is divergent. If light is re-focused use protective eye wear.

N. APPLICATION PROTOCOL INTERFACE (API)

Luxmux's driver utilizes the MODBUS Protocol for communications. Users can find numerous detailed specifications for the protocol on the internet. MODBUS is used widely in industrial applications. The driver is designed to use this protocol over all of its communication interfaces, MODBUS – RTU is a master/slave protocol and is employed by the USB or RS232 port, and MODBUS - TCP/IP is a client/server protocol and is employed by the Ethernet Interface.

The MODBUS specification has outlined how a user can adapt the overall packet structure to suit each interface requirement. The primary section of a MODBUS packet is known as the Protocol Data Unit (PDU) and it is independent of the underlying communication interface. The PDU includes additional byte fields for the MODBUS transaction per the Application Data Unit (ADU).

A high-level overview of MODBUS Protocol can be found on the BeST-SLED[®] Integrated Spectral Bench User Manual. If users want to develop their own API, the ISB2 Register Map is available upon request. Please contact technical support: techsupport@luxmux.com.



O. ORDERING CODE

ORDERIN	IG CODE:	LTC	1582	SLEDs	FT	DOP	sc	FWHM	cw	LOP]
LTC	Luxmux Technology Corporation										Product Code
ISB2	Best-SLED® Optical Spectral Engine G2										Available Options
SLEDs	SLED center wavelength, choose from one of the models in the table 1300nm, 1340nm, 1390nm, 1430nm, 1480nm, 1550nm, 1615nm, 1680nm [choose up to 6]										
FT	Fiber Type, choose 1: PM: Polarization Maintaining SM: Single Mode FS: Free Space										
DOP	Degree of Polarization LP: Low Degree of Polarization HP: High Degree of Polarization										
SC	Spectral Coverage [nm]										
FWHM	Full Width Half Maximum [nm] [FWHM defined as the bandwidth from the lowest spectral dip]										
cw	Center Wavelength [nm]										
LOP	Light Output Power [mW]										

Part Number	Ordering Code: LTC-ISB2-{SLEDS}-{FT}-{DOP}-{SC}-{FWHM}-{CW}-{LOP}	SLEDs [nm]	FT	SC [nm]	FWHM [nm]	CW [nm]	LOP [mW]
ASM000501	LTC-ISB2-1615_1680-PM-HP-1575_1725-150-1650-12	1615, 1680	PM	1575 - 1725	150	1650	12
ASM000502	LTC-ISB2-1480_1550_1615-PM-HP-1435_1640-205-1538-18	1480, 1550, 1615	PM	1435 - 1640	205	1538	18
ASM000503	LTC-ISB2-1340_1390_1430-PM-HP-1310_1465-155-1388-20	1340, 1390, 1430	PM	1310 - 1465	155	1388	20
ASM000504	LTC-ISB2-1300_1340_1390_1430-PM-HP-1265_1465-200-1365-25	1300, 1340, 1390, 1430	PM	1265 - 1465	200	1365	25
ASM000505	LTC-ISB2-1480_1550_1615_1680-PM-HP-1435_1725-290-1580-25	1480, 1550, 1615, 1680	PM	1435 - 1725	290	1580	25
ASM000506	LTC-ISB2-1300_1340_1390_1430_1480-PM-HP1265_1500-235-1383-35	1300, 1340, 1390, 1430, 1480	PM	1265 - 1500	235	1383	35
ASM000507	LTC-ISB2-1340_1390_1430_1480_1550-PM-HP-1305_1605-300-1455-35	1340, 1390, 1430, 1480, 1550	PM	1305 - 1605	300	1455	35
ASM000508	LTC-ISB2-1300_1390_1480_1550_1615_1680-PM-HP-1265_1725-460-1495-40	1300, 1390, 1480, 1550, 1615, 1680	PM	1265 - 1725	460	1495	40
ASM000509	LTC-ISB2-1480_1550-PM-HP-1435_1605-170-1520-12	1480, 1550	PM	1435 - 1605	170	1520	12
ASM000510	LTC-ISB2-1340_1390_1430_1480_1550_1615-PM-HP-1310_1640-330-1475-38	1340, 1390, 1430, 1480, 1550, 1615	PM	1310 - 1640	330	1475	38
ASM000511	LTC-ISB2-1300_1340_1390_1430_1480_1550-PM-HP-1265_1605-340-1435-40	1300, 1340, 1390, 1430, 1480, 1550	PM	1265 - 1605	340	1435	40
ASM000512	LTC-ISB2-1430_1480_1550-PM-HP-1410_1605-195-1508-19	1430, 1480, 1550	PM	1410 - 1605	195	1508	19
ASM000513	LTC-ISB2-1300_1340_1390-PM-HP-1265_1420-155-1343-20	1300, 1340, 1390	PM	1265 - 1420	155	1343	20
ASM000514	LTC-ISB2-1390_1430_1480-PM-HP-1355_1500-145-1428-19	1390, 1430, 1480	PM	1355 - 1500	145	1428	19
ASM000515	LTC-ISB2-1550_1615_1680-PM-HP-1515_1725-210-1620-18	1550, 1615, 1680	PM	1515 - 1725	210	1620	18
ASM000516	LTC-ISB2-1300_1340-PM-HP-1265_1365-100-1315-12	1300, 1340	PM	1265 - 1365	100	1315	12
ASM000517	LTC-ISB2-1390_1480_1550-PM-HP-1340_1610-270-1475-20	1390, 1480, 1550	PM	1340 - 1610	270	1475	20
ASM000518	LTC-ISB2-1300_1390_1480-PM-HP-1265_1500-235-1383-20	1300, 1390, 1480	PM	1265 - 1500	235	1383	20
ASM000519	LTC-ISB2-1390_1480_1550_1615_1680-PM-HP-1340_1725-385-1533-32	1390, 1480, 1550, 1615, 1680	PM	1340 - 1725	385	1533	32
ASM000520	LTC-ISB2-1550_1615-PM-HP-1530_1630-100-1580-10	1550, 1615	PM	1530 - 1630	100	1580	10

#LTC-ISB2-1300_1340_1390-SM-HP-1265_1420-155-1343-20_DS_2021_08_05



Part Number	Ordering Code: LTC-ISB2-(SLEDS)-(FT)-(DOP)-(SC)-(FWHM)-(CW)-(LOP)	SLEDs [nm]	FT	SC [nm]	FWHM [nm]	CW [nm]	LOP [mW]
ASM000601	LTC-ISB2-1615_1680-SM-HP-1575_1725-150-1650-12	1615, 1680	SM	1575 - 1725	150	1650	12
ASM000602	LTC-ISB2 -1480_1550_1615-SM-HP-1435_1640-205-1538-18	1480, 1550, 1615	SM	1435 - 1640	205	1538	18
ASM000603	LTC-ISB2-1340_1390_1430-SM-HP-1310_1465-155-1388-20	1340, 1390, 1430	SM	1310 - 1465	155	1388	20
ASM000604	LTC-ISB2-1300_1340_1390_1430-SM-HP-1265_1465-200-1365-25	1300, 1340, 1390, 1430	SM	1265 - 1465	200	1365	25
ASM000605	LTC-ISB2-1480_1550_1615_1680-SM-HP-1435_1725-290-1580-25	1480, 1550, 1615, 1680	SM	1435 - 1725	290	1580	25
ASM000606	LTC-ISB2-1300_1340_1390_1430_1480-SM-HP-1265_1500-235-1383-35	1300, 1340, 1390, 1430, 1480	SM	1265 - 1500	235	1383	35
ASM000607	LTC-ISB2-1340_1390_1430_1480_1550-SM-HP-1305_1605-300-1455-35	1340, 1390, 1430, 1480, 1550	SM	1305 - 1605	300	1455	35
ASM000608	LTC-ISB2-1300_1390_1480_1550_1615_1680-SM-HP-1265_1725-460-1495-40	1300, 1390, 1480, 1550, 1615, 1680	SM	1265 - 1725	460	1495	40
ASM000609	LTC-ISB2-1480_1550-SM-HP-1435_1605-170-1520-12	1480, 1550	SM	1435 - 1605	170	1520	12
ASM000610	LTC-ISB2-1340_1390_1430_1480_1550_1615-SM-HP-1310_1640-330-1475-38	1340, 1390, 1430, 1480, 1550, 1615	SM	1310 - 1640	330	1475	38
ASM000611	LTC-ISB2-1300_1340_1390_1430_1480_1550-SM-HP-1265_1605-340-1435-40	1300, 1340, 1390, 1430, 1480, 1550	SM	1265 - 1605	340	1435	40
ASM000612	LTC-ISB2-1430_1480_1550-SM-HP-1410_1605-195-1508-19	1430, 1480, 1550	SM	1410 - 1605	195	1508	19
ASM000613	LTC-ISB2-1300_1340_1390-SM-HP-1265_1420-155-1343-20	1300, 1340, 1390	SM	1265 - 1420	155	1343	20
ASM000614	LTC-ISB2-1390_1430_1480-SM-HP-1355_1500-145-1428-19	1390, 1430, 1480	SM	1355 - 1500	145	1428	19
ASM000615	LTC-ISB2-1550_1615_1680-SM-HP-1515_1725-210-1620-18	1550, 1615, 1680	SM	1515 - 1725	210	1620	18
ASM000616	LTC-ISB2-1300_1340-SM-HP-1265_1365-100-1315-12	1300, 1340	SM	1265 - 1365	100	1315	12
ASM000617	LTC-ISB2-1390_1480_1550-SM-HP-1340_1610-270-1475-20	1390, 1480, 1550	SM	1340 - 1610	270	1475	20
ASM000618	LTC-ISB2-1300_1390_1480-SM-HP-1265_1500-235-1383-20	1300, 1390, 1480	SM	1265 - 1500	235	1383	20
ASM000619	LTC-ISB2-1390_1480_1550_1615_1680-SM-HP-1340_1725-385-1533-32	1390, 1480, 1550, 1615, 1680	SM	1340 - 1725	385	1533	32
ASM000620	LTC-ISB2-1550_1615-SM-HP-1530_1630-100-1580-10	1550, 1615	SM	1530 - 1630	100	1580	10
							LOP
Part Number	Ordering Code: LTC-ISB2-(SLEDS)-(FT)-(DOP)-(SC)-(FWHM)-(CW)-(LOP)	SLEDs [nm]	FT	SC [nm]	FWHM [nm]	CW [nm]	LOP [mW]
Part Number ASM000701	Ordering Code: LTC-ISB2-(SLEDS)-(FT)-(DOP)-(SC)-(FWHM)-(CW)-(LOP) LTC-ISB2-1615_1680-SM-LP-1575_1725-150-1650-12	SLEDs [nm]	FT SM	SC [nm]	FWHM [nm]	CW [nm] 1650	
							[mW]
ASM000701	LTC-ISB2-1615_1680-SM-LP-1575_1725-150-1650-12	1615, 1680	SM	1575 - 1725	150	1650	[mW] 12
ASM000701 ASM000702	LTC-ISB2-1615_1680-SM-LP-1575_1725-150-1650-12 LTC-ISB2 -1480_1550_1615-SM-LP-1435_1640-205-1538-18	1615, 1680 1480, 1550, 1615	SM SM	1575 - 1725 1435 - 1640	150 205	1650 1538	[mW] 12 18
ASM000701 ASM000702 ASM000703	LTC-ISB2-1615_1680-SM-LP-1575_1725-150-1650-12 LTC-ISB2 -1480_1550_1615-SM-LP-1435_1640-205-1538-18 LTC-ISB2-1340_1390_1430-SM-LP-1310_1465-155-1388-20	1615, 1680 1480, 1550, 1615 1340, 1390, 1430	SM SM SM	1575 - 1725 1435 - 1640 1310 - 1465	150 205 155	1650 1538 1388	[mW] 12 18 20
ASM000701 ASM000702 ASM000703 ASM000704	LTC-ISB2-1615_1680-SM-LP-1575_1725-150-1650-12 LTC-ISB2 -1480_1550_1615-SM-LP-1435_1640-205-1538-18 LTC-ISB2 -1340_1390_1430-SM-LP-1310_1465-155-1388-20 LTC-ISB2 -1300_1340_1390_1430-SM-LP-1265_1465-200-1365-25	1615, 1680 1480, 1550, 1615 1340, 1390, 1430 1300, 1340, 1390, 1430	SM SM SM SM	1575 - 1725 1435 - 1640 1310 - 1465 1265 - 1465	150 205 155 200	1650 1538 1388 1365	[mW] 12 18 20 25
ASM000701 ASM000702 ASM000703 ASM000704 ASM000705 ASM000706 ASM000707	LTC-ISB2-1615_1680-SM-LP-1575_1725-150-1650-12 LTC-ISB2-1480_1550_1615-SM-LP-1435_1640-205-1538-18 LTC-ISB2-1340_1390_1430-SM-LP-1310_1465-155-1388-20 LTC-ISB2-1300_1340_1390_1430-SM-LP-1265_1465-200-1365-25 LTC-ISB2-1480_1550_1615_1680-SM-LP-1435_1725-290-1580-25 LTC-ISB2-1300_1340_1390_1430_1480-SM-LP-1265_1500-235-1383-35 LTC-ISB2-1340_1390_1430_1480_1550-SM-LP-1305_1605-300-1455-35	1615, 1680 1480, 1550, 1615 1340, 1390, 1430 1300, 1340, 1390, 1430 1480, 1550, 1615, 1680	SM SM SM SM SM	1575 - 1725 1435 - 1640 1310 - 1465 1265 - 1465 1435 - 1725	150 205 155 200 290	1650 1538 1388 1365 1580 1383 1455	[mW] 12 18 20 25 25
ASM000701 ASM000702 ASM000703 ASM000704 ASM000705 ASM000706 ASM000707 ASM000708	LTC-ISB2-1615_1680-SM-LP-1575_1725-150-1650-12 LTC-ISB2-1480_1550_1615-SM-LP-1435_1640-205-1538-18 LTC-ISB2-1340_1390_1430-SM-LP-1310_1465-155-1388-20 LTC-ISB2-1300_1340_1390_1430-SM-LP-1265_1465-200-1365-25 LTC-ISB2-1480_1550_1615_1680-SM-LP-1435_1725-290-1580-25 LTC-ISB2-1300_1340_1390_1430_1480-SM-LP-1265_1500-235-1383-35 LTC-ISB2-1340_1390_1430_1480_1550-SM-LP-1305_1605-300-1455-35 LTC-ISB2-1300_1390_1480_1550_1615_1680-SM-LP-1265_1725-460-1495-40	1615, 1680 1480, 1550, 1615 1340, 1390, 1430 1300, 1340, 1390, 1430 1480, 1550, 1615, 1680 1300, 1340, 1390, 1430, 1480	SM SM SM SM SM SM	1575 - 1725 1435 - 1640 1310 - 1465 1265 - 1465 1435 - 1725 1265 - 1500	150 205 155 200 290 235	1650 1538 1388 1365 1580 1383 1455 1495	[mW] 12 18 20 25 25 25 35
ASM000701 ASM000702 ASM000703 ASM000704 ASM000705 ASM000706 ASM000707 ASM000708 ASM000709	LTC-I5B2-1615_1680-SM-LP-1575_1725-150-1650-12 LTC-I5B2 -1480_1550_1615-SM-LP-1435_1640-205-1538-18 LTC-I5B2-1340_1390_1430-SM-LP-1310_1465-155-1388-20 LTC-I5B2-1340_1390_1430-SM-LP-1265_1465-200-1365-25 LTC-I5B2-1480_1550_1615_1680-SM-LP-1435_1725-290-1580-25 LTC-I5B2-1300_1340_1390_1430_1480-SM-LP-1265_1500-235-1383-35 LTC-I5B2-1340_1390_1430_1480_1550-SM-LP-1305_1605-300-1455-35 LTC-I5B2-1300_1390_1480_1550_1615_1680-SM-LP-1265_1725-460-1495-40 LTC-I5B2-1480_1550_SM-LP-1435_605-170-1520-12	1615, 1680 1480, 1550, 1615 1340, 1390, 1430 1300, 1340, 1390, 1430 1480, 1550, 1615, 1680 1300, 1340, 1390, 1430, 1480 1340, 1390, 1430, 1480, 1550	SM SM SM SM SM SM SM	1575 - 1725 1435 - 1640 1310 - 1465 1265 - 1465 1435 - 1725 1265 - 1500 1305 - 1605	150 205 155 200 290 235 300	1650 1538 1388 1365 1580 1383 1455 1495 1520	[mW] 12 18 20 25 25 35 35
ASM000701 ASM000702 ASM000703 ASM000704 ASM000705 ASM000706 ASM000707 ASM000708 ASM000709 ASM000710	LTC-ISB2-1615_1680-SM-LP-1575_1725-150-1650-12 LTC-ISB2-1480_1550_1615-SM-LP-1435_1640-205-1538-18 LTC-ISB2-1340_1390_1430-SM-LP-1310_1465-155-1388-20 LTC-ISB2-1300_1340_1390_1430-SM-LP-1265_1465-200-1365-25 LTC-ISB2-1480_1550_1615_1680-SM-LP-1265_1500-235-1383-35 LTC-ISB2-1340_1390_1430_1480_SM-LP-1265_1500-235-1383-35 LTC-ISB2-1340_1390_1430_1480_1550_SM-LP-1305_1605-300-1455-35 LTC-ISB2-1300_1390_1430_1615_1680-SM-LP-1265_1725-460-1495-40 LTC-ISB2-1480_1550_SM-LP-1435_1605-170-1520-12 LTC-ISB2-1340_1390_1430_1480_1550_1615_SM-LP-1310_1640-330-1475-38	1615, 1680 1480, 1550, 1615 1340, 1390, 1430 1300, 1340, 1390, 1430 1480, 1550, 1615, 1680 1300, 1340, 1390, 1430, 1480 1340, 1390, 1430, 1480, 1550 1300, 1390, 1480, 1550, 1615, 1680 1480, 1550 1340, 1390, 1430, 1480, 1550, 1615	SM SM SM SM SM SM SM SM SM SM	1575 - 1725 1435 - 1640 1310 - 1465 1265 - 1465 1435 - 1725 1265 - 1500 1305 - 1605 1265 - 1725 1435 - 1605 1310 - 1640	150 205 155 200 235 300 460 170 330	1650 1538 1388 1365 1580 1383 1455 1495 1520 1475	[mW] 12 18 20 25 25 35 35 40 12 38
ASM000701 ASM000702 ASM000703 ASM000704 ASM000706 ASM000706 ASM000707 ASM000709 ASM000709 ASM000710	LTC-ISB2-1615_1680-SM-LP-1575_1725-150-1650-12 LTC-ISB2-1480_1550_1615-SM-LP-1435_1640-205-1538-18 LTC-ISB2-1340_1390_1430-SM-LP-1310_1465-155-1388-20 LTC-ISB2-1340_1390_1430-SM-LP-1265_1465-200-1365-25 LTC-ISB2-1300_1340_1390_1430_1480-SM-LP-1265_1500-235-1383-35 LTC-ISB2-1340_1390_1430_1480_SM-LP-1265_1500-235-1383-35 LTC-ISB2-1340_1390_1430_1480_1550-SM-LP-1305_1605-300-1455-35 LTC-ISB2-1300_1390_1480_1550_1615_1680-SM-LP-1265_1725-460-1495-40 LTC-ISB2-1340_1390_1430_1480_1550_1615-1680-SM-LP-1310_1640-330-1475-38 LTC-ISB2-1340_1390_1430_1480_1550-SM-LP-1310_1640-330-1475-38 LTC-ISB2-1300_1340_1390_1430_1480_1550-SM-LP-1265_1605-340-1435-40	1615, 1680 1480, 1550, 1615 1340, 1390, 1430 1300, 1340, 1390, 1430 1480, 1550, 1615, 1680 1300, 1340, 1390, 1430, 1480, 1550 1300, 1340, 1390, 1430, 1480, 1550 1300, 1390, 1430, 1480, 1550, 1615, 1680 1300, 1390, 1430, 1480, 1550, 1615, 1680 1300, 1390, 1430, 1480, 1550, 1615, 1680 1300, 1390, 1430, 1480, 1550, 1615, 1680 1300, 1390, 1430, 1480, 1550, 1615 1300, 1390, 1430, 1480, 1550, 1615	SM SM SM SM SM SM SM SM SM SM SM	1575 - 1725 1435 - 1640 1310 - 1465 1265 - 1465 1435 - 1725 1265 - 1500 1305 - 1605 1265 - 1725 1435 - 1605 1310 - 1640 1265 - 1605	150 205 155 200 290 235 300 460 170 330 330	1650 1538 1388 1365 1580 1383 1455 1520 1475 1435	[mW] 12 18 20 25 35 35 40 12 38 40
ASM000701 ASM000702 ASM000703 ASM000704 ASM000705 ASM000706 ASM000707 ASM000709 ASM000710 ASM000711 ASM000712	LTC-ISB2-1615_1680-SM-LP-1575_1725-150-1650-12 LTC-ISB2-1480_1550_1615-SM-LP-1435_1640-205-1538-18 LTC-ISB2-1340_1390_1430-SM-LP-1310_1465-155-1388-20 LTC-ISB2-1340_1390_1430-SM-LP-1265_1465-200-1365-25 LTC-ISB2-1480_1550_1615_1680-SM-LP-1265_1500-235-1383-35 LTC-ISB2-1340_1390_1430_1480_SM-LP-1265_1500-235-1383-35 LTC-ISB2-1340_1390_1430_1480_1550-SM-LP-1305_1605-300-1455-35 LTC-ISB2-1340_1390_1430_1480_1550_5M-LP-1265_1725-460-1495-40 LTC-ISB2-1480_1550-SM-LP-1435_1605-170-1520-12 LTC-ISB2-1340_1390_1430_1480_1550_1615-SM-LP-1310_1640-330-1475-38 LTC-ISB2-1340_1390_1430_1480_1550-SM-LP-1265_1605-340-1435-40 LTC-ISB2-1430_1340_1350-SM-LP-1410_1605-195-1508-19	1615, 1680 1480, 1550, 1615 1340, 1390, 1430 1300, 1340, 1390, 1430 1480, 1550, 1615, 1680 1300, 1340, 1390, 1430, 1480 1300, 1340, 1390, 1430, 1480, 1550 1300, 1340, 1390, 1430, 1480, 1550 1300, 1390, 1430, 1480, 1550, 1615, 1680 1300, 1390, 1430, 1480, 1550, 1615, 1680 1300, 1390, 1430, 1480, 1550, 1615, 1680 1340, 1390, 1430, 1480, 1550, 1615 1300, 1340, 1390, 1430, 1480, 1550, 1615 1300, 1340, 1390, 1430, 1480, 1550 1430, 1480, 1550	SM SM SM SM SM SM SM SM SM SM SM	1575 - 1725 1435 - 1640 1310 - 1465 1265 - 1465 1435 - 1725 1265 - 1500 1305 - 1605 1265 - 1725 1435 - 1605 1310 - 1640 1265 - 1605	150 205 155 200 290 235 300 460 170 330 340 195	1650 1538 1388 1365 1580 1383 1455 1495 1520 1475 1435 1435	[mW] 12 18 20 25 35 35 40 12 38 40 19
ASM000701 ASM000702 ASM000703 ASM000704 ASM000705 ASM000707 ASM000707 ASM000709 ASM000710 ASM000712 ASM000713	LTC-ISB2-1615_1680-SM-LP-1575_1725-150-1650-12 LTC-ISB2-1480_1550_1615-SM-LP-1435_1640-205-1538-18 LTC-ISB2-1340_1390_1430-SM-LP-1310_1465-155-1388-20 LTC-ISB2-1340_1390_1430-SM-LP-1265_1465-200-1365-25 LTC-ISB2-1480_1550_1615_1680-SM-LP-1435_1725-290-1580-25 LTC-ISB2-1340_1390_1430_1480_SM-LP-1265_1500-235-1383-35 LTC-ISB2-1340_1390_1430_1480_1550-SM-LP-1305_1605-300-1455-35 LTC-ISB2-1340_1390_1430_1480_1550_1615_1680-SM-LP-1265_1725-460-1495-40 LTC-ISB2-1430_1390_1430_1480_1550_1615_1680-SM-LP-130_1640-330-1475-38 LTC-ISB2-1340_1390_1430_1480_1550_1615-SM-LP-1310_1640-330-1475-38 LTC-ISB2-1340_1390_1430_1480_1550_5M-LP-1265_1605-340-1435-40 LTC-ISB2-1430_1340_1390_1430_1480_1550-101-1520-12 LTC-ISB2-1430_1480_1550-SM-LP-1410_1605-195-1508-19 LTC-ISB2-1340_1340_1390-SM-LP-1265_1420-155-1343-20	1615, 1680 1480, 1550, 1615 1340, 1390, 1430 1300, 1340, 1390, 1430 1480, 1550, 1615, 1680 1300, 1340, 1390, 1430, 1480 1300, 1340, 1390, 1430, 1480, 1550 1300, 1390, 1430, 1480, 1550 1300, 1390, 1430, 1480, 1550, 1615, 1680 1480, 1550 1340, 1390, 1430, 1480, 1550, 1615 1300, 1340, 1390, 1430, 1480, 1550, 1615 1300, 1340, 1390, 1430, 1480, 1550 1430, 1480, 1550 1430, 1480, 1550 1300, 1340, 1390	SM SM SM SM SM SM SM SM SM SM SM SM	1575 - 1725 1435 - 1640 1310 - 1465 1265 - 1465 1435 - 1725 1265 - 1500 1305 - 1605 1265 - 1725 1435 - 1605 1310 - 1640 1265 - 1605 1410 - 1605	150 205 155 200 290 235 300 460 170 330 340 195 155	1650 1538 1388 1365 1580 1383 1455 1495 1520 1475 1435 1508	[mW] 12 18 20 25 35 35 40 12 38 40 12 38 40 19 20
ASM000701 ASM000702 ASM000703 ASM000704 ASM000705 ASM000706 ASM000707 ASM000708 ASM000709 ASM000710 ASM000711 ASM000712 ASM000713 ASM000714	LTC-ISB2-1615_1680-SM-LP-1575_1725-150-1650-12 LTC-ISB2-1480_1550_1615-SM-LP-1435_1640-205-1538-18 LTC-ISB2-1340_1390_1430-SM-LP-1305_1465-155-1388-20 LTC-ISB2-1480_1550_1615_1680-SM-LP-1265_1465-200-1365-25 LTC-ISB2-1480_1550_1615_1680-SM-LP-1435_1725-290-1580-25 LTC-ISB2-1340_1390_1430_1480_SM-LP-1265_1500-235-1383-35 LTC-ISB2-1340_1390_1430_1480_1550-SM-LP-1305_1605-300-1455-35 LTC-ISB2-1340_1390_1430_1480_1550_1615_1680-SM-LP-1265_1725-460-1495-40 LTC-ISB2-1430_1390_1430_1480_1550_1615_1680-SM-LP-1310_1640-330-1475-38 LTC-ISB2-1340_1390_1430_1480_1550_1615-SM-LP-1310_1640-330-1475-38 LTC-ISB2-1340_1390_1430_1480_1550_5M-LP-1310_1640-330-1475-38 LTC-ISB2-1300_1340_1390_1430_1480_1550-5M-LP-1265_1605-340-1435-40 LTC-ISB2-1430_1340_1390-SM-LP-1265_1420-155-1343-20 LTC-ISB2-1300_1340_1390-SM-LP-1265_120-145-1428-19	1615, 1680 1480, 1550, 1615 1340, 1390, 1430 1300, 1340, 1390, 1430 1480, 1550, 1615, 1680 1300, 1340, 1390, 1430, 1480 1300, 1340, 1390, 1430, 1480 1300, 1390, 1430, 1480, 1550 1300, 1390, 1430, 1480, 1550, 1615, 1680 1480, 1550 1300, 1390, 1430, 1480, 1550, 1615 1300, 1390, 1430, 1480, 1550, 1615 1300, 1340, 1390, 1430, 1480, 1550 1430, 1480, 1550 1300, 1340, 1390, 1430, 1480, 1550 1300, 1340, 1390 1300, 1340, 1390 1390, 1430, 1480	SM SM SM SM SM SM SM SM SM SM SM SM SM	1575 - 1725 1435 - 1640 1310 - 1465 1265 - 1465 1435 - 1725 1265 - 1500 1305 - 1605 1265 - 1725 1435 - 1605 1310 - 1640 1265 - 1605 1410 - 1605 1265 - 1420 1355 - 1500	150 205 155 200 290 235 300 460 170 330 340 195	1650 1538 1388 1365 1580 1383 1455 1495 1520 1475 1435 1436 1520 1475 1435 1436 1508 1343	[mW] 12 18 20 25 35 35 40 12 38 40 19 20 19 20 19
ASM000701 ASM000702 ASM000703 ASM000704 ASM000705 ASM000706 ASM000707 ASM000708 ASM000710 ASM000711 ASM000711 ASM000713 ASM000714 ASM000714	LTC-ISB2-1615_1680-SM-LP-1575_1725-150-1650-12 LTC-ISB2-1480_1550_1615-SM-LP-1435_1640-205-1538-18 LTC-ISB2-1340_1390_1430-SM-LP-1435_1640-205-1538-18 LTC-ISB2-1340_1390_1430-SM-LP-1265_1465-200-1365-25 LTC-ISB2-1300_1340_1390_1430_1480-SM-LP-1265_1500-235-1383-35 LTC-ISB2-1300_1340_1390_1430_1480-SM-LP-1265_1500-235-1383-35 LTC-ISB2-1300_1390_1430_1480_1550_5M-LP-1305_1605-300-1455-35 LTC-ISB2-1300_1390_1430_1480_1550_1615_1680-SM-LP-1265_1725-460-1495-40 LTC-ISB2-1300_1390_1430_1480_1550_1615_1680-SM-LP-1265_1725-460-1495-40 LTC-ISB2-1300_1340_1390_1430_1480_1550_1615_SM-LP-1310_1640-330-1475-38 LTC-ISB2-1300_1340_1390_1430_1480_1550_5M-LP-1265_1605-340-1435-40 LTC-ISB2-1300_1340_1390_1430_1480_1550_5M-LP-1265_1605-340-1435-40 LTC-ISB2-1300_1340_1390-SM-LP-1265_1420-155-1343-20 LTC-ISB2-1300_1430_1480-SM-LP-1355_1500-145-1428-19 LTC-ISB2-150_1615_1680-SM-LP-1515_1725-210-1620-18	1615, 1680 1480, 1550, 1615 1340, 1390, 1430 1300, 1340, 1390, 1430 1480, 1550, 1615, 1680 1300, 1340, 1390, 1430, 1480 1300, 1340, 1390, 1430, 1480, 1550 1300, 1390, 1430, 1480, 1550 1300, 1390, 1430, 1480, 1550, 1615, 1680 1480, 1550 1340, 1390, 1430, 1480, 1550, 1615 1300, 1340, 1390, 1430, 1480, 1550, 1615 1300, 1340, 1390, 1430, 1480, 1550 1430, 1480, 1550 1430, 1480, 1550 1300, 1340, 1390	SM SM SM SM SM SM SM SM SM SM SM SM	1575 - 1725 1435 - 1640 1310 - 1465 1265 - 1465 1435 - 1725 1265 - 1500 1305 - 1605 1265 - 1725 1435 - 1605 1310 - 1640 1265 - 1605 1410 - 1605	150 205 155 200 290 235 300 460 170 330 340 195 155	1650 1538 1388 1365 1580 1383 1455 1520 1475 1520 1475 1508 1343 1428	[mW] 12 18 20 25 35 35 40 12 38 40 19 20
ASM000701 ASM000702 ASM000703 ASM000704 ASM000705 ASM000706 ASM000707 ASM000708 ASM000709 ASM000710 ASM000711 ASM000712 ASM000713 ASM000714	LTC-ISB2-1615_1680-SM-LP-1575_1725-150-1650-12 LTC-ISB2-1480_1550_1615-SM-LP-1435_1640-205-1538-18 LTC-ISB2-1340_1390_1430-SM-LP-1305_1465-155-1388-20 LTC-ISB2-1480_1550_1615_1680-SM-LP-1265_1465-200-1365-25 LTC-ISB2-1480_1550_1615_1680-SM-LP-1435_1725-290-1580-25 LTC-ISB2-1340_1390_1430_1480_SM-LP-1265_1500-235-1383-35 LTC-ISB2-1340_1390_1430_1480_1550-SM-LP-1305_1605-300-1455-35 LTC-ISB2-1340_1390_1430_1480_1550_1615_1680-SM-LP-1265_1725-460-1495-40 LTC-ISB2-1430_1390_1430_1480_1550_1615_1680-SM-LP-1310_1640-330-1475-38 LTC-ISB2-1340_1390_1430_1480_1550_1615-SM-LP-1310_1640-330-1475-38 LTC-ISB2-1340_1390_1430_1480_1550_5M-LP-1310_1640-330-1475-38 LTC-ISB2-1300_1340_1390_1430_1480_1550-5M-LP-1265_1605-340-1435-40 LTC-ISB2-1430_1340_1390-SM-LP-1265_1420-155-1343-20 LTC-ISB2-1300_1340_1340_1480-SM-LP-135_1500-145-1428-19	1615, 1680 1480, 1550, 1615 1340, 1390, 1430 1300, 1340, 1390, 1430 1480, 1550, 1615, 1680 1300, 1340, 1390, 1430, 1480 1300, 1340, 1390, 1430, 1480 1300, 1390, 1430, 1480, 1550 1300, 1390, 1430, 1480, 1550, 1615, 1680 1480, 1550 1300, 1390, 1430, 1480, 1550, 1615 1300, 1390, 1430, 1480, 1550, 1615 1300, 1340, 1390, 1430, 1480, 1550 1430, 1480, 1550 1300, 1340, 1390, 1430, 1480, 1550 1300, 1340, 1390 1300, 1340, 1390 1390, 1430, 1480	SM SM SM SM SM SM SM SM SM SM SM SM SM	1575 - 1725 1435 - 1640 1310 - 1465 1265 - 1465 1435 - 1725 1265 - 1500 1305 - 1605 1265 - 1725 1435 - 1605 1310 - 1640 1265 - 1605 1410 - 1605 1265 - 1420 1355 - 1500	150 205 155 200 290 235 300 460 170 330 340 195 155 155	1650 1538 1388 1365 1580 1383 1455 1495 1520 1475 1435 1436 1520 1475 1435 1436 1508 1343	[mW] 12 18 20 25 35 35 40 12 38 40 19 20 19 19
ASM000701 ASM000702 ASM000703 ASM000704 ASM000705 ASM000706 ASM000707 ASM000708 ASM000710 ASM000711 ASM000711 ASM000713 ASM000714 ASM000714	LTC-ISB2-1615_1680-SM-LP-1575_1725-150-1650-12 LTC-ISB2-1480_1550_1615-SM-LP-1435_1640-205-1538-18 LTC-ISB2-1340_1390_1430-SM-LP-1435_1640-205-1538-18 LTC-ISB2-1340_1390_1430-SM-LP-1265_1465-200-1365-25 LTC-ISB2-1300_1340_1390_1430_1480-SM-LP-1265_1500-235-1383-35 LTC-ISB2-1300_1340_1390_1430_1480-SM-LP-1265_1500-235-1383-35 LTC-ISB2-1300_1340_1390_1430_1550_5M-LP-1305_1605-300-1455-35 LTC-ISB2-1300_1390_1430_1480_1550_1615_1680-SM-LP-1265_1725-460-1495-40 LTC-ISB2-1300_1390_1430_1480_1550_1615_1680-SM-LP-1265_1725-460-1495-40 LTC-ISB2-1300_1340_1390_1430_1480_1550_1615_SM-LP-1310_1640-330-1475-38 LTC-ISB2-1300_1340_1390_1430_1480_1550_5M-LP-1265_1605-340-1435-40 LTC-ISB2-1300_1340_1390_1430_1480_1550_5M-LP-1265_1605-340-1435-40 LTC-ISB2-1300_1340_1390-SM-LP-1265_1420-155-1343-20 LTC-ISB2-1300_1430_1480-SM-LP-1355_1500-145-1428-19 LTC-ISB2-150_1615_1680-SM-LP-1515_1725-210-1620-18	1615, 1680 1480, 1550, 1615 1340, 1390, 1430 1300, 1340, 1390, 1430 1480, 1550, 1615, 1680 1300, 1340, 1390, 1430, 1480 1300, 1340, 1390, 1430, 1480, 1550 1300, 1390, 1430, 1480, 1550, 1615, 1680 1480, 1550 1300, 1340, 1390, 1430, 1480, 1550, 1615 1300, 1340, 1390, 1430, 1480, 1550, 1615 1300, 1340, 1390, 1430, 1480, 1550 1430, 1480, 1550 1300, 1340, 1390 1300, 1340, 1390 1390, 1430, 1480 1550, 1615, 1680	SM SM SM SM SM SM SM SM SM SM SM SM SM	1575 - 1725 1435 - 1640 1310 - 1465 1265 - 1465 1435 - 1725 1265 - 1500 1305 - 1605 1265 - 1725 1435 - 1605 1310 - 1640 1265 - 1605 1410 - 1605 1265 - 1420 1355 - 1500 1515 - 1725	150 205 155 200 290 235 300 460 170 330 340 195 155 145 210	1650 1538 1388 1365 1580 1383 1455 1520 1475 1520 1475 1508 1343 1428	[mW] 12 18 20 25 35 40 12 38 40 19 20 19 19 18
ASM000701 ASM000702 ASM000703 ASM000704 ASM000705 ASM000706 ASM000707 ASM000708 ASM000709 ASM000710 ASM000711 ASM000713 ASM000715 ASM000715	LTC-ISB2-1615_1680-SM-LP-1575_1725-150-1650-12 LTC-ISB2-1480_1550_1615-SM-LP-1435_1640-205-1538-18 LTC-ISB2-1340_1390_1430-SM-LP-1310_1465-155-1388-20 LTC-ISB2-1300_1340_1390_1430-SM-LP-1265_1465-200-1365-25 LTC-ISB2-1480_1550_1615_1680-SM-LP-1435_1725-290-1580-25 LTC-ISB2-1300_1340_1390_1430_1480-SM-LP-1265_1500-235-1383-35 LTC-ISB2-1300_1340_1390_1430_1480_SM-LP-1265_1500-235-1383-35 LTC-ISB2-1300_1390_1430_1480_1550-SM-LP-1305_1605-300-1455-35 LTC-ISB2-1300_1390_1480_1550_1615_1680-SM-LP-1265_1725-460-1495-40 LTC-ISB2-1480_1550-SM-LP-1435_1605-170-1520-12 LTC-ISB2-1300_1340_1390_1430_1480_1550_5M-LP-1265_1605-340-1435-40 LTC-ISB2-1300_1340_1390_1430_1480_1550-SM-LP-1265_1605-340-1435-40 LTC-ISB2-1300_1340_1390_SM-LP-1265_1420-155-1343-20 LTC-ISB2-1300_1340_1390-SM-LP-1265_1420-155-1343-20 LTC-ISB2-1390_1430_1480_SM-LP-1515_1725-210-1620-18 LTC-ISB2-1300_1340_1340_SM-LP-1265_1365-100-1315-12	1615, 1680 1480, 1550, 1615 1340, 1390, 1430 1300, 1340, 1390, 1430 1480, 1550, 1615, 1680 1300, 1340, 1390, 1430, 1480, 1550 1300, 1340, 1390, 1430, 1480, 1550, 1615, 1680 1480, 1550 1340, 1390, 1430, 1480, 1550, 1615 1300, 1340, 1390, 1430, 1480, 1550 1430, 1480, 1550 1300, 1340, 1390 1390, 1430, 1480 1550, 1615, 1680 1300, 1340	SM SM SM SM SM SM SM SM SM SM SM SM SM	1575 - 1725 1435 - 1640 1310 - 1465 1265 - 1465 1435 - 1725 1265 - 1500 1305 - 1605 1265 - 1725 1410 - 1605 1265 - 1605 1410 - 1605 1265 - 1420 1355 - 1500 1515 - 1725	150 205 155 200 235 300 460 170 330 340 195 155 145 210 100	1650 1538 1388 1365 1580 1383 1455 1520 1475 1435 1508 1343 1428 1620	[mW] 12 18 20 25 35 35 40 12 38 40 19 19 18 18 12 18 19 18 18 19 19 18 18 19 19 18 19 19 19 19 19 19 19 19 19 19
ASM000701 ASM000702 ASM000703 ASM000704 ASM000705 ASM000707 ASM000707 ASM000709 ASM000710 ASM000711 ASM000711 ASM000712 ASM000712 ASM000714 ASM000715 ASM000716 ASM000716	LTC-ISB2-1615_1680-SM-LP-1575_1725-150-1650-12 LTC-ISB2-1480_1550_1615-SM-LP-1435_1640-205-1538-18 LTC-ISB2-1340_1390_1430-SM-LP-1310_1465-155-1388-20 LTC-ISB2-1340_1390_1430-SM-LP-1265_1465-200-1365-25 LTC-ISB2-1340_1390_1430_1480-SM-LP-1265_1500-235-1383-35 LTC-ISB2-1340_1390_1430_1480_SM-LP-1265_1500-235-1383-35 LTC-ISB2-1340_1390_1430_1480_1550-SM-LP-1305_1605-300-1455-35 LTC-ISB2-1340_1390_1430_1480_1550_1615_1680-SM-LP-1265_1725-460-1495-40 LTC-ISB2-1340_1390_1430_1480_1550_1615_1680-SM-LP-1305_1605-340-1455-38 LTC-ISB2-1340_1390_1430_1480_1550_1615-SM-LP-1310_1640-330-1475-38 LTC-ISB2-1340_1390_1430_1480_1550_50H-LP-1310_1640-330-1475-38 LTC-ISB2-1340_1390_1430_1480_1550_50H-LP-1265_1605-340-1435-40 LTC-ISB2-1300_1340_1390_1430_1480_1550_5120-145-1308-19 LTC-ISB2-1300_1340_1390-SM-LP-1265_1420-155-1343-20 LTC-ISB2-1300_1430_1480-SM-LP-1315_1725-210-1620-18 LTC-ISB2-1300_1340_50-SM-LP-1265_1365-100-1315-12 LTC-ISB2-1300_1340_1550-SM-LP-1265_1365-100-1315-12 LTC-ISB2-1300_1340_1550-SM-LP-1340_1610-270-1475-20	1615, 1680 1480, 1550, 1615 1340, 1390, 1430 1300, 1340, 1390, 1430 1300, 1340, 1390, 1430 1300, 1340, 1390, 1430, 1480 1300, 1340, 1390, 1430, 1480, 1550 1300, 1390, 1430, 1480, 1550, 1615, 1680 1340, 1390, 1430, 1480, 1550, 1615 1300, 1340, 1390, 1430, 1480, 1550, 1615 1300, 1340, 1390, 1430, 1480, 1550 1430, 1480, 1550 1300, 1340, 1390 1390, 1430, 1480 1300, 1340, 1390 1300, 1340, 1390 1300, 1340, 1390, 1480 1550, 1615, 1680 1300, 1340, 1390, 1480, 1550	SM	1575 - 1725 1435 - 1640 1310 - 1465 1265 - 1465 1435 - 1725 1265 - 1500 1305 - 1605 1265 - 1725 1435 - 1605 1310 - 1640 1265 - 1605 1265 - 1420 1355 - 1500 1515 - 1725 1265 - 1365 1340 - 1610	150 205 155 200 290 235 300 460 170 330 340 195 155 145 210 100 270	1650 1538 1388 1365 1383 1455 1495 1520 1475 1433 1434 1435 1508 1343 1428 1620 1315 1475	[mW] 12 18 20 25 35 40 12 38 40 12 38 40 19 20 19 18 12 20 19 18 12 20
ASM000701 ASM000702 ASM000703 ASM000704 ASM000705 ASM000706 ASM000707 ASM000708 ASM000709 ASM000710 ASM000711 ASM000711 ASM000713 ASM000713 ASM000715 ASM000716 ASM000717	LTC-I5B2-1615_1680-SM-LP-1575_1725-150-1650-12 LTC-I5B2-1480_1550_1615-SM-LP-1435_1640-205-1538-18 LTC-I5B2-1340_1390_1430-SM-LP-1310_1465-155-1388-20 LTC-I5B2-1340_1390_1430-SM-LP-1265_1465-200-1365-25 LTC-I5B2-1480_1550_1615_1680-SM-LP-1435_1725-290-1580-25 LTC-I5B2-1340_1390_1430_1480_SM-LP-1265_1500-235-1383-35 LTC-I5B2-1340_1390_1430_1480_1550-SM-LP-1305_1605-300-1455-35 LTC-I5B2-1340_1390_1430_1480_1550_1615_1680-SM-LP-1265_1725-460-1495-40 LTC-I5B2-1340_1390_1430_1480_1550_1615_1680-SM-LP-1265_1725-460-1495-40 LTC-I5B2-1340_1390_1430_1480_1550_1615-SM-LP-1310_1640-330-1475-38 LTC-I5B2-1340_1390_1430_1480_1550_5M-LP-1310_1640-330-1475-38 LTC-I5B2-1300_1340_1390_1430_1480_1550-5M-LP-1265_1605-340-1435-40 LTC-I5B2-1430_1340_1390-SM-LP-1265_1420-155-1343-20 LTC-I5B2-1300_1340_1390-SM-LP-1265_1420-155-1343-20 LTC-I5B2-1300_1340_1480-SM-LP-1515_1725-210-1620-18 LTC-I5B2-1300_1340_1550-SM-LP-130_1610-270-1475-20 LTC-I5B2-1390_1480_1550-SM-LP-1340_1610-270-1475-20 LTC-I5B2-1390_1480_1550-SM-LP-1340_1501-235-1383-20	1615, 1680 1480, 1550, 1615 1340, 1390, 1430 1300, 1340, 1390, 1430 1300, 1340, 1390, 1430 1300, 1340, 1390, 1430, 1480 1300, 1340, 1390, 1430, 1480 1300, 1390, 1430, 1480, 1550 1300, 1390, 1430, 1480, 1550, 1615, 1680 1340, 1390, 1430, 1480, 1550, 1615 1300, 1340, 1390, 1430, 1480, 1550, 1615 1300, 1340, 1390, 1430, 1480, 1550 1300, 1340, 1390 1390, 1430, 1480 1390, 1430, 1480 1300, 1340, 1390 1300, 1340, 1390 1300, 1340, 1390 1300, 1340, 1390 1300, 1340 1300, 1340 1300, 1340 1300, 1340	SM SM	1575 - 1725 1435 - 1640 1310 - 1465 1265 - 1465 1435 - 1725 1265 - 1500 1305 - 1605 1265 - 1725 1435 - 1605 1310 - 1640 1265 - 1605 1410 - 1605 1265 - 1420 1355 - 1500 1515 - 1725	150 205 155 200 290 235 300 460 170 330 340 195 155 145 210 100 220 235	1650 1538 1388 1365 1580 1383 1455 1495 1520 1475 1433 1435 1508 1343 1428 1620 1315 1475 1313	[mw] 12 18 20 25 35 35 40 12 38 40 19 19 12 20 21 22 23 20 20 20

#LTC-ISB2-1300_1340_1390-SM-HP-1265_1420-155-1343-20_DS_2021_08_05



Part Number	Ordering Code: LTC-ISB2-(SLEDS)-(FT)-(DOP)-(SC)-(FWHM)-(CW)-(LOP)	SLEDs [nm]	FT	SC [nm]	FWHM [nm]	CW [nm]	LOP [mW]
ASM000801	LTC-ISB2-1615_1680-FS-HP-1575_1725-150-1650-35	1615, 1680	FS	1575 - 1725	150	1650	35
ASM000802	LTC-ISB2 -1480_1550_1615-FS-HP-1435_1640-205-1538-55	1480, 1550, 1615	FS	1435 - 1640	205	1538	55
ASM000803	LTC-ISB2-1340_1390_1430-FS-HP-1310_1465-155-1388-65	1340, 1390, 1430	FS	1310 - 1465	155	1388	65
ASM000804	LTC-ISB2-1300_1340_1390_1430-FS-HP-1265_1465-200-1365-90	1300, 1340, 1390, 1430	FS	1265 - 1465	200	1365	90
ASM000805	LTC-ISB2-1480_1550_1615_1680-FS-HP-1435_1725-290-1580-80	1480, 1550, 1615, 1680	FS	1435 - 1725	290	1580	80
ASM000806	LTC-ISB2-1300_1340_1390_1430_1480-FS-HP-1265_1500-235-1383-115	1300, 1340, 1390, 1430, 1480	FS	1265 - 1500	235	1383	115
ASM000807	LTC-ISB2-1340_1390_1430_1480_1550-FS-HP-1305_1605-300-1455-110	1340, 1390, 1430, 1480, 1550	FS	1305 - 1605	300	1455	110
ASM000808	LTC-ISB2-1300_1390_1480_1550_1615_1680-FS-HP-1265_1725-460-1495-125	1300, 1390, 1480, 1550, 1615, 1680	FS	1265 - 1725	460	1495	125
ASM000809	LTC-ISB2-1480_1550-FS-HP-1435_1605-170-1520-45	1480, 1550	FS	1435 - 1605	170	1520	45
ASM000810	LTC-ISB2-1340_1390_1430_1480_1550_1615-FS-HP-1310_1640-330-1475-120	1340, 1390, 1430, 1480, 1550, 1615	FS	1310 - 1640	330	1475	120
ASM000811	LTC-ISB2-1300_1340_1390_1430_1480_1550-FS-HP-1265_1605-340-1435-130	1300, 1340, 1390, 1430, 1480, 1550	FS	1265 - 1605	340	1435	130
ASM000812	LTC-ISB2-1430_1480_1550-FS-HP-1410_1605-195-1508-60	1430, 1480, 1550	FS	1410 - 1605	195	1508	60
ASM000813	LTC-ISB2-1300_1340_1390-FS-HP-1265_1420-155-1343-70	1300, 1340, 1390	FS	1265 - 1420	155	1343	70
ASM000814	LTC-ISB2-1390_1430_1480-FS-HP-1355_1500-145-1428-65	1390, 1430, 1480	FS	1355 - 1500	145	1428	65
ASM000815	LTC-ISB2-1550_1615_1680-FS-HP-1515_1725-210-1620-55	1550, 1615, 1680	FS	1515 - 1725	210	1620	55
ASM000816	LTC-ISB2-1300_1340-FS-HP-1265_1365-100-1315-50	1300, 1340	FS	1265 - 1365	100	1315	50
ASM000817	LTC-ISB2-1390_1480_1550-FS-HP-1340_1610-270-1475-60	1390, 1480, 1550	FS	1340 - 1610	270	1475	60
ASM000818	LTC-ISB2-1300_1390_1480-FS-HP-1265_1500-235-1383-70	1300, 1390, 1480	FS	1265 - 1500	235	1383	70
ASM000819	LTC-ISB2-1390_1480_1550_1615_1680-FS-HP-1340_1725-385-1533-100	1390, 1480, 1550, 1615, 1680	FS	1340 - 1725	385	1533	100
ASM000820	LTC-ISB2-1550_1615-FS-HP-1530_1630-100-1580-30	1550, 1615	FS	1530 - 1630	100	1580	30