

THIS IS A C.A.D. GENERATED DRAWING DO NOT MAKE MANUAL REVISIONS TO MASTER.

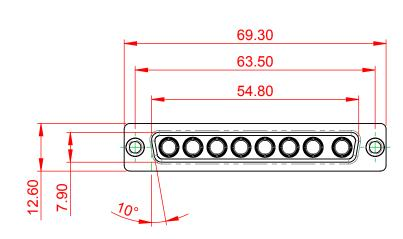
| \square |
|-----------|
| |

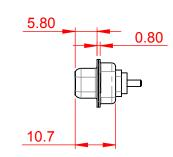
ISSUE NUMBER

ORIGINAL

(1)

1







CANADA

YOUR CONNECTION TO QUALITY & SERVICE

OR USED AS THE BASIS FOR THE

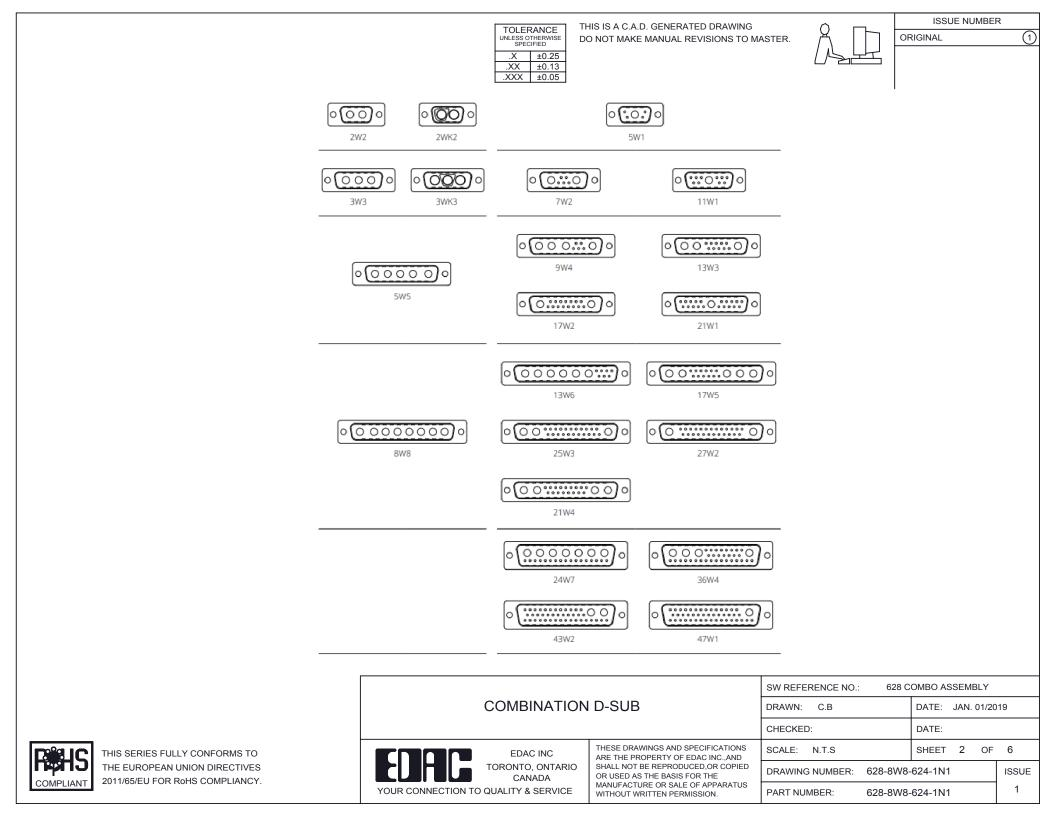
WITHOUT WRITTEN PERMISSION.

MANUFACTURE OR SALE OF APPARATUS

PART NUMBER:

628-8W8-624-1N1

THE EUROPEAN UNION DIRECTIVES 2011/65/EU FOR RoHS COMPLIANCY. COMPLIANT



THIS IS A C.A.D. GENERATED DRAWING TOLERANCE UNLESS OTHERWISE SPECIFIED DO NOT MAKE MANUAL REVISIONS TO MASTER. .X ±0.25 .XX ±0.13 .XXX ±0.05





5W5 Male

5W5 Female

3W3 / 3WK3

5W1 Male/Female

7W2 Male/Female





(1)

21W4 Male/Female



male



male

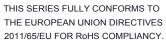
| 2.05 14.48 0 0 0 0 0 0 0 0 0 0 0 0 0 | | and a star | 33.30 35.30 1.500 1.500 1.500 1.500 0.5000 0.5000 0.5000 0.5000 0.5000 0.5000 0.5000 0. | |
|--|----------------|------------|--|---|
| | | 11W1 | I Male/Female | 27W2 Male/Fem |
| 23.03 14.45 0 0 0 0 0 0 0 0 0 0 0 0 0 0 0 0 0 0 0 | 8W8 Female | 17W2 | 2 Male/Female | 21W1 Male/Fem |
| CURRENT RATING 10A / 2.2 20A / 3.3 30A / 3.7 40A / 4.2 | ;;/ Ø A | | 47.00 23.03 13.85 | |
| | CO | MBINATION | I D-SUB | SW REFERENCE NO.: 628 DRAWN: C.B CHECKED: |
| | | | THESE DRAWINGS AND SPECIFICATIONS | SCALE: N.T.S |

47.0 23.53

47.0

8W8 Male

COMPLIANT



| | | SW REFERENCE NO.: 628 COMBO ASSEMBLY | | | |
|--------------------------------------|--|--------------------------------------|------------------|-------|--|
| COMBINATION | D-SUB | DRAWN: C.B | DATE: JAN. 01/20 |)19 | |
| | CHECKED: | DATE: | | | |
| EDAC INC | THESE DRAWINGS AND SPECIFICATIONS ARE THE PROPERTY OF EDAC INCAND | SCALE: N.T.S | SHEET 3 OF | 4 | |
| TORONTO, ONTARIO CANADA | SHALL NOT BE REPRODUCED, OR COPIED OR USED AS THE BASIS FOR THE | DRAWING NUMBER: 628-8W | 8-624-1N1 | ISSUE | |
| YOUR CONNECTION TO QUALITY & SERVICE | MANUFACTURE OR SALE OF APPARATUS WITHOUT WRITTEN PERMISSION. | PART NUMBER: 628-8W | 8-624-1N1 | 1 | |

 TOLERANCE
 THIS IS A C.A.D. GENERATED DRAWING

 UNLESS OTHERWISE
 DO NOT MAKE MANUAL REVISIONS TO MASTER.

 .X
 ±0.25





9W4 Male



25W3 Male





36W4 Female



13W3 Male



36W4 Male







13W6 Male



43W2 Male



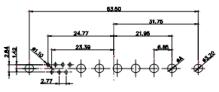


17W5 Female

.XX ±0.13 .XXX ±0.05

9W4 Female

13W3 Female



43W2 Female

47W1 Female

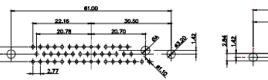


17W5 Male

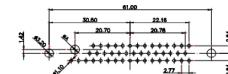
COMPLIANT











| | | SW REFERENCE NO.: 628 COMBO ASSEMBLY | | | |
|---|----------------------------|--|---------------------------------|------------------|-------|
| | COMBINATION D-SUB | | DRAWN: C.B | DATE: JAN. 01/20 | 19 |
| | | | CHECKED: | DATE: | |
| THIS SERIES FULLY CONFORMS TO THE EUROPEAN UNION DIRECTIVES 2011/65/EU FOR RoHS COMPLIANCY. | TORONTO, ONTARIO CANADA | THESE DRAWINGS AND SPECIFICATIONS ARE THE PROPERTY OF EDAC INC.,AND SHALL NOT BE REPRODUCED,OR COPIED OR USED AS THE BASIS FOR THE MANUFACTURE OR SALE OF APPARATUS WITHOUT WRITTEN PERMISSION. | SCALE: N.T.S | SHEET 4 OF | 4 |
| | | | DRAWING NUMBER: 628-8W8-624-1N1 | | ISSUE |
| | | | PART NUMBER: 628-8W8 | -624-1N1 | 1 |