THIS IS A C.A.D. GENERATED DRAWING TOLERANCE UNLESS OTHERWISE SPECIFIED DO NOT MAKE MANUAL REVISIONS TO MASTER. .X ±0.25

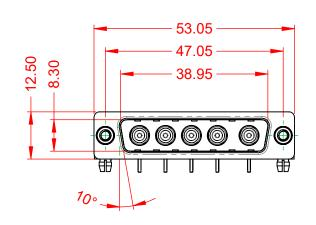


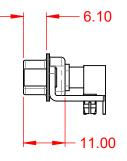


(1)





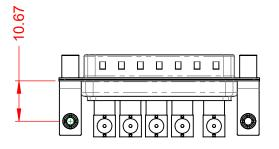




NOTES:

MATERIAL: HOUSING: SHELL: CONTACT:

THERMOPLASTIC POLYESTER, UL94V-0 STEEL, TIN PLATED COPPER ALLOY, 30µ" GOLD PLATED



**OPERATING TEMPERATURE:** POWER/CO-AX CONTACT RATING:

.XX ±0.13 .XXX ±0.05

(IF PRESENT) SIGNAL CONTACT CURRENT RATING: 5A PER CONTACT SIGNAL CONTACT RESISTANCE:

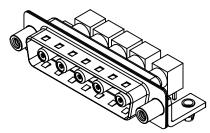
INSULATOR RESISTANCE: DIELECTRIC WITHSTANDING VOLTAGE: 50Ω (IMPEDANCE)

-55°C ~ 125°C

 $10m\Omega$  MAX.

5000MΩ min.

1000V AC rms



				SW REFERENCE NO.: 629 COMBO ASSEMBLY					
	COMBINATION D-SUB			DRAWN: C.B		DATE: JAN. 01/2019			19
				CHECKED:		DATE:			
		DAC INC	THESE DRAWINGS AND SPECIFICATIONS ARE THE PROPERTY OF EDAC INC.,AND SHALL NOT BE REPRODUCED,OR COPIED OR USED AS THE BASIS FOR THE MANUFACTURE OR SALE OF APPARATUS WITHOUT WRITTEN PERMISSION.	SCALE: (IN C.A.	.D. 1:1)	SHEET	1	OF	2
		TO, ONTARIO ANADA		DRAWING NUMBE	-640-5T5			ISSUE	
YOUR CC	ONNECTION TO QUALITY 8	QUALITY & SERVICE		PART NUMBER:	629-5W5-	-640-5T5			1



COMPLIANT

THIS SERIES FULLY CONFORMS TO THE EUROPEAN UNION DIRECTIVES 2011/65/EU FOR RoHS COMPLIANCY.

