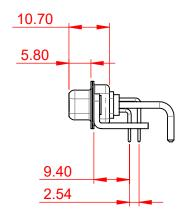


| TOLERANCE<br>UNLESS OTHERWISE<br>SPECIFIED |       |  |  |
|--|-------|--|--|
| .X   | ±0.25 |  |  |
| .XX  | ±0.13 |  |  |
| .XXX                                       | ±0.05 |  |  |

THIS IS A C.A.D. GENERATED DRAWING DO NOT MAKE MANUAL REVISIONS TO MASTER.



ISSUE NUMBER ORIGINAL



NOTES:

MATERIAL:

**HOUSING:** THERMOPLASTIC POLYESTER, UL94V-0

SHELL: STEEL, TIN PLATED

CONTACT: COPPER ALLOY, GOLD FLASH PLATED

**OPERATING TEMPERATURE:** -55°C ~ 125°C

POWER/CO-AX CONTACT RATING: 10A (CURRENT)

(IF PRESENT)

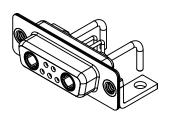
SIGNAL CONTACT CURRENT RATING: 5A PER CONTACT

SIGNAL CONTACT RESISTANCE:  $10m\Omega$  MAX.

**INSULATOR RESISTANCE:** 5000MΩ min.

**DIELECTRIC** 

WITHSTANDING VOLTAGE: 1000V AC rms



| 20.3 | 10.6 |          |
|------|------|----------|
|      |      | <b>(</b> |

## **COMBINATION D-SUB**



EDAC INC TORONTO, ONTARIO CANADA

THESE DRAWINGS AND SPECIFICATIONS ARE THE PROPERTY OF EDAC INC..AND SHALL NOT BE REPRODUCED, OR COPIED OR USED AS THE BASIS FOR THE MANUFACTURE OR SALE OF APPARATUS WITHOUT WRITTEN PERMISSION.

| SW REFERENCE NO.: 630 COMBO ASSEMBLY |                    |  |
|--------------------------------------|--------------------|--|
| DRAWN: C.B                           | DATE: JAN. 01/2019 |  |
| CHECKED:                             | DATE:              |  |
| SCALE: (IN C.A.D. 1:1)               | SHEET 1 OF 2       |  |
| DRAWING NUMBER: 630-7W2-             | 250-1TC ISSUE      |  |

630-7W2-250-1TC

PART NUMBER:



8 2

THIS SERIES FULLY CONFORMS TO THE EUROPEAN UNION DIRECTIVES 2011/65/EU FOR RoHS COMPLIANCY.

TOLERANCE UNLESS OTHERWISE SPECIFIED

.X ±0.25 .XX ±0.13 .XXX ±0.05

THIS IS A C.A.D. GENERATED DRAWING DO NOT MAKE MANUAL REVISIONS TO MASTER.



ISSUE NUMBER (1) **ORIGINAL** 

00 2W2





5W1

(000)0 3W3







11W1

00000 5W5





13W3



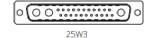






17W5





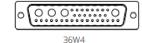
13W6



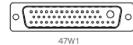
00\*\*\*\*\*\*\*00

21W4









**COMBINATION D-SUB** 

YOUR CONNECTION TO QUALITY & SERVICE

EDAC INC TORONTO, ONTARIO CANADA

THESE DRAWINGS AND SPECIFICATIONS ARE THE PROPERTY OF EDAC INC..AND SHALL NOT BE REPRODUCED,OR COPIED OR USED AS THE BASIS FOR THE MANUFACTURE OR SALE OF APPARATUS WITHOUT WRITTEN PERMISSION.

|   | SW REFERENCE NO.: 630 COMBO ASSEMBLY |                    |  |  |
|---|--------------------------------------|--------------------|--|--|
|   | DRAWN: C.B                           | DATE: JAN. 01/2019 |  |  |
|   | CHECKED:                             | DATE:              |  |  |
|   | SCALE: N.T.S                         | SHEET 2 OF 2       |  |  |
| 1 | DRAWING NUMBER: 630-7W2              | -250-1TC ISSUE     |  |  |

630-7W2-250-1TC

PART NUMBER: