

PAC.M1.0GL.AC52GZ

SUMMARY

Wires

Low voltage 10



Image is for illustrative purpose only

Series 1P

Termination type Male solder

IP rating 50

AWG wire size 0.00 - 28.00

Cable Ø 4.00 - 5.20 mm

Status active

Matching parts PLC.M1.0GL.LG

Download

Request a quote

Eplan Catalog

TECHNICAL DETAILS

Mechanics

Shell Style/Model PA*: Straight plug with cable collet and nut for fitting a bend relief

Keying 2 keys (alpha=80; Plug: male contacts; Receptacle: female contacts)

Housing Material PSU (Polysulfone), gray

Variant G: Gray collet nut for bend relief

Weight 4.76 g

Performance

Configuration 1P.M10: 10 Low Voltage Insulator L: PEEK (UL 94 / V-0/1.5)

Rated Current 3 Amps

Specifications

Contact Type: Solder

Contact Dia.: 0.5 mm (0.0201in) Bucket Dia.: 0.45 mm (0.018in)

Max. Solid Conductor: 0.09 mm² (AWG 28) Max. Stranded Conductor: 0.09 mm² (AWG 28)

R (max): 8.5 mOhm

Test voltage (kV rms) Contact-contact: 0.85

LEMO products and services are provided "as is". LEMO makes no warranties or representations with regard to LEMO product & services or use of them, express, implied or statutory, including for accuracy, completeness, or security. The user is fully responsible for his products and applications using LEMO components.

Air clerance min.: 0.55 mm Creepage distance min.: 0.55 mm

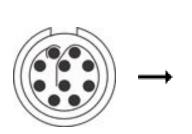
Others

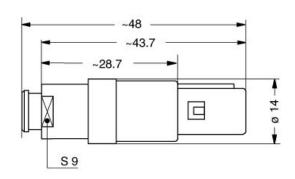
Endurance (Shell): >2000 mating cycles

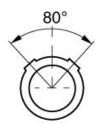
F ret (min): 50 N F ret (max): 150 N

Steam sterilization: > 100 times (with potting on rear connection)

DRAWINGS







RECOMMENDED BY LEMO

Tools

Cables

CMN.10.T28.052PGZE	Grey	
CMN.10.T28.052PNZE		

LEMO products and services are provided "as is". LEMO makes no warranties or representations with regard to LEMO product & services or use of them, express, implied or statutory, including for accuracy, completeness, or security. The user is fully responsible for his products and applications using LEMO components.