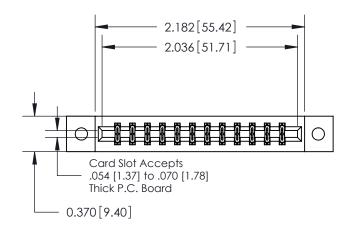
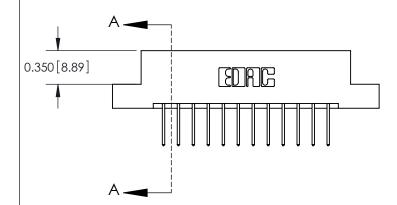
Mounting Option

02-.128 (3.25) Dia. Mounting Holes

Contact Detail

523-P.C. Tail .025 Sq.(0.64 Sq.) - Tail LG=.390(9.91) .156 [3.96] Contact Spacing x .200 [5.08] Row Spacing

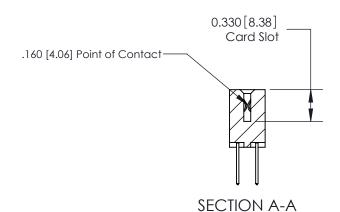




THIS IS A C.A.D. GENERATED DRAWING DO NOT MAKE MANUAL REVISIONS TO MASTER.



ISSUE NUMBER ORIGINAL



837/887 Series High Temp Card Edge Connector Part Number: 887-024-523-202

YOUR CONNECTION TO QUALITY & SERVICE

EDAC INC TORONTO, ONTARIO CANADA

THESE DRAWINGS AND SPECIFICATIONS ARE THE PROPERTY OF EDAC INC.,AND SHALL NOT BE REPRODUCED, OR COPIED OR USED AS THE BASIS FOR THE MANUFACTURE OR SALE OF APPARATUS WITHOUT WRITTEN PERMISSION.

| ACAD REFERENCE NO. | 837 ENG MASTER | | |
|--------------------|------------------|--|--|
| DRAWN: J.LEE | DATE: OCT. 06/09 | | |
| CHECKED: | DATE: | | |
| SCALE: NTS | SHEET 1 OF 2 | | |
| DRAWING NUMBER | ISSUE | | |
| 837 Assembly | 1 | | |

See Accompanying Pages for:

Contact Bend Details



ISSUE NUMBER

ORIGINAL

1



| | 837/887 Series High Temp Card Edge Connector Contact Bend Detail | | ACAD REFERENCE | NO. 837 EN | 837 ENG MASTER | |
|--------------------|---|--|----------------|------------|------------------|--|
| | | | DRAWN: J.LEE | DATE: OC | DATE: OCT. 06/09 | |
| | | | CHECKED: | DATE: | DATE: | |
| YOUR CONNECTION TO | EDAC INC | THESE DRAWINGS AND SPECIFICATIONS ARE THE PROPERTY OF EDAC INC.,AND SHALL NOT BE REPRODUCED, OR COPIED OR USED AS THE BASIS FOR THE MANUFACTURE OR SALE OF APPARATUS WITHOUT WRITTEN PERMISSION. | SCALE: NTS | SHEET | 2 OF 2 | |
| | TORONTO, ONTARIO | | DRAWING NUMBER | | ISSUE | |
| | YOUR CONNECTION TO QUALITY & SERVICE | | 837 Assembly | | 1 | |