

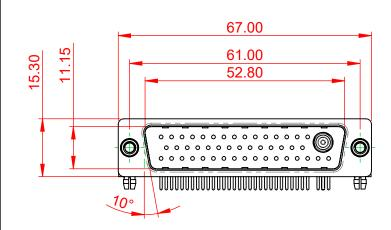
THIS IS A C.A.D. GENERATED DRAWING DO NOT MAKE MANUAL REVISIONS TO MASTER.

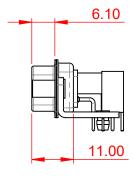


| ISSUE | NUMBER |
|-------|--------|
| | |

ORIGINAL

(1)





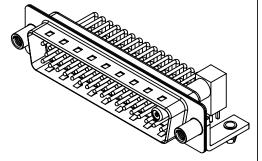
NOTES:

MATERIAL: HOUSING: THERMOPLASTIC POLYESTER, UL94V-0 SHELL: STEEL, Sn or Ni PLATED CONTACT: COPPER ALLOY SEE ORDERING GUIDE FOR PLATING



O O

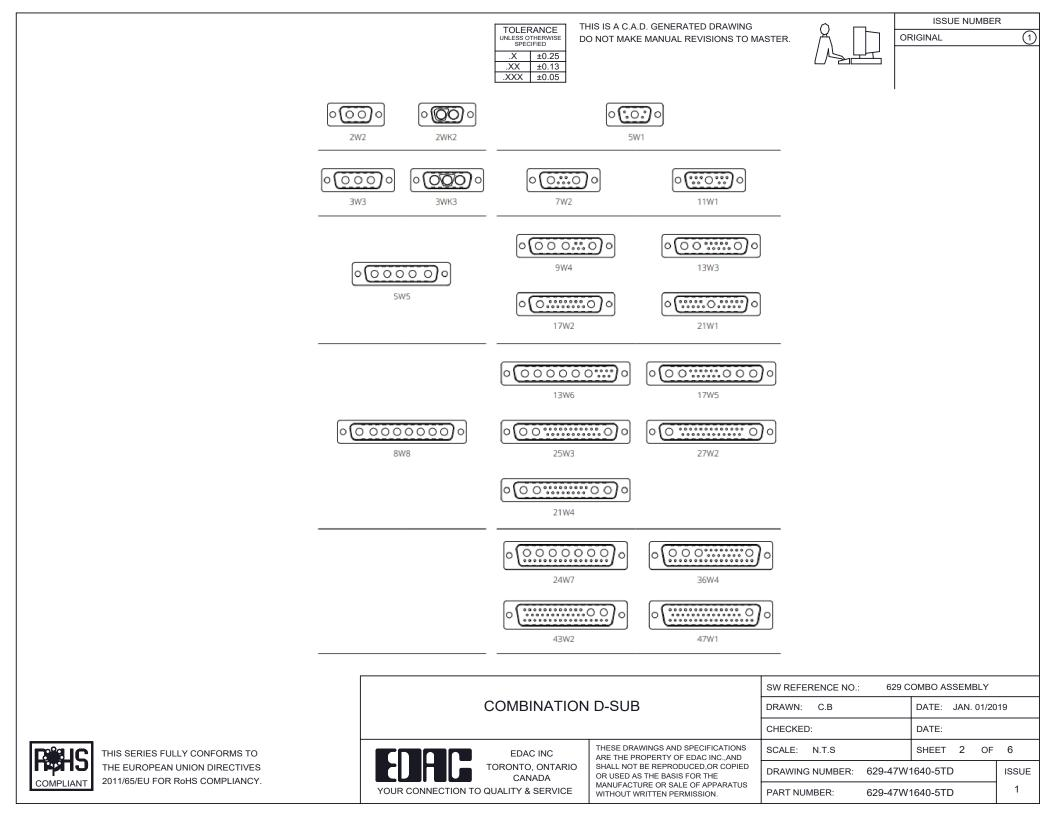
SIGNAL CONTACT CURRENT RATING: 5A PER CONTACT SIGNAL CONTACT RESISTANCE: 10mQ MAX. INSULATOR RESISTANCE: 5000MΩ min. DIELECTRIC WITHSTANDING VOLTAGE: 1000V AC rms



| | | SW REFERENCE NO.: 629 COMBO ASSEMBLY | | | |
|--|--------------------------------------|---|---------------------------------|------------------|-------|
| | COMBINATION D-SUB | | DRAWN: C.B | DATE: JAN. 01/20 | 19 |
| | | | CHECKED: | DATE: | |
| | EDAC INC | THESE DRAWINGS AND SPECIFICATIONS ARE THE PROPERTY OF EDAC INC.,AND | SCALE: (IN C.A.D. 1:1) | SHEET 1 OF | 4 |
| | TORONTO, ONTARIO CANADA | SHALL NOT BE REPRODUCED, OR COPIED OR USED AS THE BASIS FOR THE MANUFACTURE OR SALE OF APPARATUS WITHOUT WRITTEN PERMISSION. | DRAWING NUMBER: 629-47W1640-5TD | | ISSUE |
| | YOUR CONNECTION TO QUALITY & SERVICE | | PART NUMBER: 629-47W | 1640-5TD | 1 |



THIS SERIES FULLY CONFORMS TO THE EUROPEAN UNION DIRECTIVES 2011/65/EU FOR RoHS COMPLIANCY.





THIS IS A C.A.D. GENERATED DRAWING DO NOT MAKE MANUAL REVISIONS TO MASTER.



2W2 / 2WK2

3W3 / 3WK3

5W1 Male/Female

7W2 Male/Female

11W1 Male/Female

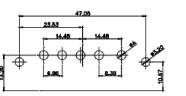
24W7 Male/Female



ISSUE NUMBER

 $\overline{(1)}$



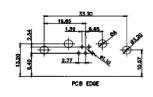


PCB EDGE

8W8 Male



PCB EDGE

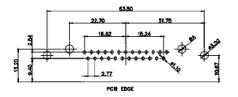


POB EDGE

2.77 PCB EDGE

27W2 Male/Female

21W4 Male/Female

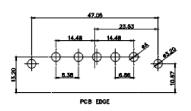


21W1 Male/Female

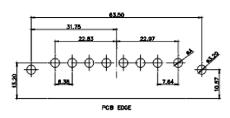


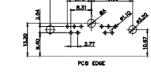
| | COMBINATION D-SUB | | SW REFERENCE NO.: 629 COMBO ASSEMBLY | | | |
|--------------------------------------|--|----------------------|--------------------------------------|-------|--|--|
| COMBINATION | | | DATE: JAN. 01/20 |)19 | | |
| | | | DATE: | DATE: | | |
| EDAC INC | THESE DRAWINGS AND SPECIFICATIONS ARE THE PROPERTY OF EDAC INC.,AND SHALL NOT BE REPRODUCED,OR COPIED OR USED AS THE BASIS FOR THE MANUFACTURE OR SALE OF APPARATUS WITHOUT WRITTEN PERMISSION. | SCALE: N.T.S | SHEET 3 OF | 4 | | |
| TORONTO, ONTARIO | | DRAWING NUMBER: 629- | 47W1640-5TD | ISSUE | | |
| YOUR CONNECTION TO QUALITY & SERVICE | | PART NUMBER: 629- | 47W1640-5TD | 1 | | |

5W5 Female



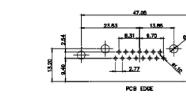
8W8 Female



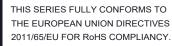


17W2 Male/Female





COMPLIANT





THIS IS A C.A.D. GENERATED DRAWING TOLERANCE UNLESS OTHERWISE SPECIFIED DO NOT MAKE MANUAL REVISIONS TO MASTER.







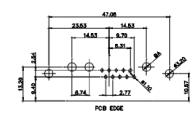






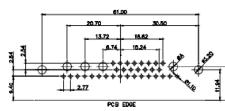


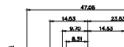
13W3 Male





25W3 Male





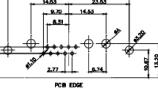
24.77

23.3

PCB EDGE

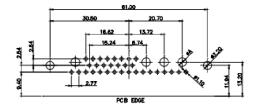
15.50

2.77



31.75

36W4 Female



13W6 Male





0.50

2.77

22,16

20.78

20.70

13.72

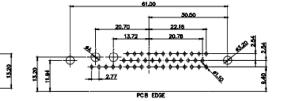
PCB EDGE



13W3 Female

.X ±0.25 .XX ±0.13 .XXX ±0.05

43W2 Female





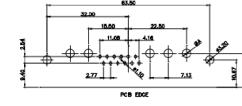
COMPLIANT

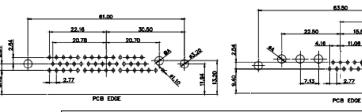


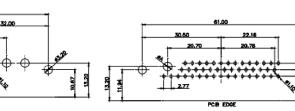












| | | SW REFERENCE NO.: 629 COMBO ASSEMBLY | | | |
|---|--|--|---------------------------------|------------|-------|
| | COMBINATION | DRAWN: C.B | DATE: JAN. 01/20 | 19 | |
| | | | CHECKED: | DATE: | |
| THIS SERIES FULLY CONFORMS TO THE EUROPEAN UNION DIRECTIVES 2011/65/EU FOR RoHS COMPLIANCY. | EDAC INC TORONTO, ONTARIO CANADA YOUR CONNECTION TO QUALITY & SERVICE | THESE DRAWINGS AND SPECIFICATIONS ARE THE PROPERTY OF EDAC INC.,AND SHALL NOT BE REPRODUCED,OR COPIED OR USED AS THE BASIS FOR THE MANUFACTURE OR SALE OF APPARATUS WITHOUT WRITTEN PERMISSION. | SCALE: N.T.S | SHEET 4 OF | 4 |
| | | | DRAWING NUMBER: 629-47W1640-5TD | | ISSUE |
| | | | PART NUMBER: 629-47W | 1640-5TD | 1 |