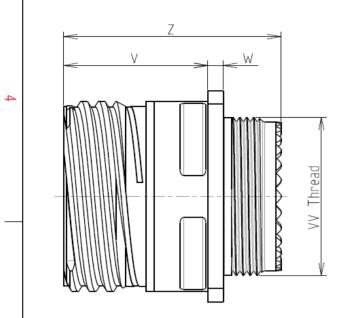
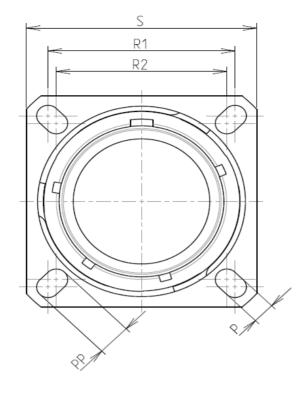
T	D D	I TI	i m	O







LAYOUT SHOWN AS

Keying Shown as example

CHARACTERISTICS

-Salt Spray

BASIC SERIES:

SHELL SIZE : 17

SHELL TYPE : Square Flange Receptacle

PLATING : X = Without Plating

Н

CONTACT TYPE : Standard Crimp Contact

-Mass

ယ

 \sim

-Standard : Based on MIL-DTL-38999 Series III

-Shell Material	: Composite		
-Shell Plating	: Without Plating		
-Insulator	: Thermoplastic		
-Contacts	: Copper Alloy		
-Seals & Grommet	: Silicon Elastomer		
-Contact Plating	: Gold over copper Alloy $0.8 \mu m$ minimum		
-Durability	: 500 Mating cycles		
-Delivered with Souriau contacts and Accessories			
-Temperature Range	: -65°C to +175°C		

: 2000 hours

: 32.8 g ± 10%

8D 0

G

17

Х

06

S

F

Е

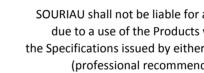
Connector dimension				
Dim	Nominal			
Р	3.25±0.2			
PP	4.93±0.2			
R1	26.97			
R2	24.61			
S	33.3±0.3			
V	20.83+0/-1.25			
W	2.1/2.5			
Z	31.5 Max			
VV THREAD	M25x1-6g			


ORIENTATION : E

CONTACT LAYOUT : 17-06

CONTACT TYPE : SOCKET(500 Matings)

Е





					1	
	σ		A			
					4	
S EXA	MPLE				3	
any non-conformity or damage which does not comply with or of the Parties or by a third party adation, technical notice.)						
R	ry Jurisdiction & Control List Not Listed X06SE					
		CUSTOM	ER DRAWING	MOD N°		
ite l	ite Receptacle 8D series					
ar	NPRDS / PROJECT 859				1	
	.COM This document is the property of SOURIAU it must not be reproduced or communicated without permission					
			SHEET 1/2			
-	В		А		J	

