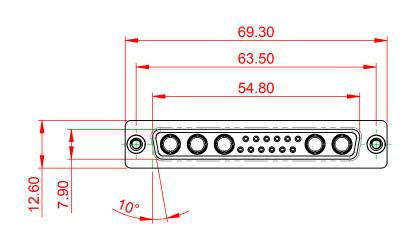
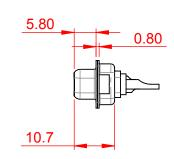


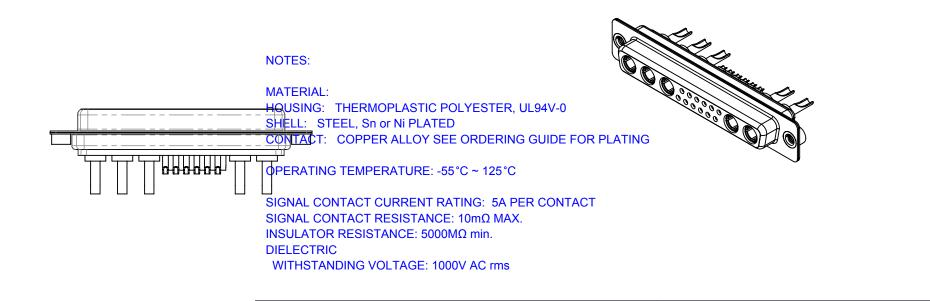
THIS IS A C.A.D. GENERATED DRAWING DO NOT MAKE MANUAL REVISIONS TO MASTER.

ISSUE NUMBER ORIGINAL

(1)



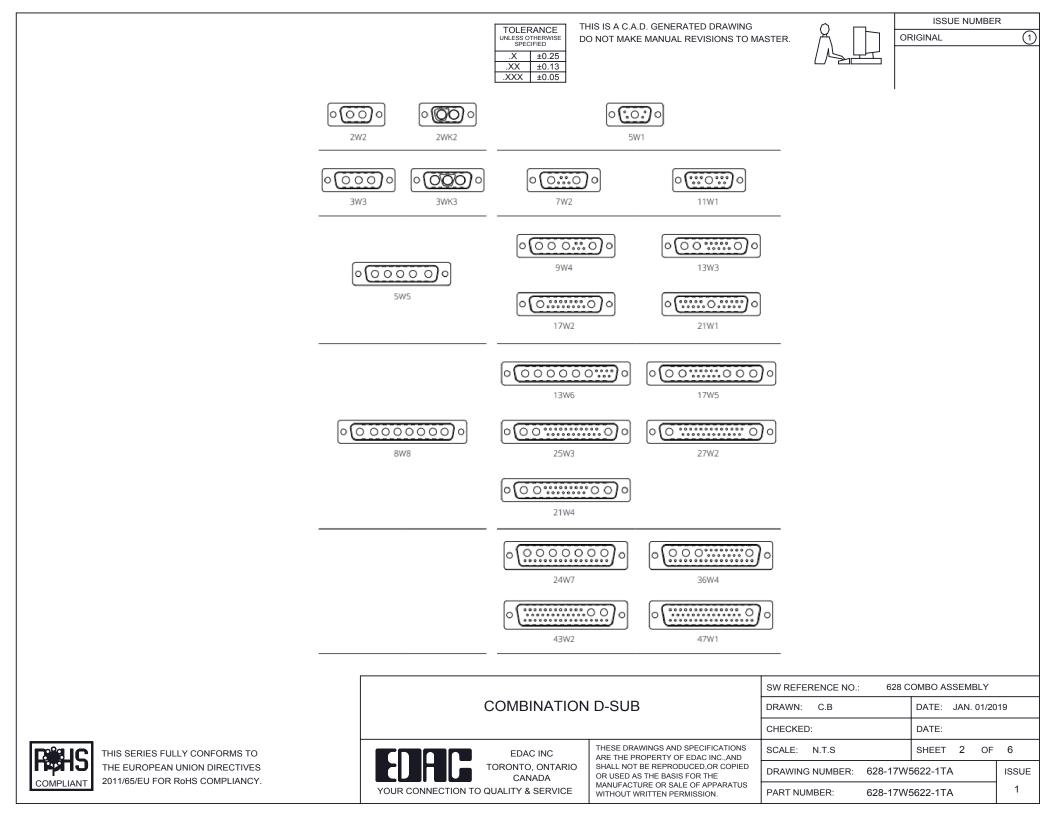




			SW REFERENCE NO.: 628 COMBO ASSEMBLY			
	COMBINATION	D-SUB	DRAWN: C.B	DATE: JAN. 01/20	19	
			CHECKED:	DATE:		
	EDAC INC	THESE DRAWINGS AND SPECIFICATIONS ARE THE PROPERTY OF EDAC INC.,AND	SCALE: (IN C.A.D. 1:1)	SHEET 1 OF	4	
	EDAC INC TORONTO, ONTARIO CANADA AMANUFACT	SHALL NOT BE REPRODUCED, OR COPIED OR USED AS THE BASIS FOR THE MANUFACTURE OR SALE OF APPARATUS WITHOUT WRITTEN PERMISSION.	DRAWING NUMBER: 628-17W5622-1TA		ISSUE	
			PART NUMBER: 628-17W	5622-1TA	1	



THIS SERIES FULLY CONFORMS TO THE EUROPEAN UNION DIRECTIVES 2011/65/EU FOR RoHS COMPLIANCY.



THIS IS A C.A.D. GENERATED DRAWING TOLERANCE UNLESS OTHERWISE SPECIFIED DO NOT MAKE MANUAL REVISIONS TO MASTER. .X ±0.25 .XX ±0.13 .XXX ±0.05



(1)

2W2 / 2WK2

5W5 Male

5W5 Female

3W3 / 3WK3

5W1 Male/Female

7W2 Male/Female





21W4 Male/Female



W2 Male/Female



W1 Male/Female

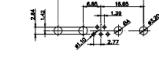


		11W1 Ma	ale/Female		27W
23.53 14.48 0 00 14.48 14.48 0 00 0 00 0 00 0 00 0 00 0 00 0 00 0	8W8 Female $5/\phi A$	17W2 Ma	33.30 9.70		21W
10A / 2.2 20A / 3.3 30A / 3.7 40A / 4.2		H 2	47.05 23.55 13.85 		
	CON	COMBINATION D-SUB			C.B
		CHECKED:			
FULLY CONFORMS TO		EDAC INC AR	ESE DRAWINGS AND SPECIFICATIONS E THE PROPERTY OF EDAC INC.,AND	SCALE:	N.T.S
EAN UNION DIRECTIVES		CANADA OR	OR USED AS THE BASIS FOR THE		S NUMB
	YOUR CONNECTION TO QUALI	TY & SERVICE	NUFACTURE OR SALE OF APPARATUS	PART NUI	MBER



THIS SERIES FI THE EUROPEA 2011/65/EU FOR RoHS COMPLIANCY.

SW REFERENCE NO.: 628 COMBO ASSEMBLY			
DRAWN: C.B	DATE: JAN. 01/2019		
CHECKED:	DATE:		
SCALE: N.T.S	SHEET 3 OF 4		
DRAWING NUMBER: 628-17W5622-1TA			
PART NUMBER: 628-17W	5622-1TA ¹		



WITHOUT WRITTEN PERMISSION.



47.0/

47.05

23.53



THIS IS A C.A.D. GENERATED DRAWING TOLERANCE UNLESS OTHERWISE SPECIFIED DO NOT MAKE MANUAL REVISIONS TO MASTER. .X ±0.25





9W4 Male



25W3 Male



47.02 23.53 14.51 9.70 7.79 김 영



36W4 Female



13W3 Male





20.70 30.50 13.72 16.62 김 의





13W6 Male



43W2 Male

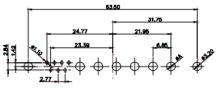




.XX ±0.13 .XXX ±0.05

9W4 Female

13W3 Female



43W2 Female

47W1 Female

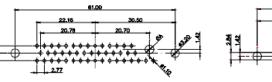


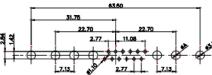
17W5 Male

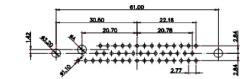
COMPLIANT











	SW REFERENCE NO.: 628 COME				OMBO ASSEMBLY	
	COMBINATION	DRAWN: C.B	DATE: JAN. 01/20)19		
			CHECKED:	DATE:		
THIS SERIES FULLY CONFORMS TO	EDAC INC	THESE DRAWINGS AND SPECIFICATIONS ARE THE PROPERTY OF EDAC INC.,AND SHALL NOT BE REPRODUCED,OR COPIED OR USED AS THE BASIS FOR THE MANUFACTURE OR SALE OF APPARATUS WITHOUT WRITTEN PERMISSION.	SCALE: N.T.S	SHEET 4 OF	4	
THE EUROPEAN UNION DIRECTIVES 2011/65/EU FOR RoHS COMPLIANCY.	YOUR CONNECTION TO QUALITY & SERVICE		DRAWING NUMBER: 628-17W5622-1TA		ISSUE	
			PART NUMBER: 628-17W	5622-1TA	1	



