

# EEF.0B.306.CLV

# SUMMARY

#### # Wires

Low voltage



Download

Catalog

Request a quote PCB Eagle Pattern PCB Altium Pattern PCB KiCad Pattern Image is for illustrative purpose only

| Series           | OB                   |  |  |  |  |
|------------------|----------------------|--|--|--|--|
| Termination type | Female print 90° PCB |  |  |  |  |
| IP rating        | 50                   |  |  |  |  |
| AWG wire size    | 34.00 - 28.00        |  |  |  |  |
| Cable Ø          | 0.00 - 0.00 mm       |  |  |  |  |
| Status           | active               |  |  |  |  |
| Matching parts   | FGF.0B.306.CLAD52    |  |  |  |  |

6

# TECHNICAL DETAILS

### **Mechanics**

| Shell Style/Model | EE*: Fixed receptacle, nut fixing with elbow contacts for printed circuit(back panel mounting)                                |
|-------------------|---|
| Keying            | 2 keys (beta=155, plug: male contacts, receptacle: female contacts)   |
| Housing Material  | Brass (chrome plated [SAE AMS 2460]) shell and collet nut, nickel plated [SAE AMS QQ N 290] brass latch sleeve and mid pieces |
| Weight            | 5.68 g  |
| Performance       |   |
| Configuration     | 0B.306 : 6 Low Voltage  |
| Insulator         | L: PEEK (UL 94 / V-0/1.5)   |
| Rated Current     |   |

### **Specifications**

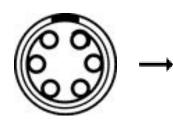
Contact Type: Print (elbow) Contact Dia.: 0.5 mm (0.02in) R (max): 8.7 mOhm Vtest (contact-shell): 650 V (AC), 920 V (DC) Vtest (contact-contact): 850 V (AC), 1200 V (DC)

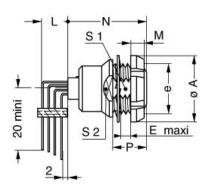
## Others

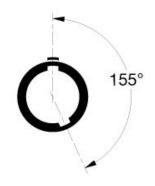
LEMO products and services are provided "as is". LEMO makes no warranties or representations with regard to LEMO product & services or use of them, express, implied or statutory, including for accuracy, completeness, or security. The user is fully responsible for his products and applications using LEMO components.

Endurance (Shell): 5000 Temp (min / max): -55°C / +250°C Humidity (max): <=95% [at 60 deg C /140 F] Vibration: 15 g [10 Hz - 2000 Hz] Shock Resistance: 100 g [ 6 ms] Climatical Category: 50/175/21 Shielding (min): 75 dB (10 MHz) Shielding (min): 40 dB (1 GHz) Salt Spray Corrosion: >1000 hr

## DRAWINGS







#### Dimensions

|     | А    | В    | E    | L    | Μ    | N    | Р    | S1   | S2   | e      |
|-----|------|------|------|------|------|------|------|------|------|--------|
| mm. | 12   | 12.5 | 2.4  | 20.7 | 2.5  | 16.3 | 6.3  | 8.2  | 9    | M9x0.6 |
| in. | 0,47 | 0,49 | 0,09 | 0,81 | 0,10 | 0,64 | 0,25 | 0,32 | 0,35 |        |

## **RECOMMENDED BY LEMO**

#### Tools

Spanner wrench:

Socket for torque wrench DCM.0S.M09.4

LEMO products and services are provided "as is". LEMO makes no warranties or representations with regard to LEMO product & services or use of them, express, implied or statutory, including for accuracy, completeness, or security. The user is fully responsible for his products and applications using LEMO components.

LEMO products and services are provided "as is". LEMO makes no warranties or representations with regard to LEMO product & services or use of them, express, implied or statutory, including for accuracy, completeness, or security. The user is fully responsible for his products and applications using LEMO components.