
Mounting Option

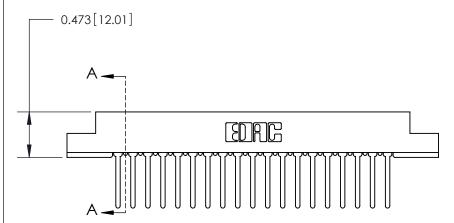
.128 (3.25) Dia. Mounting Holes

Contact Detail

Wire Wrap .046x.013(1.17x0.33) - Tail LG=.520(13.21)

.156 [3.96] Contact Spacing x .200 [5.08] Row Spacing





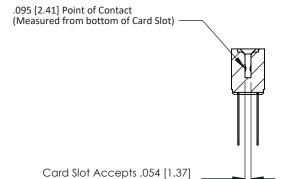
THIS IS A C.A.D. GENERATED DRAWING



ISSUE NUMBER

ORIGINAL

SECTION A-A



to .070 [1.78] Thick P.C. Board

807/857 Series High Temp Card Edge Connector Part Number: 857-038-542-202

YOUR CONNECTION T

EDAC INC TORONTO, ONTARIO CANADA

THESE DRAWINGS AND SPECIFICATIONS
ARE THE PROPERTY OF EDAC INC.,AND
SHALL NOT BE REPRODUCED,OR COPIE
OR USED AS THE BASIS FOR THE
MANUFACTURE OR SALE OF APPARATUS
WITHOUT WRITTEN PERMISSION.

DRAWN: J.LEE DATE: AUG. 11/09

CHECKED: DATE:

SCALE: NTS SHEET 1 OF 2

DRAWING NUMBER ISSUE

807 ENG MASTER

YOUR CONNECTION TO QUALITY & SERVICE WITHOUT WRITTEN PERMISSION.

807 Assembly

See Accompanying Page for:
Contact Bend Details

