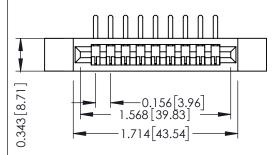
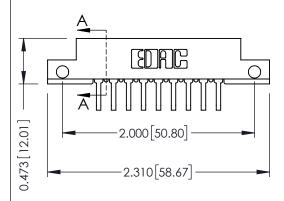
Mounting Option Contact Detail

.128 (3.25) Dia. Side Mounting Holes 90 Degree Bend (Code 522 and 540 Contacts)
.156 [3.96] Contact Spacing x .200 [5.08] Row Spacing

THIS IS A C.A.D. GENERATED DRAWING DO NOT MAKE MANUAL REVISIONS TO MA

ORIGINAL

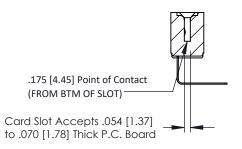




See Accompanying Pages for:

- Contact Bend Details
- Mounting Options

SECTION A-A



307 / 357 Card Edge Connector Part Number: 357-009-558-112				
	EDAC INC TORONTO, ONTARIO CANADA	THESE DRAWINGS AND SPECIFICATION ARE THE PROPERTY OF EDAC INC. SHALL NOT BE REPRODUCED,OR C OR USED AS THE BASIS FOR THE		

YOUR CONNECTION TO QUALITY & SERVICE WITHOUT WRITTEN PERMISSION.

	ACAD REFERENCE NO	. 307 ENG MASTER
	DRAWN: J.LEE	DATE: AUG. 11/09
	CHECKED:	DATE:
) ED	SCALE: NTS	SHEET 1 OF 3
	DRAWING NUMBER	ISSUE
6	307 Assembly	1



