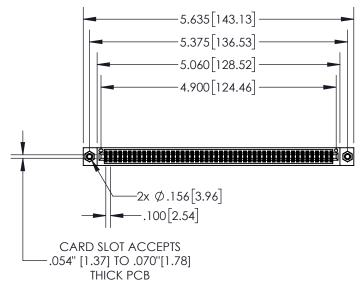
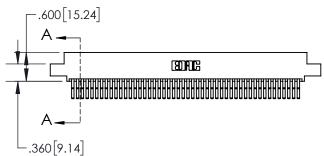
Contact Dimensions:

560-Extender Board Bend (Code 523 Contacts) See Sheet 2 for Contact Code 555, 556, 558, 559, 560 Dimensions





845/895 SERIES HIGH TEMP CARD EDGE CONNECTOR PART NUMBER: 895-096-560-508

YOUR CONNECTION TO QUALITY & SERVICE

ACAD REFERENCE NO. 845-ENG-MASTER DRAWN: R.STA.MONICA DATE:MAY.16/2017 1:2 SHEET 1 OF 2

-.200 [5.08]

.330[8.38] **CARD SLOT**

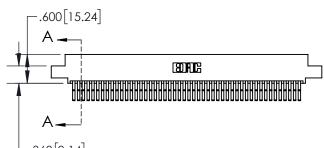
.370 [9.40]

SECTION A-A

.160 4.06 POINT OF CONTACT 1

845-ENG-MASTER

-5.635[143.13] -5.375[136.53] -5.060[128.52] -4.900[124.46]	
2x Ø.156[3.96]	
CARD SLOT ACCEPTS054" [1.37] TO .070"[1.78] THICK PCB	



INSULATOR MATERIAL: THERMOPLASTIC, UL 94V-0

CONTACT MATERIAL; COPPER TIN ALLOY CONTACT PLATING: GOLD ON THE MATING AREA, TIN PLATING ON THE CONTACT TAILS, NICKEL UNDERPLATE







- INSULATOR MATERIAL: THERMOPLASTIC POLYESTER, UL 94V-0 DAP MATERIAL AVAILABLE UPON REQUEST
- CONTACT MATERIAL; COPPER ALLOY

CONTACT PLATING: GOLD ON THE MATING AREA, TIN PLATING ON THE CONTACT TAILS, NICKEL UNDERPLATE

845/895 SERIES HIGH TEMP CARD EDGE CONNECTOR CONTACT CODE 555,556,558,559,560 DIMENSIONS

YOUR CONNECTION TO QUALITY & SERVICE

	ACAD REFERENCE NO	. 845-ENG-MASTER
	DRAWN: R.STA.MONICA	DATE:MAY.16/2017
	CHECKED:	DATE:
	SCALE: 1:1	SHEET 2 OF 2
D	DRAWING NUMBER	ISSUE

845-ENG-MASTER