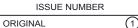
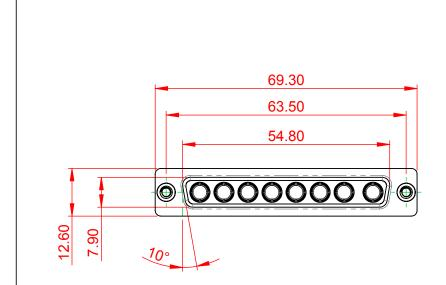
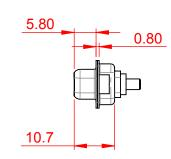


THIS IS A C.A.D. GENERATED DRAWING DO NOT MAKE MANUAL REVISIONS TO MASTER.





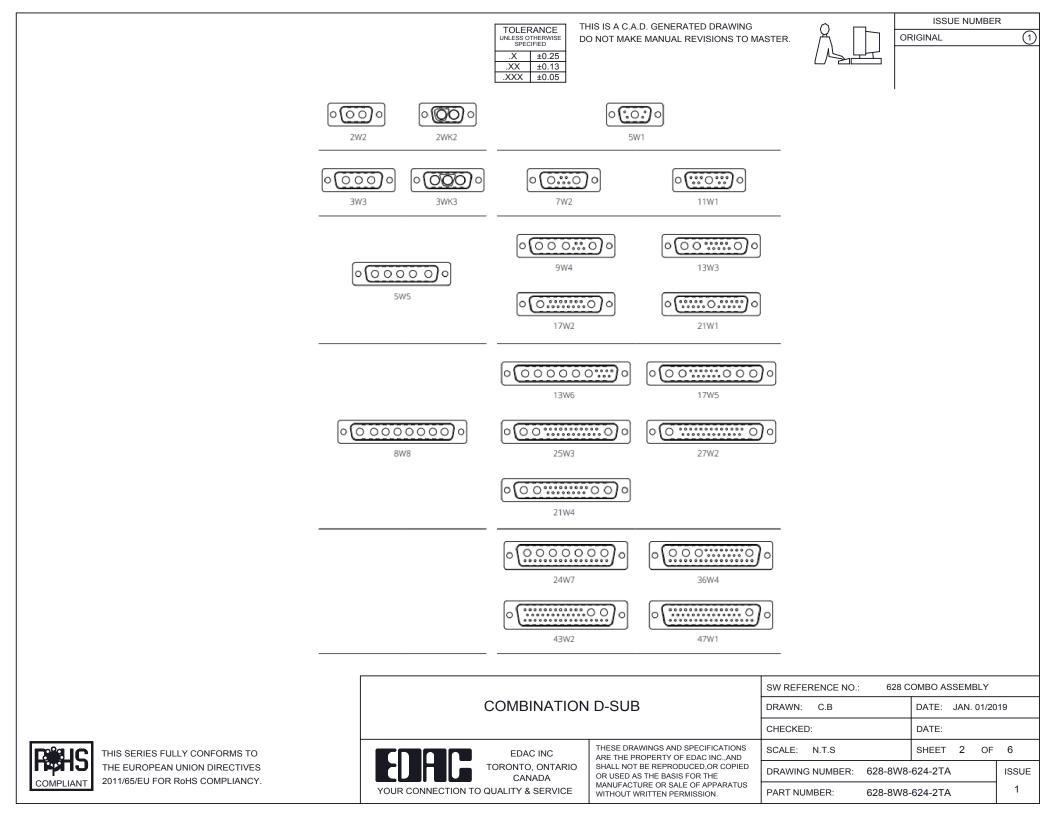


THE EUROPEAN UNION DIRECTIVES 2011/65/EU FOR RoHS COMPLIANCY. COMPLIANT

	EDAC INC TORONTO, ONTARIO CANADA
YOUR CONNECTION T	O QUALITY & SERVICE

SHALL NOT BE REPRODUCED, OR COPIED OR USED AS THE BASIS FOR THE MANUFACTURE OR SALE OF APPARATUS WITHOUT WRITTEN PERMISSION.

DRAWN: C.B	DATE: JAN. 01/2019
CHECKED:	DATE:
SCALE: (IN C.A.D. 1:1)	SHEET 1 OF 4
DRAWING NUMBER: 628-8W8	-624-2TA ISSUE
PART NUMBER: 628-8W8	-624-2TA 1
	·



THIS IS A C.A.D. GENERATED DRAWING TOLERANCE UNLESS OTHERWISE SPECIFIED DO NOT MAKE MANUAL REVISIONS TO MASTER. .X ±0.25 .XX ±0.13 .XXX ±0.05





5W5 Male

5W5 Female

23.53

3W3 / 3WK3

8W8 Male

5W1 Male/Female

7W2 Male/Female





(1)

21W4 Male/Female



ale/Female

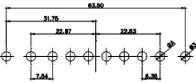


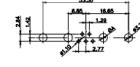
lale/Female

16.6

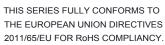
	$\begin{array}{c} 55.20 \\ \hline 51.75 \\ \hline 22.87 \\ \hline 22.87 \\ \hline 22.64 \\ \hline 2.64 \\ \hline 6 \\ \hline $	an Bara		
		11W	1 Male/Female	27W2 M
	8W8 Female			r
200 23.03 14.48 0 0 0 0 0 0 0 0 0 0 0 0 0 0 0 0 0 0 0	$\begin{array}{c} 53.50 \\ \hline \\ 31.75 \\ \hline \\ 22.83 \\ \hline \\ 0 \\ 0 \\ 0 \\ 0 \\ 0 \\ 0 \\ 0 \\ 0 \\ 0$	an gana		
+******	199991 +200	17W	2 Male/Female	21W1 M
CURRENT RATINO 10A / 2.2 20A / 3.3 30A / 3.7 40A / 4.2	G / ØA	ž		47 77
				SW REFERENCE NO.
COMBINATION D-SUB		DRAWN: C.B		
			1	CHECKED:
IES FULLY CONFORMS TO		EDAC INC	THESE DRAWINGS AND SPECIFICATIONS ARE THE PROPERTY OF EDAC INCAND	SCALE: N.T.S







COMPLIANT



	SW REFERENCE NO.: 628 COMBO ASSEMBLY			
COMBINATION D-SUB		DRAWN: C.B	DATE: JAN. 01/20	19
		CHECKED:	DATE:	
EDAC INC	THESE DRAWINGS AND SPECIFICATIONS ARE THE PROPERTY OF EDAC INC.,AND	SCALE: N.T.S	SHEET 3 OF	4
TORONTO, ONTARIO CANADA	SHALL NOT BE REPRODUCED, OR COPIED OR USED AS THE BASIS FOR THE	DRAWING NUMBER: 628-8W8	-624-2TA	ISSUE
YOUR CONNECTION TO QUALITY & SERVICE	MANUFACTURE OR SALE OF APPARATUS WITHOUT WRITTEN PERMISSION.	PART NUMBER: 628-8W8	-624-2TA	1

THIS IS A C.A.D. GENERATED DRAWING TOLERANCE UNLESS OTHERWISE SPECIFIED DO NOT MAKE MANUAL REVISIONS TO MASTER. .X ±0.25





9W4 Male



25W3 Male



47.02 23.53 14.51 9.70 7.79 김 영



36W4 Female



13W3 Male





20.70 30.50 13.72 16.62 김 원





13W6 Male



43W2 Male



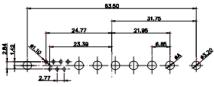


17W5 Female

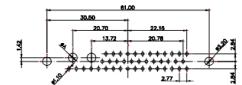
.XX ±0.13 .XXX ±0.05

9W4 Female

13W3 Female



43W2 Female

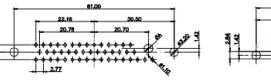


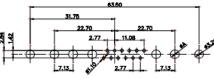
17W5 Male

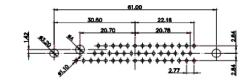
COMPLIANT





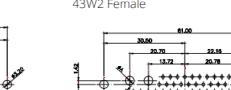






		SW REFERENCE NO.: 628 COMBO ASSEMBLY			
	COMBINATION D-SUB		DRAWN: C.B	DATE: JAN. 01/20	19
			CHECKED:	DATE:	
THE EUROPEAN UNION DIRECTIVES 2011/65/EU FOR RoHS COMPLIANCY.	EDAC INC	OR USED AS THE BASIS FOR THE MANUFACTURE OR SALE OF APPARATUS	SCALE: N.T.S	SHEET 4 OF	4
	TORONTO, ONTARIO CANADA		DRAWING NUMBER: 628-8008-624-21A		ISSUE
	YOUR CONNECTION TO QUALITY & SERVICE		PART NUMBER: 628-8W8	-624-2TA	1

13W6 Female



47W1 Female