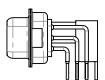


| TOLERANCE<br>UNLESS OTHERWISE<br>SPECIFIED |       |
|--|-------|
| .X   | ±0.25 |
| .XX  | ±0.13 |
| .XXX                                       | ±0.05 |

THIS IS A C.A.D. GENERATED DRAWING DO NOT MAKE MANUAL REVISIONS TO MASTER.



ISSUE NUMBER **ORIGINAL** 



## NOTES:

MATERIAL:

HOUSING: THERMOPLASTIC POLYESTER, UL94V-0

SHELL: STEEL, Sn or Ni PLATED

CONTACT: COPPER ALLOY SEE ORDERING GUIDE FOR PLATING

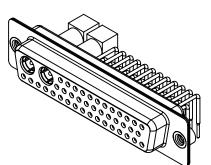
OPERATING TEMPERATURE: -55°C ~ 125°C



SIGNAL CONTACT RESISTANCE: 10mΩ MAX. INSULATOR RESISTANCE:  $5000M\Omega$  min.

**DIELECTRIC** 

WITHSTANDING VOLTAGE: 1000V AC rms



## **COMBINATION D-SUB**



EDAC INC TORONTO, ONTARIO CANADA

THESE DRAWINGS AND SPECIFICATIONS ARE THE PROPERTY OF EDAC INC..AND SHALL NOT BE REPRODUCED,OR COPIED OR USED AS THE BASIS FOR THE MANUFACTURE OR SALE OF APPARATUS WITHOUT WRITTEN PERMISSION.

| SW REFERENCE NO.: 630 C  | OMBO ASSEMBLY      |
|--------------------------|--------------------|
| DRAWN: C.B               | DATE: JAN. 01/2019 |
| CHECKED:                 | DATE:              |
| SCALE: (IN C.A.D. 1:1)   | SHEET 1 OF 4       |
| DRAWING NUMBER: 630-43W2 | 2240-7T2 ISSUE     |

PART NUMBER: 630-43W2240-7T2

TOLERANCE UNLESS OTHERWISE SPECIFIED

.X ±0.25 .XX ±0.13 .XXX ±0.05

THIS IS A C.A.D. GENERATED DRAWING DO NOT MAKE MANUAL REVISIONS TO MASTER.



ISSUE NUMBER (1) ORIGINAL

0000 2W2

(OO) 0 2WK2

o(::0:

5W1

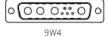
00000 3W3







00000 5W5





13W3





000000:::

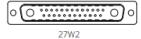


17W5





13W6





21W4









43W2

47W1

**COMBINATION D-SUB** 



EDAC INC TORONTO, ONTARIO CANADA

THESE DRAWINGS AND SPECIFICATIONS ARE THE PROPERTY OF EDAC INC..AND SHALL NOT BE REPRODUCED, OR COPIE OR USED AS THE BASIS FOR THE MANUFACTURE OR SALE OF APPARATUS WITHOUT WRITTEN PERMISSION.

|   | SW REFERENCE NO.: 630 0 | COMBO ASSEMBLY     |
|---|-------------------------|--------------------|
|   | DRAWN: C.B              | DATE: JAN. 01/2019 |
|   | CHECKED:                | DATE:              |
| S | SCALE: N.T.S            | SHEET 2 OF 6       |
| D | DRAWING NUMBER: 630-43W | 2240-7T2 ISSUE     |

630-43W2240-7T2

PART NUMBER:

TOLERANCE UNLESS OTHERWISE SPECIFIED .X ±0.25 .XX ±0.13

.XXX ±0.05

THIS IS A C.A.D. GENERATED DRAWING DO NOT MAKE MANUAL REVISIONS TO MASTER.



ISSUE NUMBER ORIGINAL

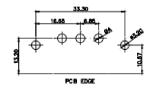
2W2 / 2WK2

3W3 / 3WK3

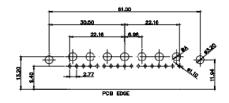
5W1 Male/Female

24W7 Male/Female



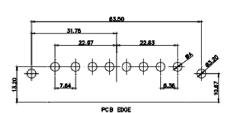




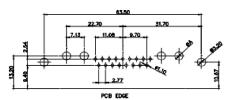


5W5 Male





7W2 Male/Female



11W1 Male/Female

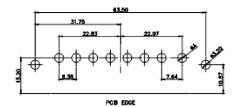
27W2 Male/Female


21W4 Male/Female



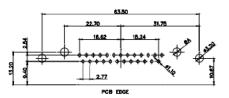


8W8 Female





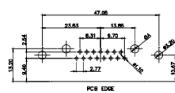
PCB EDGE

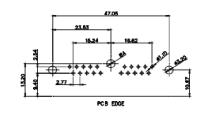


17W2 Male/Female

21W1 Male/Female







## **COMBINATION D-SUB**



THIS SERIES FULLY CONFORMS TO THE EUROPEAN UNION DIRECTIVES 2011/65/EU FOR RoHS COMPLIANCY.

40A / 4.2

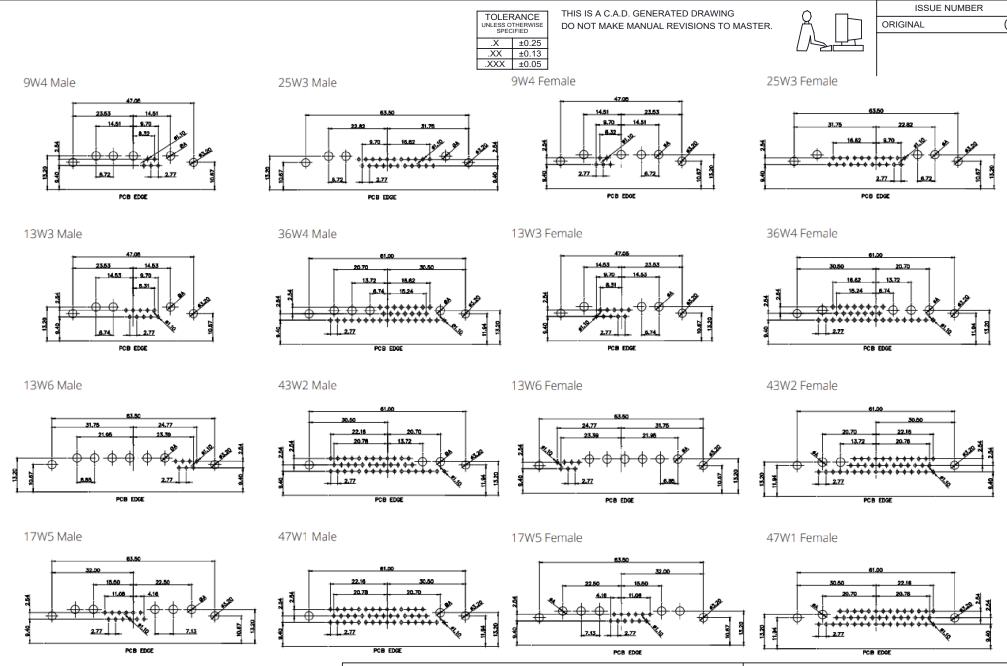


EDAC INC TORONTO, ONTARIO CANADA

THESE DRAWINGS AND SPECIFICATIONS ARE THE PROPERTY OF EDAC INC..AND SHALL NOT BE REPRODUCED,OR COPIED OR USED AS THE BASIS FOR THE MANUFACTURE OR SALE OF APPARATUS WITHOUT WRITTEN PERMISSION.

|                          | SW REFERENCE NO.: 630 COMBO ASSEMBLY |                    |
|--------------------------|--------------------------------------|--------------------|
|                          | DRAWN: C.B                           | DATE: JAN. 01/2019 |
|                          | CHECKED:                             | DATE:              |
|                          | SCALE: N.T.S                         | SHEET 3 OF 4       |
| DRAWING NUMBER: 630-43W2 |                                      | 2240-7T2           |

DRAWING NUMBER: 630-43002240-712 ISSUE PART NUMBER: 630-43W2240-7T2





THIS SERIES FULLY CONFORMS TO THE EUROPEAN UNION DIRECTIVES 2011/65/EU FOR RoHS COMPLIANCY.

## **COMBINATION D-SUB**



EDAC INC TORONTO, ONTARIO CANADA

THESE DRAWINGS AND SPECIFICATIONS ARE THE PROPERTY OF EDAC INC..AND SHALL NOT BE REPRODUCED,OR COPIED OR USED AS THE BASIS FOR THE MANUFACTURE OR SALE OF APPARATUS WITHOUT WRITTEN PERMISSION.

|                      | 14/00/10 770       |
|----------------------|--------------------|
| SCALE: N.T.S         | SHEET 4 OF 4       |
| CHECKED:             | DATE:              |
| DRAWN: C.B           | DATE: JAN. 01/2019 |
| SW REFERENCE NO.: 63 | 0 COMBO ASSEMBLY   |

DRAWING NUMBER: 630-43W2240-7T2 **ISSUE** 630-43W2240-7T2 PART NUMBER: