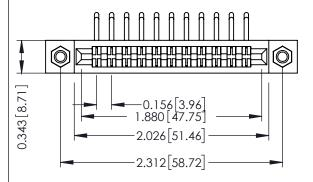
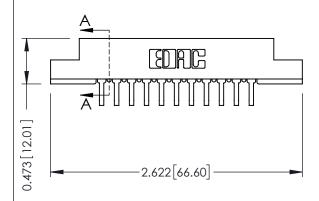
THIS IS A C.A.D. GENERATED DRAWING DO NOT MAKE MANUAL REVISIONS TO MASTER.



ISSUE NUMBER

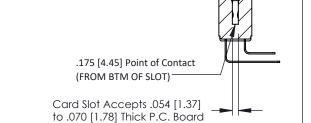
ORIGINAL





## **See Accompanying Pages for:**

- **Contact Bend Details**
- **Mounting Options**



307 / 357 Card Edge Connector Part Number: 357-011-459-107



**EDAC INC** TORONTO, ONTARIO CANADA

THESE DRAWINGS AND SPECIFICATIONS ARE THE PROPERTY OF EDAC INC., AND SHALL NOT BE REPRODUCED, OR COPIED OR USED AS THE BASIS FOR THE MANUFACTURE OR SALE OF APPARATUS WITHOUT WRITTEN PERMISSION.

ACAD REFERENCE NO. 307 ENG MASTER  DRAWN: J.LEE DATE: AUG. 11/09  CHECKED: DATE:  SCALE: NTS SHEET 1 OF 3  DRAWING NUMBER ISSUE  307 Assembly 1				
CHECKED: DATE:  SCALE: NTS SHEET 1 OF 3  DRAWING NUMBER ISSUE		ACAD REFERENCE NO.	307 ENG MASTER	
SCALE: NTS SHEET 1 OF 3  DRAWING NUMBER ISSUE		DRAWN: J.LEE	DATE: AUG. 11/09	
DRAWING NUMBER ISSUE		CHECKED:	DATE:	
		SCALE: NTS	SHEET	OF 3
307 Assembly 1		DRAWING NUMBER		ISSUE
		307 Assembly		1

SECTION A-A



