Mounting Option Contact Detail

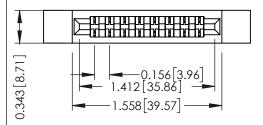
.128 (3.25) Dia. Side Mounting Holes Wire Hole .089x.014(2.29x0.36) - Tail LG=.213(5.41) .156 [3.96] Contact Spacing x .200 [5.08] Row Spacing

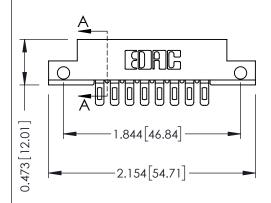
THIS IS A C.A.D. GENERATED DRAWING DO NOT MAKE MANUAL REVISIONS TO MAS



1330E NUMBER

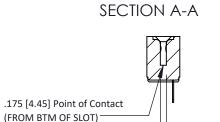
ORIGINAL





## **See Accompanying Pages for:**

- Contact Bend Details
- Mounting Options



J.LEE

307 Assembly

NTS

307 ENG MASTER
DATE: AUG. 11/09

SHEET 1 OF 3

Card Slot Accepts .054 [1.37] to .070 [1.78] Thick P.C. Board

307 / 357 Card Edge Connector Part Number: 357-008-501-112			ACAD F
			DRAWN:
			CHECK
	EDAC INC	THESE DRAWINGS AND SPECIFICATIONS ARE THE PROPERTY OF EDAG INC.,AND SHALL NOT BE REPRODUCED,OR COPIED OR USED AS THE BASIS FOR THE	SCALE:
	TORONTO, ONTARIO CANADA		DRAWIN
OUR CONNECTION TO	QUALITY & SERVICE	MANUFACTURE OR SALE OF APPARATUS WITHOUT WRITTEN PERMISSION	



