SIEMENS

Data sheet

3VA5160-4EC36-1AA0



circuit breaker 3VA5 UL frame 125 breaking capacity class S 25kA @ 480 V 3-pole, line protection TM230, FTAM, In=60A overload protection Ir=60A fixed short-circuit protection Ii=5...10 x In UL489 SB (naval), 50 deg. cel. cable connection on both sides

Model	
product brand name	SENTRON
product designation	Molded-case circuit breaker
product designation / according to UL file	SEAM
Product version	System protection
design of the load switch / according to UL 489 / Heating, Air Conditioning, and Refrigeration circuit breaker (HACR Type)	Yes
design of the load switch / according to UL 489 / High- Intensity-Discharge circuit breaker (HID Type)	No
design of the load switch / according to UL 489 / Switching Duty circuit breaker (SWD Type)	No
design of the overcurrent release	TM230
protection function of the overcurrent release	LI
number of poles	3
General technical data	
operating voltage / at AC / rated value	690 V
power loss [W] / maximum	15.4 W
Active power loss / for rated value of the current / at AC / in hot operating state / per pole	5.13 W
mechanical service life (switching cycles) / typical	20 000
Electrical endurance (switching cycles) / at AC-1 / at 380/415 V 50/60 Hz	8 000
Electrical endurance (switching cycles) / at AC-1 / at 690 V 50/60 Hz	4 000
electrical endurance (switching cycles) / at 480 V	8 000
electrical endurance (switching cycles) / at 600 V	4 000
Neutral conductors / upgradeable/retrofittable	No
ground-fault monitoring version	without
product function	
 communication function 	No
 other measurement function 	No
Net Weight	0.951 kg
Current	
marking / according to UL 489 / 100%-rated breaker	No
operational current	
• at 40 °C	60 A
● at 45 °C	59 A
● at 50 °C	58 A
● at 55 °C	57 A
● at 60 °C	56 A
• at 65 °C	55 A
• at 70 °C	54 A

Switching capacity according to IEC 60947	
switching capacity class of the circuit breaker	S
design of short-circuit protection	For switching power values in DC networks, see the 3VA molded case
	circuit breaker device manual; link to be found under Service & Support
	in the last chapter
Switching capacity according to UL 489	
breaking capacity current	
• at 240 V	65 kA
• at 480 V	25 kA
• at 600 Y/347 V	14 kA
Adjustable parameters	
product feature / for L-tripping / selectable characteristic function	No
type of value list setting current (Ir) / for L-tripping / with I2t characteristic	Fest
reference value setting current (Ir) / for L-tripping / with I2t characteristic	x In
set values setting current (Ir) / for L-tripping / with I2t characteristic	1
adjustable response factor setting current (Ir) / for L- tripping / with I2t characteristic / minimum	1
adjustable response factor setting current (Ir) / for L- tripping / with I2t characteristic / maximum	1
adjustable response value setting current (Ir) / of the L-trip / with I2t characteristic / minimum	60 A
adjustable response value setting current (Ir) / of the L-trip / with I2t characteristic / maximum	60 A
type of value list delay time (tr) / for L-tripping / with I2t characteristic	Fest
reference value delay time (tr) / for L-tripping / with I2t characteristic	S
set values delay time (tr) / for L-tripping / with I2t characteristic	1
adjustable response value delay time (tr) / for L-tripping / with I2t characteristic / minimum	1 s
adjustable response value delay time (tr) / for L-tripping / with I2t characteristic / maximum	1 s
product feature / for S-tripping / independent of direction / selectable characteristic function	No
product feature / for I-tripping / can be switched on/off	No
design of I-trip / adjustable	Yes
reference value setting current (li) / for I-tripping	x ln
set values setting current (li) / for I-tripping	5;6;7;8;9;10
adjustable response factor setting current (li) / for l- tripping / minimum	5
adjustable response factor setting current (li) / for l- tripping / maximum	10
adjustable response value setting current (li) / for I-tripping / minimum	300 A
adjustable response value setting current (li) / for I-tripping / maximum	600 A
product feature / for G-tripping / selectable characteristic function	No
product feature / with neutral conductor protection / can be switched on/off	No
product feature / with neutral conductor protection / adjustable	Yes
type of value list setting current (InN) / for N-tripping	St
reference value setting current (InN) / for N-tripping	x In
adjustable absolute value setting current (InN) / for N- tripping / minimum	0 A
adjustable absolute value setting current (InN) / for N- tripping / maximum	0 A
tripping characteristic / of the lower tolerance band	AK_3VA5_1_60A_TM2_SuMuH_uT
tripping characteristic / of the upper tolerance band	AK_3VA5_1_60A_TM2_SuMuH_oT
let-through energy characteristic / at 240 V	DE_3VA5_1_60A_TM_line u starter_3u4p_240V
let-through energy characteristic / at 415 V	DE_3VA5_1_60A_TM_line u starter_3u4p_415V DE_3VA5_1_60A_TM_line u starter_3u4p_690V
let-through energy characteristic / at 690 V	

type of value list setting current (li) / for l-tripping tripping characteristic / of the let-through current	St DS_3VA5_1_60A_TM_line u starter_3u4p_240V
characteristic / at 240 V tripping characteristic / of the let-through current	DS_3VA5_1_60A_TM_line u starter_3u4p_415V
characteristic / at 415 V tripping characteristic / of the let-through current	DS_3VA5_1_60A_TM_line u starter_3u4p_690V
characteristic / at 690 V Adjustable response value current / lg min.	42 A
adjustable response value current / ig min. adjustable current response value current / of the cur dependent overload release / full-scale value	
Ground fault protection / tripping switchable / I2t=ON/	VOFF No
Mechanical Design	
product component	No
 undervoltage release voltage trigger 	No
trip indicator	No
	5.51 in
height [in]	140 mm
Height	
width [in]	3 in
Type of connectable conductor cross-section, round conductor terminal, stranded	
Width	76.2 mm
depth [in]	3.01 in
depth	76.5 mm
Connections	
arrangement of electrical connectors / for main currer circuit	ent Front connection
type of electrical connection / for main current circuit	circular conductor terminal on both sides
Auxiliary circuit	
number of CO contacts / for auxiliary contacts	0
Accessories	
product extension / optional / motor drive	Yes
Environmental conditions	
protection class IP / on the front	IP40
ambient temperature	25.80
during operation / minimum	-25 °C
during operation / maximum	70 °C
during storage / minimum	-40 °C
 during storage / maximum 	80 °C
Certificates	
certificate of suitability / as approval for NAVAL (no	
combat vessels) / supplement SB	Yes
General Product Approval	Yes
General Product Approval	
,	Yes Miscellaneous
General Product Approval	
General Product Approval	UL UL Miscellaneous
General Product Approval	
General Product Approval Confirmation ccc EMC Declaration of Conformity	UL UL Miscellaneous
General Product Approval Confirmation ccc EMC Declaration of Conformity	UL UL Miscellaneous
General Product Approval	Marine / Shipping Other
General Product Approval Confirmation Cccc EMC Declaration of Conformity Confirmation EMC	Marine / Shipping Other
General Product Approval Confirmation Cccc EMC Declaration of Conformity Confirmation EMC	Marine / Shipping Miscellaneous Miscellaneous
General Product Approval Confirmation Cccc EMC Declaration of Conformity Confirmation EMC	Marine / Shipping Miscellaneous Miscellaneous
General Product Approval Confirmation Cccc EMC Declaration of Conformity Confirmation EMC	Marine / Shipping Miscellaneous Miscellaneous
General Product Approval Confirmation EMC Declaration of Conformity EMC UKK EMC UKK	Marine / Shipping Miscellaneous Miscellaneous
General Product Approval Confirmation Cccc EMC Declaration of Conformity Confirmation EMC	$\underbrace{\operatorname{Wiscellaneous}}_{U_L} \qquad \underbrace{\operatorname{Wiscellaneous}}_{V_U} \qquad \underbrace{\operatorname{Wiscellaneous}}_{V_U} \qquad \underbrace{\operatorname{Wiscellaneous}}_{U_L} \underbrace{\operatorname{Wiscellaneous}}_{U_L} \underbrace{\operatorname{Wiscellaneous}}_{U_L} \underbrace{\operatorname{Wiscellaneous}}_{U_L} \underbrace{\operatorname{Wiscellaneous}}_{U_L} $

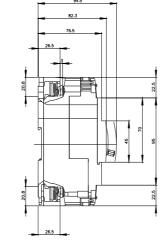
Service&Support (Manuals, Certificates, Characteristics, FAQs,...) https://support.industry.siemens.com/cs/ww/en/ps/3VA5160-4EC36-1AA0

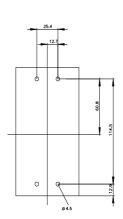
Image database (product images, 2D dimension drawings, 3D models, device circuit diagrams, ...) http://www.automation.siemens.com/bilddb/cax_en.aspx?mlfb=3VA5160-4EC36-1AA0

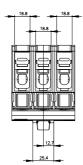
CAx-Online-Generator

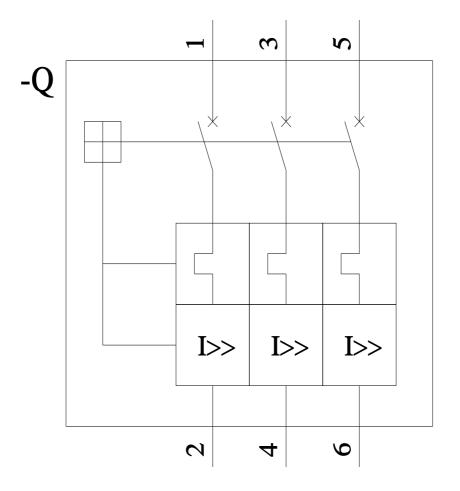
http://www.siemens.com/cax

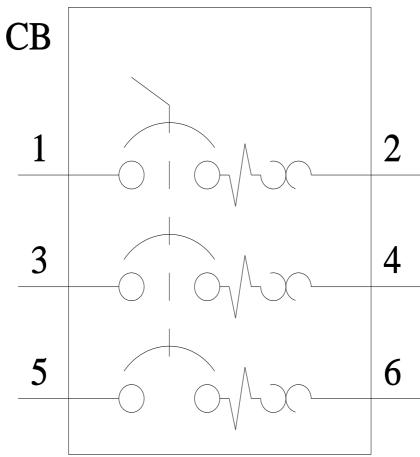
Tender specifications http://www.siemens.com/specifications











last modified:

7/15/2022 🖸