**Mounting Option** 

**Contact Detail** 

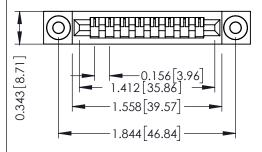
PC Tail .023x.013(0.58x0.33) - Tail LG=.213(5.41) .116 (2.95) I.D. Floating Eyelets

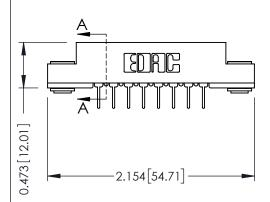
.156 [3.96] Contact Spacing x .200 [5.08] Row Spacing

THIS IS A C.A.D. GENERATED DRAWING DO NOT MAKE MANUAL REVISIONS TO MASTER.



ISSUE NUMBER 1 ORIGINAL



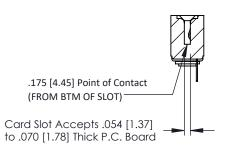


## **See Accompanying Pages for:**

- **Contact Bend Details**
- **Mounting Options**

SECTION A-A

307 ENG MASTER



ACAD REFERENCE NO.

307 / 357 Card Edge Connector				
Part Number: 307-008-431-103				
1 dil 110111bc1, 507-000-451-105				
	EDAC INC	THESE DRAWINGS AND SPECIFICATIONS		
	TORONTO, ONTARIO	ARE THE PROPERTY OF EDAC INC.,AND SHALL NOT BE REPRODUCED,OR COPIED		
	CANADA	OR USED AS THE BASIS FOR THE		

YOUR CONNECTION TO QUALITY & SERVICE

OR USED AS THE BASIS FOR THE MANUFACTURE OR SALE OF APPARATUS WITHOUT WRITTEN PERMISSION.

DRAWN: J.LEE	DATE: AUG. 11/09		
CHECKED:	DATE:		
SCALE: NTS	SHEET	OF 3	
DRAWING NUMBER		ISSUE	
307 Assembly		1	



