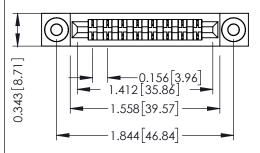
Mounting Option
.116 (2.95) I.D. Floating Eyelets

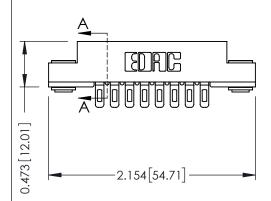
**Contact Detail** 

Wire Hole .089x.014(2.29x0.36) - Tail LG=.213(5.41) .156 [3.96] Contact Spacing x .200 [5.08] Row Spacing

THIS IS A C.A.D. GENERATED DRAWING DO NOT MAKE MANUAL REVISIONS TO MASTER.

ISSUE NUMBER
ORIGINAL 1

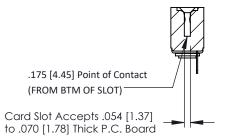




## **See Accompanying Pages for:**

- Contact Bend Details
- Mounting Options

## SECTION A-A



307 / 357 Card Edge Connector Part Number: 307-008-401-103		ACAD REFERENCE NO.
		DRAWN: J.LEE
Fan Number. 307-006-4	:01-103	CHECKED:
EDAC INC	THESE DRAWINGS AND SPECIFICATIONS ARE THE PROPERTY OF EDAC INC. AND	SCALE: NTS
TORONTO, ONT	TARIO SHALL NOT BE REPRODUCED, OR COPIED	DRAWING NUMBER

TORONTO, ONTARIO
CANADA
YOUR CONNECTION TO QUALITY & SERVICE

TORONTO, ONTARIO
SHALL NOT BE REPR
OR USED AS THE BA
MANUFACTURE OR S
WITHOUT WRITTEN F

THESE DRAWINGS AND SPECIFICATIONS ARE THE PROPERTY OF EDAC INC.,AND SHALL NOT BE REPRODUCED,OR COPIED OR USED AS THE BASIS FOR THE MANUFACTURE OR SALE OF APPARATUS WITHOUT WRITTEN PERMISSION.

ACAD REFERENCE NO.	307 ENG MASTER	
DRAWN: J.LEE	DATE: AUG. 11/09	
CHECKED:	DATE:	
SCALE: NTS	SHEET	1 <b>OF</b> 3
DRAWING NUMBER		ISSUE
307 Assembly		1



