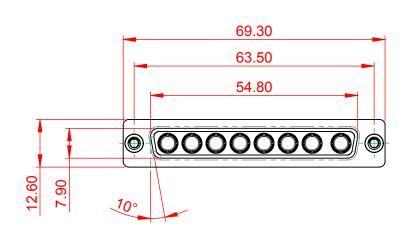


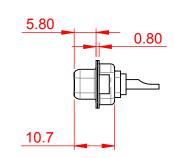
THIS IS A C.A.D. GENERATED DRAWING DO NOT MAKE MANUAL REVISIONS TO MASTER.

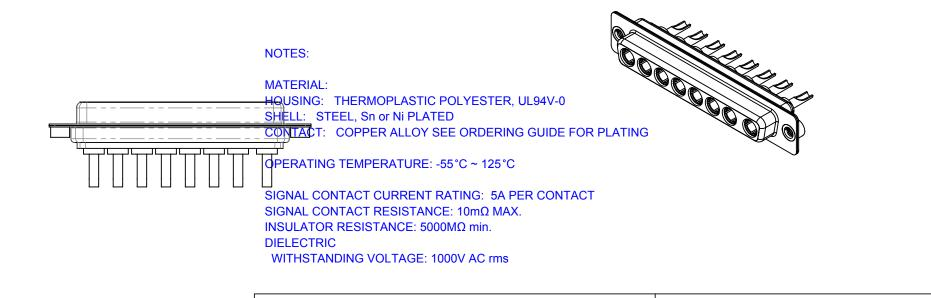


(1)

ORIGINAL



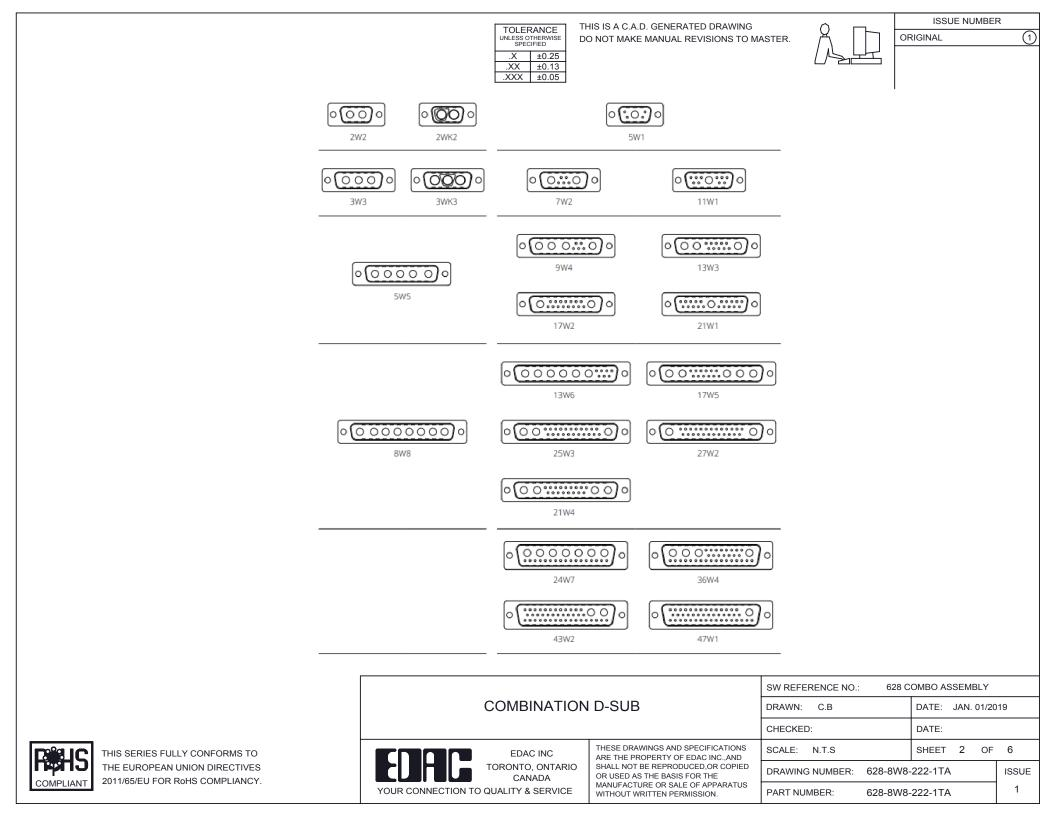




				SW REFERENCE NO.: 628 COMBO ASSEMBLY				
C			DRAWN: C	С.В	DATE: JAN.	01/20	19	
			CHECKED:		DATE:			
	EDAC INC	THESE DRAWINGS AND SPECIFICATIONS ARE THE PROPERTY OF EDAC INC.,AND	SCALE: (IN	N C.A.D. 1:1)	SHEET 1	OF	4	
YOUR CONNECTION TO QUALITY & SERVICE	SHALL NOT BE REPRODUCED, OR COPIED OR USED AS THE BASIS FOR THE	DRAWING NU	JMBER: 628-8W8-	222-1TA		ISSUE		
	UALITY & SERVICE	ERVICE MANUFACTURE OR SALE OF APPARATUS WITHOUT WRITTEN PERMISSION.		ER: 628-8W8-	222-1TA		1	



THIS SERIES FULLY CONFORMS TO THE EUROPEAN UNION DIRECTIVES 2011/65/EU FOR RoHS COMPLIANCY.



THIS IS A C.A.D. GENERATED DRAWING TOLERANCE UNLESS OTHERWISE SPECIFIED DO NOT MAKE MANUAL REVISIONS TO MASTER. .X ±0.25 .XX ±0.13 .XXX ±0.05



(1)

2W2 / 2WK2

5W5 Male

5W5 Female

47.05

P

23.53

3W3 / 3WK3

8W8 Male

3.30

63.50

22.83

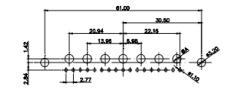
31.76

22.97

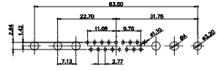


7W2 Male/Female

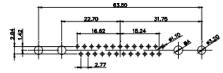




21W4 Male/Female



27W2 Male/Female



21W1 Male/Female

16.5

ISSUE

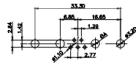
1

		6 ¹⁹⁰ 277		
	11W	1 Male/Female	2	
8W8 F	emale			
47.08 			1977	
CURRENT RATING / ϕ A	17W	2 Male/Female	2	
10A / 2.2 20A / 3.3 30A / 3.7 40A / 4.2	2	47.00 23.63 3.365 47.00 5.70 5.		
			SW REFEREN	
	COMBINATION	COMBINATION D-SUB		
			CHECKED:	
SERIES FULLY CONFORMS TO EUROPEAN UNION DIRECTIVES	EDAC INC TORONTO, ONTARIO	THESE DRAWINGS AND SPECIFICATIONS ARE THE PROPERTY OF EDAC INC.,AND SHALL NOT BE REPRODUCED,OR COPIED	SCALE: N.	
55/EU FOR RoHS COMPLIANCY.		OR USED AS THE BASIS FOR THE MANUFACTURE OR SALE OF APPARATUS	DRAWING NU	
	YOUR CONNECTION TO QUALITY & SERVICE	WITHOUT WRITTEN PERMISSION.	PART NUMBE	



THIS SE THE EU 2011/65

		SW REFERENCE NO.: 628 COMBO ASSEMBLY					
COMBINATION	D-SUB	DRAWN: C.B		DATE:	JAN. ()1/201	19
		CHECKED:		DATE:			
EDAC INC THESE DRAWINGS AND SPECIFICATIONS ARE THE PROPERTY OF EDAC INC. AND	SCALE: N.T.S		SHEET	3	OF	4	
TORONTO, ONTARIO CANADA	SHALL NOT BE REPRODUCED, OR COPIED OR USED AS THE BASIS FOR THE	DRAWING NUMBER:	628-8W8-	-222-1TA			ISS
UR CONNECTION TO QUALITY & SERVICE	MANUFACTURE OR SALE OF APPARATUS WITHOUT WRITTEN PERMISSION.	PART NUMBER:	628-8W8-	-222-1TA			1



 TOLERANCE
 THIS IS A C.A.D. GENERATED DRAWING

 UNLESS OTHERWISE
 DO NOT MAKE MANUAL REVISIONS TO MASTER.

 .X
 ±0.25





9W4 Male



25W3 Male



47.00 23.53 23.53 47.00 9.70 14.51 9.32 14.51 9.32 14.51 9.70 14.51 9.70 14.51 9.70 14.51 9.70 9.



36W4 Female



13W3 Male





51.00 30.50 13.72 16.62 5.74 15.24 1





13W6 Male



43W2 Male





17W5 Female

.XX ±0.13 .XXX ±0.05

9W4 Female

13W3 Female



43W2 Female

47W1 Female

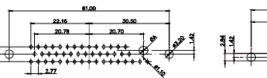


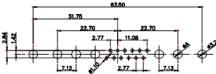
17W5 Male

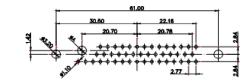
COMPLIANT











		SW REFERENCE NO.: 628 COMBO ASSEMBLY			
	COMBINATION	DRAWN: C.B	DATE: JAN. 01/20	19	
			CHECKED:	DATE:	
THIS SERIES FULLY CONFORMS TO THE EUROPEAN UNION DIRECTIVES 2011/65/EU FOR RoHS COMPLIANCY.	EDAC INC	THESE DRAWINGS AND SPECIFICATIONS ARE THE PROPERTY OF EDAC INC.,AND SHALL NOT BE REPRODUCED,OR COPIED OR USED AS THE BASIS FOR THE MANUFACTURE OR SALE OF APPARATUS WITHOUT WRITTEN PERMISSION.	SCALE: N.T.S	SHEET 4 OF	4
	TORONTO, ONTARIO CANADA		DRAWING NUMBER: 628-8W8-222-1TA		ISSUE
	YOUR CONNECTION TO QUALITY & SERVICE		PART NUMBER: 628-8W8	-222-1TA	1