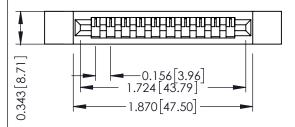
Mounting Option Contact Detail

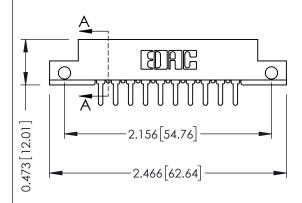
.128 (3.25) Dia. Side Mounting Holes PC Tail .046x.013(1.17x0.33) - Tail LG=.213(5.41)
.156 [3.96] Contact Spacing x .200 [5.08] Row Spacing

THIS IS A C.A.D. GENERATED DRAWING DO NOT MAKE MANUAL REVISIONS TO MAS

\_\_\_\_

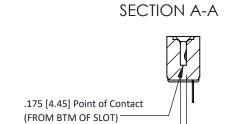
ORIGINAL





## **See Accompanying Pages for:**

- Contact Bend Details
- Mounting Options



J.LEE

307 Assembly

NTS

307 ENG MASTER
DATE: AUG. 11/09

SHEET 1 OF 3

Card Slot Accepts .054 [1.37] to .070 [1.78] Thick P.C. Board

| 307 / 357 Card Edge Connector<br>Part Number: 357-010-525-112 |                            |   | ACAD R  |
|---|----------------------------|---|---------|
|   |                            |   | DRAWN:  |
|   |                            |   | CHECKE  |
| EDNG  | EDAC INC                   | THESE DRAWINGS AND SPECIFICATIONS ARE THE PROPERTY OF EDAC INC.,AND SHALL NOT BE REPRODUCED,OR COPIED OR USED AS THE BASIS FOR THE MANUFACTURE OR SALE OF APPARATUS | SCALE:  |
|   | TORONTO, ONTARIO<br>CANADA |   | DRAWING |
| YOUR CONNECTION TO  | QUALITY & SERVICE          | WITHOUT WRITTEN PERMISSION.   | I       |



