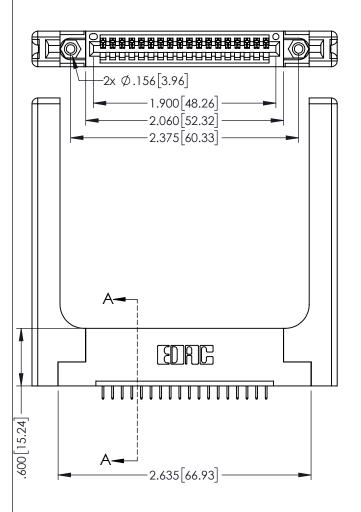
<u>Contact Dimensions:</u>
525-P.C. Tail .018 Sq.(0.46 Sq.) - Tail LG=.150(3.81)
.100 (2.54) Contact Spacing x .200 (5.08) Row Spacing

1



345/395 SERIES CARD EDGE CONNECTOR
PART NUMBER: 345-018-525-158

YOUR CONNECTION TO QUALITY & SERVICE

	DRAWN: I	r.sta.monica	DATE: <b>MA</b>	Y.16/2017
	CHECKED	):	DATE:	
	SCALE:	1:1	SHEET '	OF 2
)	DRAWING	NUMBER		ISSUE
	34	5-ENG-MASTER		1

ACAD REFERENCE NO. 345-ENG-MASTER

INSULATOR MATERIAL: THERMOPLASTIC PBT BLACK, UL 94V-0

CONTACT MATERIAL; COPPER TIN ALLOY

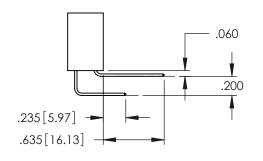
CONTACT PLATING: GOLD ON THE MATING AREA, TIN PLATING ON THE CONTACT TAILS, NICKEL UNDERPLATE

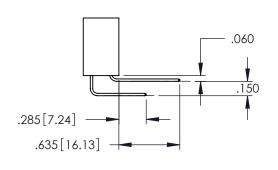
160[4.06] POINT OF CONTACT CARD SLOT

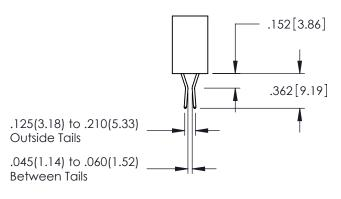
**SECTION A-A** 



.107 [2.72] .082 [2.08] .157 [4] .232 [5.89] .125(3.18) to .210(5.33) .125(3.18) to .210(5.33) Outside Tails Outside Tails .045(1.14) to .060(1.52) .045(1.14) to .060(1.52) Between Tails Between Tails **Contact Code 555 Contact Code 556** 







**Contact Code 558** 

## **Contact Code 559**

Contact Code 560

INSULATOR MATERIAL: THERMOPLASTIC POLYESTER, UL 94V-0 DAP MATERIAL AVAILABLE UPON REQUEST

CONTACT MATERIAL; COPPER ALLOY CONTACT PLATING: GOLD ON THE MATING AREA, TIN PLATING ON THE CONTACT TAILS, NICKEL UNDERPLATE

## 345/395 SERIES CARD EDGE CONNECTOR CONTACT CODE 555,556,558,559,560 DIMENSIONS

YOUR CONNECTION TO QUALITY & SERVICE

	ACAD REFERENCE NO. 345-ENG-MASTER			
:	DRAWN: R.STA.MONICA	DATE:MAY.16/2017		
J	CHECKED:	DATE:		
,	SCALE: 1:1	SHEET 2 OF 2		
ED	DRAWING NUMBER	ISSUE		

345-ENG-MASTER