Mounting Option
M3-0.5 Metric Threaded Inserts

Contact Detail

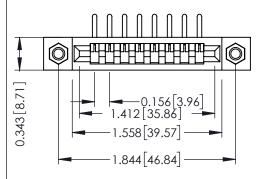
90 Degree Bend (Code 522 and 540 Contacts) .156 [3.96] Contact Spacing x .200 [5.08] Row Spacing THIS IS A C.A.D. GENERATED DRAWING DO NOT MAKE MANUAL REVISIONS TO MAS

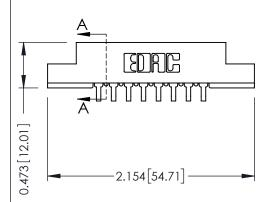
AD

1220F MOMBER

ORIGINAL

1





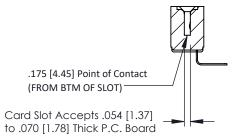
See Accompanying Pages for:

- Contact Bend Details
- Mounting Options

SECTION A-A

307 ENG MASTER
DATE: AUG. 11/09

SHEET 1 OF 3



J.LEE

307 Assembly

NTS

307 / 357 Card Edge Connector Part Number: 357-008-559-107			A
			DF
			С
	EDAC INC	THESE DRAWINGS AND SPECIFICATIONS ARE THE PROPERTY OF EDAC INCAND	S
	TORONTO, ONTARIO	SHALL NOT BE REPRODUCED,OR COPIED OR USED AS THE BASIS FOR THE	DF
YOUR CONNECTION TO	QUALITY & SERVICE	MANUFACTURE OR SALE OF APPARATUS WITHOUT WRITTEN PERMISSION.	



