



## **SUMMARY**

#### # Wires

Low voltage 10 Fluidic 1

Series 2P

Termination type Female solder

IP rating 50

AWG wire size 30.00 - 22.00 Cable Ø 3.20 - 9.20 mm

**Status** active

Matching parts CAB.015.GLA.C72G



Image is for illustrative purpose only

#### **Download**

Request a quote

Catalog

## **TECHNICAL DETAILS**

#### **Mechanics**

Shell Style/Model CK\*: Fixed receptacle with two nuts (back panel mounting)

Keying 3 keys (alpha=0, gamma=60; Plug: male contacts; Receptacle: female contacts)

Housing Material PSU (Polysulfone), gray

Weight 7.44 g

### **Performance**

Configuration 2P.015: 1 Fluidic, 10 Low V. Insulator L: PEEK for solder contacts

Rated Current 5 Amps

### **Specifications**

Test voltage (kV rms) Contact-contact: 1.15

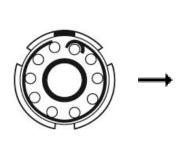
Air clerance min.: 0.9 mm Creepage distance min.: 0.9 mm

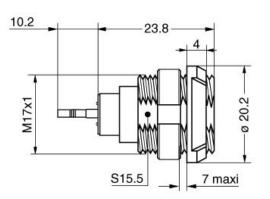
#### **Others**

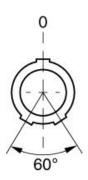
Endurance (Shell): >1000 mating cycles

LEMO products and services are provided "as is". LEMO makes no warranties or representations with regard to LEMO product & services or use of them, express, implied or statutory, including for accuracy, completeness, or security. The user is fully responsible for his products and applications using LEMO components.

# **DRAWINGS**







### **Dimensions**

	Α	N	a
mm.	20.2	23.8	10.2
in.	0,80	0,94	0,40

# **RECOMMENDED BY LEMO**

**Tools** 

**Cables** 

LEMO products and services are provided "as is". LEMO makes no warranties or representations with regard to LEMO product & services or use of them, express, implied or statutory, including for accuracy, completeness, or security. The user is fully responsible for his products and applications using LEMO components.