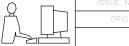
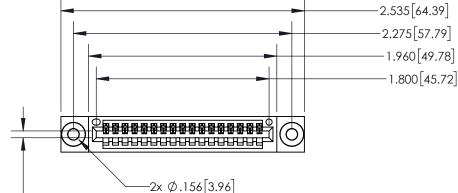
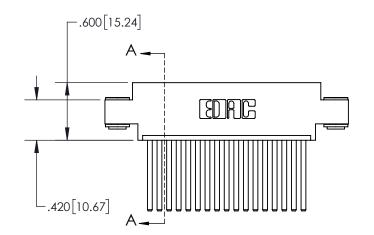
## **Contact Dimensions:** 544-Wire Wrap .050x.025(1.27x0.64) - Tail LG=.750(19.05) .100 (2.54) Contact Spacing x .200 (5.08) Row Spacing







CARD SLOT ACCEPTS -.054" [1.37] TO .070"[1.78] THICK PCB



.330[8.38] **CARD SLOT** 

**SECTION A-A** 

-.370[9.40]

.160[4.06] POINT OF CONTACT

INSULATOR MATERIAL: THERMOPLASTIC, UL 94V-0

CONTACT MATERIAL; COPPER TIN ALLOY
CONTACT PLATING: GOLD ON THE MATING AREA, TIN PLATING
ON THE CONTACT TAILS, NICKEL UNDERPLATE

845/895 SERIE	S HIGH TEMP	CARD	EDGE	CONNEC	CTOR
PART NUMBER	2: 845-017-54	4-603			

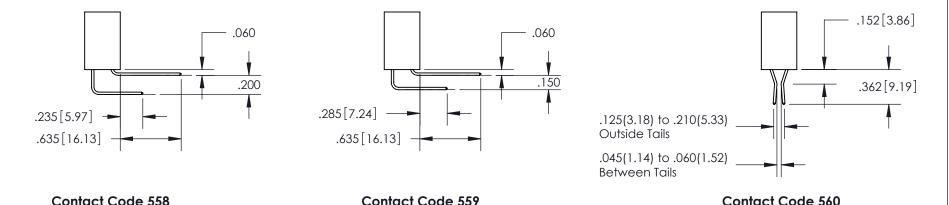
YOUR CONNECTION TO QUALITY & SERVICE

ACAD REFERENCE NO. 845-ENG-MASTER				
DRAWN: R.STA.MONICA	DATE:MAY.16/2017			
CHECKED:	DATE:			
SCALE: 1:1	SHEET 1 OF 2			
DRAWING NUMBER	ISSUE			

845-ENG-MASTER







- INSULATOR MATERIAL: THERMOPLASTIC POLYESTER, UL 94V-0 DAP MATERIAL AVAILABLE UPON REQUEST
- CONTACT MATERIAL; COPPER ALLOY

CONTACT PLATING: GOLD ON THE MATING AREA, TIN PLATING ON THE CONTACT TAILS, NICKEL UNDERPLATE

## 845/895 SERIES HIGH TEMP CARD EDGE CONNECTOR CONTACT CODE 555,556,558,559,560 DIMENSIONS

YOUR CONNECTION TO QUALITY & SERVICE

	ACAD REFERENCE NO. 845-ENG-MASTER					
	DRAWN: R.STA.MONICA	DATE: <b>MAY.16/2017</b>				
	CHECKED:	DATE:				
	SCALE: 1:1	SHEET 2 OF 2				
D	DRAWING NUMBER	ISSUE				

845-ENG-MASTER