



RAISING THE BAR MP - COUNT ON IT

Push-to-Reset Circuit Breaker Small Package UL489 Protector Cadmium - Free High Capacity 5000AIC



SUPERIOR CIRCUIT PROTECTION

www.mechprod.com

FEATURES: AC/DC ratings from 5 to 30A UL, CSA, VDE, CCC ROHS Compliance - Cd free High capacity in a small package Double-break contact mechanism Withstands short circuit conditions as high as 5kA

Series 02 Specifications



| Standard Amp Ratings | Model 252: 15A and 20A | | | | | |
|-------------------------|--|--|--|--|--|--|
| | Model 600: 5A*, 7A*, 10A, 15A and 20A | | | | | |
| | Model 601: 30A | *Consult factory for amperage ratings 5-7A | | | | |
| Maximum Voltage Ratings | Model 252: 120VAC | | | | | |
| | Model 600: 277VAC/32VDC | | | | | |
| | Model 601: 277VAC | | | | | |
| Ultimate Trip | Must hold 100% at 25C / 77F, Must trip at 135% w | vithin 1 hour | | | | |
| Dielectric Strength | 1500VAC Minimum | | | | | |
| Interrupt Capacity | Model 252: 5,000A/120VAC per UL489 | Model 252: 5,000A/120VAC per UL489 | | | | |
| (UL489 and UL1077) | Model 600: 5,000A/277VAC per UL1077, 1,000A/120VAC per UL1077 | | | | | |
| | Model 601: 5,000/277VAC per UL1077 | | | | | |
| Inrush Capacity | Will not trip at 35X rated current for 1/2 cycle (0.0 | 08 sec.) | | | | |
| Regulatory Approvals | | | | | | |
| Model 252 | UL - Recognized per UL489 (File #14942) suitable for branch circuit protection | | | | | |
| | CSA - Certified per C22.2 No. 5 (File #LR13089) | | | | | |
| | VDE - Certified to IEC STD 60934 (License #40011788) | | | | | |
| | CCC - CQC STD GB17701-2008 (Certificate #2005010307139109) | | | | | |
| Model 600 | UL -Recognized per UL1077 (File #E27727) | | | | | |
| | CSA - Certified per C22.2 No. 235 (File #LR27156) | | | | | |
| | VDE - Certified to IEC STD 60934 (License #40011788) | | | | | |
| | CCC-CQC STD GB17701-2008 (Certificate #2005010307139109) | | | | | |
| Model 601 | UL - Recognized per UL1077 (File #E27727) | | | | | |
| | CSA -Certified per C22.2 No. 235 (File #LR27156) | | | | | |
| | CCC - CQC STD GB17701-2008 (Certificate #2005010307139109) | | | | | |

Ambient Temperature Correction Factor

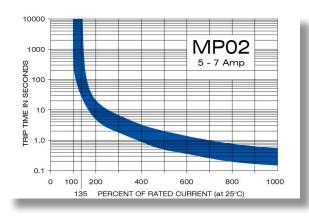
| Ambient Temperature Correction Factor | | | | | Voltage Drop | | | |
|--|----------|---------|----------|-----------|--------------|-----------|--------------------|-----------|
| Current Rating | °F ⁰C | 32 0 | 77 25 | 104 40 | 122 50 | 140 60 | Model Ampe Rang | 5 |
| 5 & 7A | | 0.84 | 1.00 | 1.15 | 1.3 | 1.53 | 252 15A & 2 | 20A 0.25V |
| 10 to 30A | | 0.88 | 1.00 | 1.11 | 1.2 | 1.32 | 600 5&7 | A 0.35V |
| Factors are typical for amperages listed | | | | | 10 & 2 | 0A 0.25V | | |
| | | | | | | | 601 30A | 0.15V |

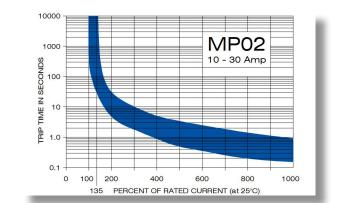
Overload Trip Time Data (in seconds)

| Current Rating | 200% | 300% | 400% | 500% | 600% | 800% | 1000% |
|----------------|--------|-----------|-----------|-----------|------------|------------|-------------|
| 5 - 7 A | 5 - 20 | 1.7 - 6.4 | 0.9 - 3.1 | 0.5 - 1.9 | 0.35 - 1.4 | 0.2 - 0.76 | 0.17 - 0.53 |
| 10 - 30 A | 5 - 30 | 1.8 - 10 | 0.9 - 5 | 0.5 - 3.3 | 0.38 - 2.3 | 0.2 - 1.3 | 0.15 - 0.9 |



Series 02 Operating Characteristics

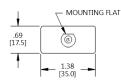




Trip curves presentated are based on typical samples and are for reference. Please consult the factory for more specific application information. Trip curves are specified at 25° C / 77° F

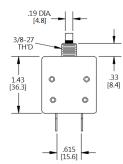
Series 02 Physical Configuration

Case Sizes: Models 252 - 600 (See Part Numbering Guide)



Models 252 and 600 offer single-pole, push-to-reset circuit protection. Standard terminals are 0.250" quick-connect type. Standard through-hole mounting is threaded 3/8"-27 bushing with a D-shaped flat for anti-rotation requirements.

Recommended bushing torque 10 in-lbs.



1.88 [47.5]

Note: All dimensions are in inches [mm]







Knurlnut (Nylon)

Palnut Knurlnut

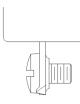
Hexnut





If the actuator button is imprinted with the amp rating, the flat on the panel cutout should be to the left of the actuator in vertical orientation. If no amp stamp is specified, the flat can be oriented horizontally.

Standard terminals on Model 601



Model 601, rated at 30A comes with standard #10-32 screw terminals



 Mechanical Products Company
 1112 N. Garfield St. Lombard, IL 60148 helpme@mechprod.com

 Mechanical Products Company
 phone 630 | 953 | 4100
 fax 630 | 953 | 4110
 www.mechprod.com

Series 02 Part Numbering Guide

| ļ | P/N: | | | | - | | |
|------|--|------|---|-------------------|-------------------------|----------|--|
| | | | | | | | |
| Code | Model | Code | Variation | Code | Amp Ratings | Code | Hardware |
| | UL489 recognized, CSA certified 5,000A interrupt @ 120VAC | 001 | 3/8"-27 dia. Threaded mounting bushing w/ anti-rotation flat. 0.250" quick-connect terminals. White Actuator with trip indicator | 150 200 | 15.0A 20.0A | 50 51 | Palnut / Knurlnut / Name Plate Palnut / Knurlnut |
| 252 | | 041 | 3/8"-27 dia. Threaded mounting bushing w/ anti-rotation flat. 0.250" quick-connect terminals. Terminals bent outbound 90 degrees White Actuator with trip indicator | | | 54 | Hexnut / Hexnut |
| | | 401 | 3/8"-27 dia. Threaded mounting bushing w/ anti-rotation flat. 0.250" quick-connect terminals. White Actuator with trip indicator. Black ampere rating marking on actuator | | | | |
| | UL1077 recognized, CSA certified: 5,000A interrupt @ 277VAC 1,000A interrupt @ 32VDC | 001 | 3/8"-27 dia. Threaded mounting bushing w/ anti-rotation flat. 0.250" quick-connect terminals. White Actuator with trip indicator | 050 070 100 | 5.0A* 7.0A* 10.0A | | |
| | | 011 | 3/8"-27 dia. Threaded mounting bushing | | 15.0A | | |
| 600 | | | w/ anti-rotation flat. 0.250" quick-connect terminals. White actuator with trip indicator. Black ampere rating marking on actuator | 200 | 20.0A | | |
| | | 017 | 3/8"-27 dia. Threaded mounting bushing w/ anti-rotation flat. 0.250" quick-connect terminals. Terminals bent outbound 90 degrees. White actuator with trip indicator | | | | |
| 601 | UL1077 recognized, CSA certified: 5,000A interrupt @ 277VAC | 001 | 3/8"-27 dia. Threaded mounting bushing w/ anti-rotation flat. #10-32 UNF screw terminals. White Actuator with trip indicator. | 300 | 30.0A | | |

*Contact Factory for amperage ratings 5-7A



WARNING: Cancer & Reproductive Harm www.p65warnings.ca.gov/