Contact Dimensions:
558-90 Degree Bend (Code 541 Contacts)
See Sheet 2 for Contact Code 555, 556, 558, 559, 560 Dimensions

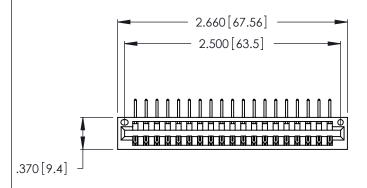
THIS IS A C.A.D. GENERATED DRAWING DO NOT MAKE MANUAL REVISIONS TO MASTER.

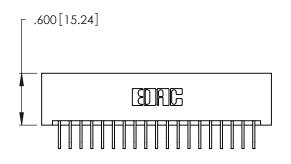


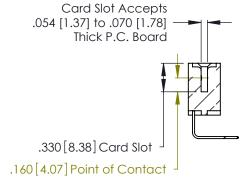
ISSUE NUMBER

ORIGINAL

1







- INSULATOR MATERIAL: THERMOPLASTIC POLYESTER, UL 94V-0 CONTACT MATERIAL; COPPER, NICKEL, TIN_ALLOY CA-725
- CONTACT PLATING: GOLD ON THE MATING AREA, TIN-LEAD ON THE CONTACT TAILS, NICKEL UNDERPLATE

| 346/396 SERIES CARD EDGE CONNECTOR |
|------------------------------------|
| PART NUMBER: 346-019-558-101 |



EDAC INC TORONTO, ONTARIO CANADA

THESE DRAWINGS AND SPECIFICATIONS ARE THE PROPERTY OF EDAC INC.,AND SHALL NOT BE REPRODUCED, OR COPIED OR USED AS THE BASIS FOR THE MANUFACTURE OR SALE OF APPARATUS WITHOUT WRITTEN PERMISSION.

| ACAD REFERENCE NO. | | 346-ENG-MASTER | |
|--------------------|-------|------------------|-------|
| DRAWN: | J.LEE | DATE: APR. 22/09 | |
| CHECKED: | | DATE: | |
| SCALE: | N.T.S | SHEET 1 | OF 2 |
| DRAWING NUMBER | | | ISSUE |
| 346-ENG-MASTER | | | 1 |
| | | | |

THIS IS A C.A.D. GENERATED DRAWING DO NOT MAKE MANUAL REVISIONS TO MASTER.

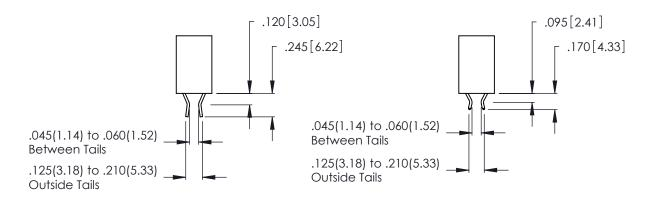
Contact Code 556

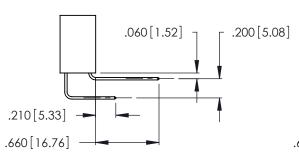


ISSUE NUMBER

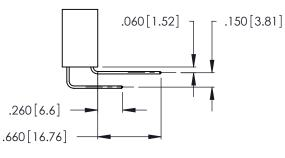
ORIGINAL

(1)





Contact Code 555



.045(1.14) to .060(1.52) Between Tails .125(3.18) to .210(5.33) **Outside Tails**

.165 [4.19] .375 [9.54]

Contact Code 558

Contact Code 559

Contact Code 560

INSULATOR MATERIAL: THERMOPLASTIC POLYESTER, UL 94V-0 CONTACT MATERIAL; COPPER, NICKEL, TIN ALLOY CA-725 CONTACT PLATING: GOLD ON THE MATING AREA, TIN-LEAD ON THE CONTACT TAILS, NICKEL UNDERPLATE

YOUR CONNECTION TO QUALITY & SERVICE

EDAC INC TORONTO, ONTARIO CANADA

346/396 SERIES CARD EDGE CONNECTOR

CONTACT CODE 555,556,558,559,560 DIMENSIONS

THESE DRAWINGS AND SPECIFICATIONS ARE THE PROPERTY OF EDAC INC.,AND SHALL NOT BE REPRODUCED, OR COPIED OR USED AS THE BASIS FOR THE MANUFACTURE OR SALE OF APPARATUS WITHOUT WRITTEN PERMISSION.

| ACAD REFERENCE NO. | 346-ENG-MASTER | |
|--------------------|------------------|--|
| DRAWN: J.LEE | DATE: APR. 22/09 | |
| CHECKED: | DATE: | |
| SCALE: 1:1 | SHEET 2 OF 2 | |
| DRAWING NUMBER | ISSUE | |
| 346-ENG-MASTER | 1 1 | |