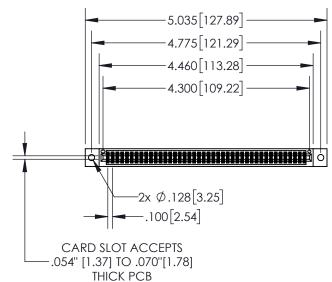
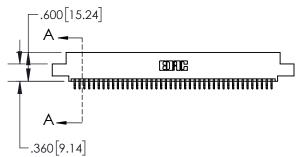
## **Contact Dimensions:**

556-Extender Board Bend (Code 520 Contacts)
See Sheet 2 for Contact Code 555, 556, 558, 559, 560 Dimensions





- 845/895 SERIES HIGH TEMP CARD EDGE CONNECTOR PART NUMBER: 845-084-556-502
- YOUR CONNECTION TO QUALITY & SERVICE

	ACAD REFERENCE NO	. 845-ENG-MASTER
	DRAWN: R.STA.MONICA	DATE:MAY.16/2017
	CHECKED:	DATE:
	SCALE: 1:2	SHEET 1 OF 2
)	DRAWING NUMBER	ISSLIE

-.200 [5.08]

.330[8.38] **CARD SLOT** 

.370 [9.40]

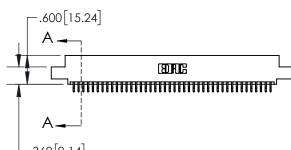
**SECTION A-A** 

.160 4.06

POINT OF CONTACT 1

845-ENG-MASTER

5.035[127.89] -4.775[121.29] -4.460[113.28] -4.300[109.22]	_
2x Ø.128[3.25] 100[2.54]	_
CARD SLOT ACCEPTS054" [1.37] TO .070"[1.78] THICK PCB	



INSULATOR MATERIAL: THERMOPLASTIC, UL 94V-0

CONTACT MATERIAL; COPPER TIN ALLOY CONTACT PLATING: GOLD ON THE MATING AREA, TIN PLATING ON THE CONTACT TAILS, NICKEL UNDERPLATE







- INSULATOR MATERIAL: THERMOPLASTIC POLYESTER, UL 94V-0 DAP MATERIAL AVAILABLE UPON REQUEST
- CONTACT MATERIAL; COPPER ALLOY

CONTACT PLATING: GOLD ON THE MATING AREA, TIN PLATING ON THE CONTACT TAILS, NICKEL UNDERPLATE

## 845/895 SERIES HIGH TEMP CARD EDGE CONNECTOR CONTACT CODE 555,556,558,559,560 DIMENSIONS

YOUR CONNECTION TO QUALITY & SERVICE

	ACAD REFERENCE NO	. 845-ENG-MASTER
	DRAWN: R.STA.MONICA	DATE:MAY.16/2017
	CHECKED:	DATE:
	SCALE: 1:1	SHEET 2 OF 2
D	DRAWING NUMBER	ISSUE

845-ENG-MASTER