

2

REVISIONS

REVISIONS					
Ρ	LTR	DESCRIPTION	DATE	DWN	APVD
	1	PRELIMINARY DRAWING	16JUN2015	АD	SH
	2	ADD NEW DASH NUMBER	19JUN2015	АD	SH
	4	REVISE BOM	25JUN2015	АD	SH
	8	ADDED DASH NUMBER 2288226-4	06FEB2017	ТΧ	SH

D

С

MATERAIL : CAGE :0.3MM THICK NICKEL SILVER ALLOY; EMI SPRING: COPPER ALLOY; HEAT SINK CLIP: STAINLESS STEEL; HEAT SINK:ALUMINUM ALLOY; RECEPTACLE COVER:ZINC ALLOY;

FINISH: EMI SPRING -1.27um NICKEL PALTING OVER ALL; HEAT SINK:BLACK ANODIZED COATING; RECEPTACLE COVER: 1.27um MIN NICKEL PLATING OVER COPPER PLATING; HEAT SINK CLIP: PASSIVATE;

3.MATES WITH CFP MSA COMPLIANT TRANSCIVERS.

4. DATUM AND BASIC DIMENSION ESTABLISHED BY CUSTOMER.

5. MINIMUM PC BOARD THICKNESS: SIGLE SIDE APPLICATIONS=2.99 \pm 0.63mm.

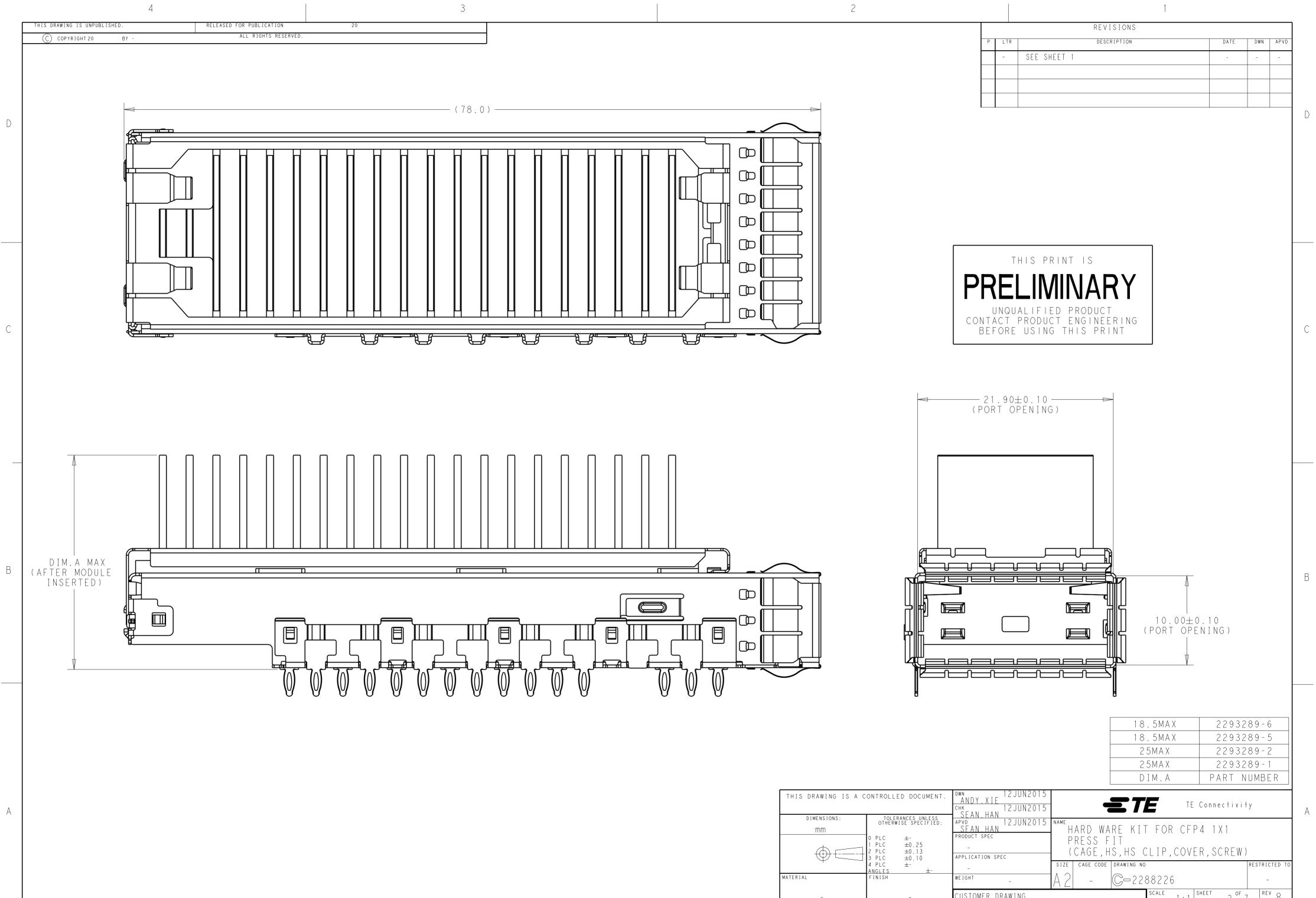
6. PADS AND VIAS CHASSIS GROUND;

:REFFERENCE APPLICATION SPEC 114-XXXX,HOLE A, FOR RECOMMENDED DRILL HOLE DIAMETER AND PLATING THICKNESS.

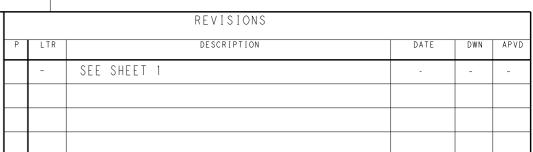
	1	-	-	-	2293289-6		
	-	1	-	-	2293289-5	CAGE ASSEMBLY WITH HS,CFP4 1X1	4
	-	-	1	-	2293289-2		
	2	2	2	2	2292789-1	SCREW	3
	1	1	1	1	2288228-1	RECEPTACLE COVER ASSEMBLY	2
	-	-	-	1	2293289-1	CAGE ASSEMBLY WITH HS,CFP4 1X1	1
	- 4	- 3	- 2	- 1	PAR NUMBER	DESCRIPTION	ΙΤΕΜ
THIS DRAWING IS A CONTROLLED DOCUMENT.			Снк	NDY.XIE EAN.HAN		vity	
	DIMENSION MM	0 F 1 F 2 F	TOLERANCES UI OTHERWISE SPEC PLC ±- PLC ±0.25 PLC ±0.13 PLC ±0.10	IFIED: APVI		15 NAME HARD WARE KIT FOR CFP4 1X1 PRESS FIT (CAGE,HS,HS CLIP,COVER,SCRE	W)
MA	TERIAL 1	4 F ANG	PLC ±- GLES NISH	±	- GHT - STOMER DRAWING	A 2 - C=2288226	restricted to - of 7 Rev 8

В

А





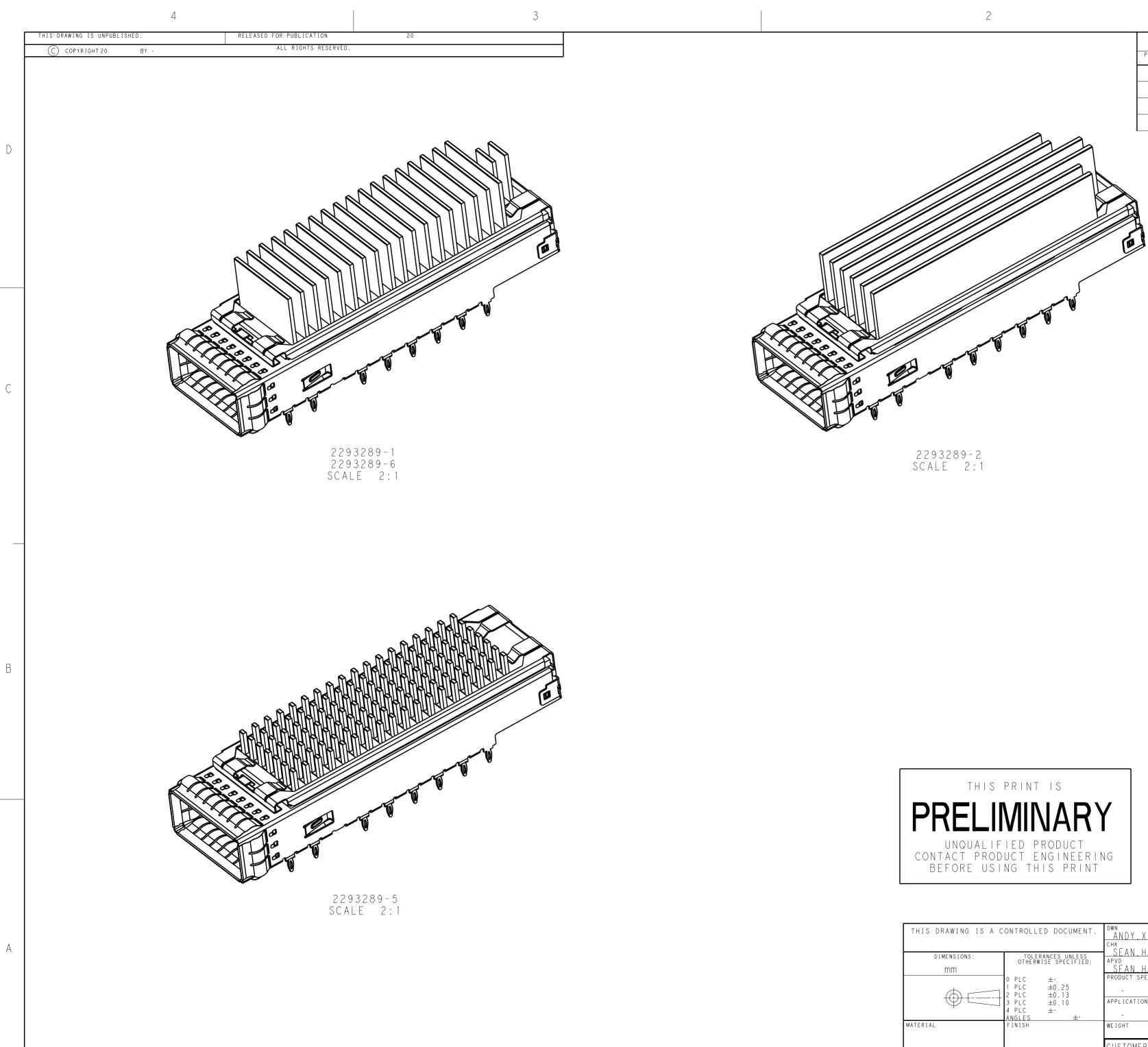




	DIMENSIONS : MM	TOLERANCES UNLESS OTHERWISE SPECIFIED:	SEAN. HAN APVD 12JUN2015 SEAN. HAN	HARD WARE KIT FOR CFP4 1X1
		0 PLC ±- 1 PLC ±0.25 2 PLC ±0.13 3 PLC ±0.10 4 PLC ±- ANGLES ±-	PRODUCT SPEC - APPLICATION SPEC -	PRESS FIT (CAGE, HS, HS CLIP, COVER, SCREW) size cage code drawing no restricted to
ſ	MATERIAL	FINISH	WEIGHT _	A2 - C-2288226 -
	_	-	CUSTOMER DRAWING	SCALE 1:1 SHEET 2 OF 7 REV 8

D

Δ





Ρ	LTR	DESCRIPTION	DATE	DWN	APVD
	-	SEE SHEET 1	-	-	-

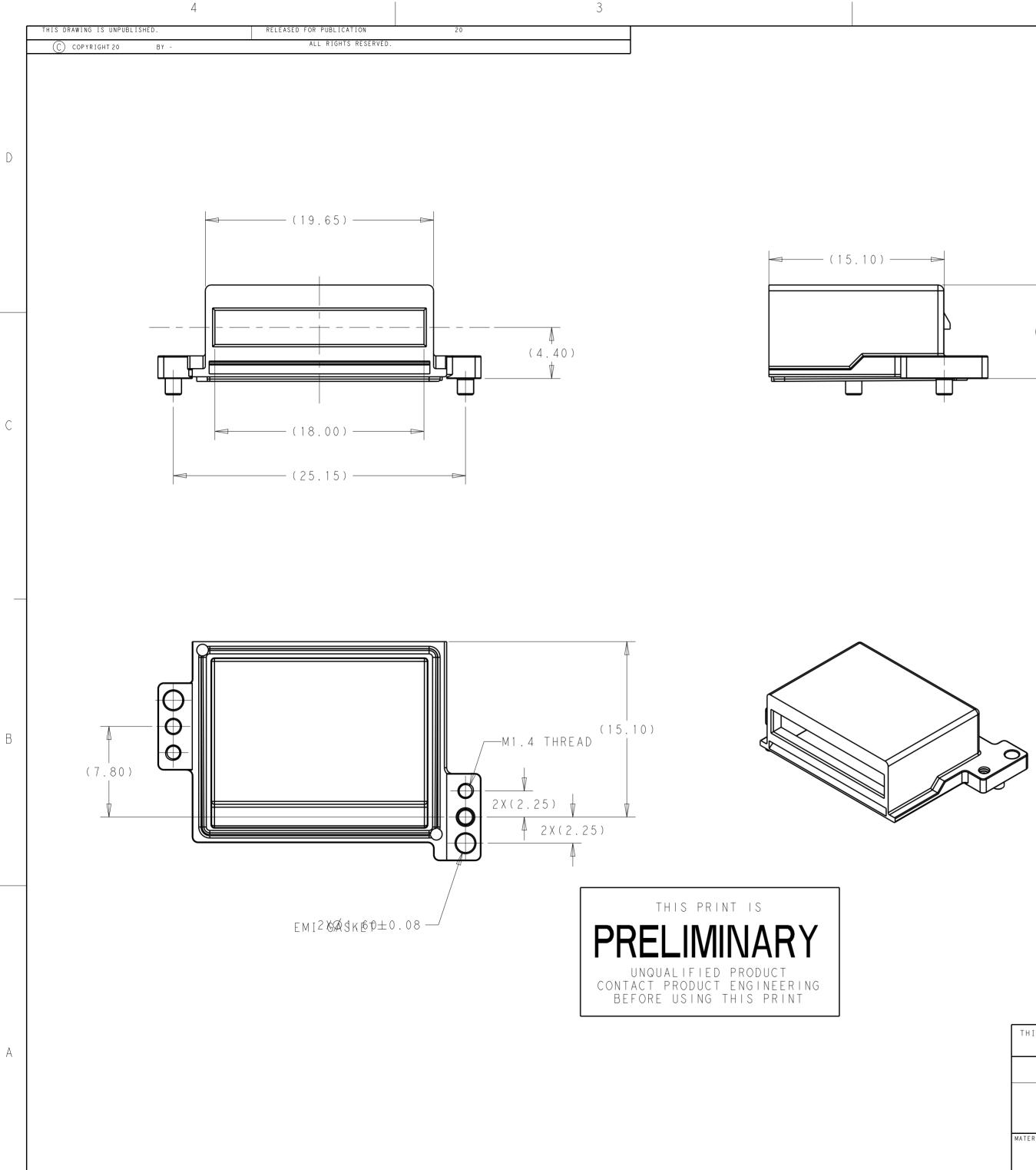
THIS DRAWING IS A CONTROLLED DOCUMEN	· <u>ANDY.XIE</u> снк 12JUN2015 SEAN.HAN	TE Connectivity
DIMENSIONS: TOLERANCES UNLESS OTHERWISE SPECIFIED		HARD WARE KIT FOR CFP4 1X1
0 PLC ±- 1 PLC ±0.25 2 PLC ±0.13 3 PLC ±0.10	PRODUCT SPEC	PRESS FIT (CAGE, HS, HS CLIP, COVER, SCREW)
4 PLC ±- ANGLES ±-	-	SIZE CAGE CODE DRAWING NO
MATERIAL FINISH	WEIGHT _	A2 - C-2288226 -
	CUSTOMER DRAWING	scale 1:1 sheet 3 of 7 rev 8

С

В

А

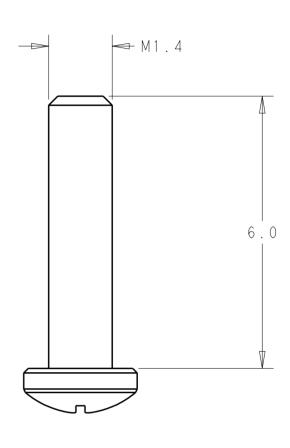
D

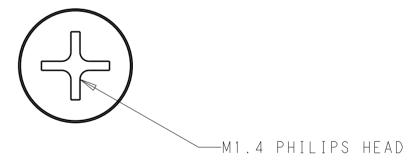




		1			
		REVISIONS			
P	LTR	DESCRIPTION	DATE	DWN	APVD
	-	SEE SHEET 1	-	-	-

(8.05)





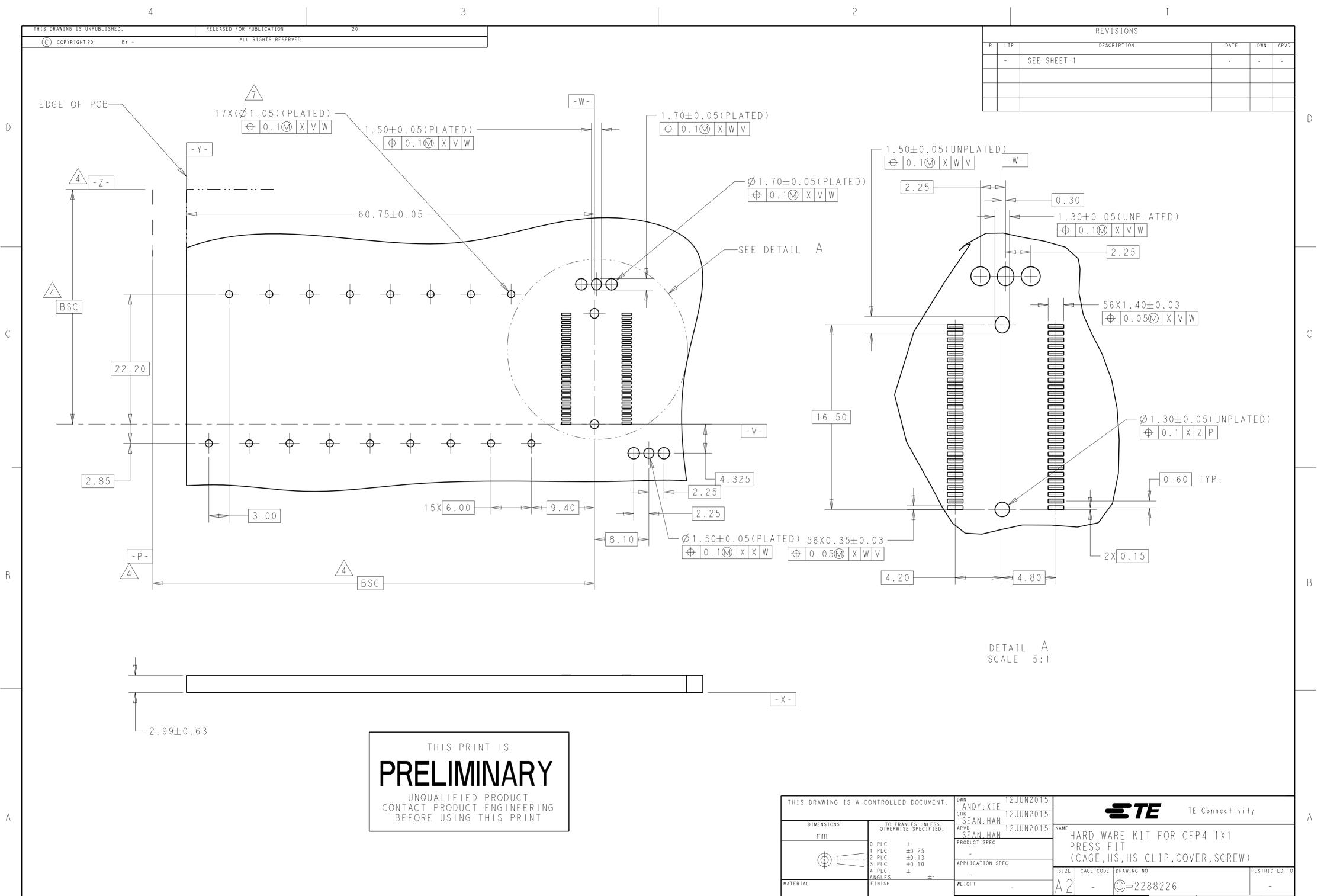
THIS DRAWING IS A C	CONTROLLED DOCUMENT.	ANDY.XIE CHK 12JUN2015 SEAN.HAN	TE Connectivity
	TOLERANCES UNLESS OTHERWISE SPECIFIED: 0 PLC ±- 1 PLC ±0.25 2 PLC ±0.13 3 PLC ±0.10		HARD WARE KIT FOR CFP4 1X1 PRESS FIT (CAGE,HS,HS CLIP,COVER,SCREW)
MATERIAL -	4 PLC ±- ANGLES ±- FINISH	- weight CUSTOMER DRAWING	SIZE CAGE CODE DRAWING NO A 2 - C=2288226 - SCALE 1 1 SHEET 4 OF 7 REV 8

D

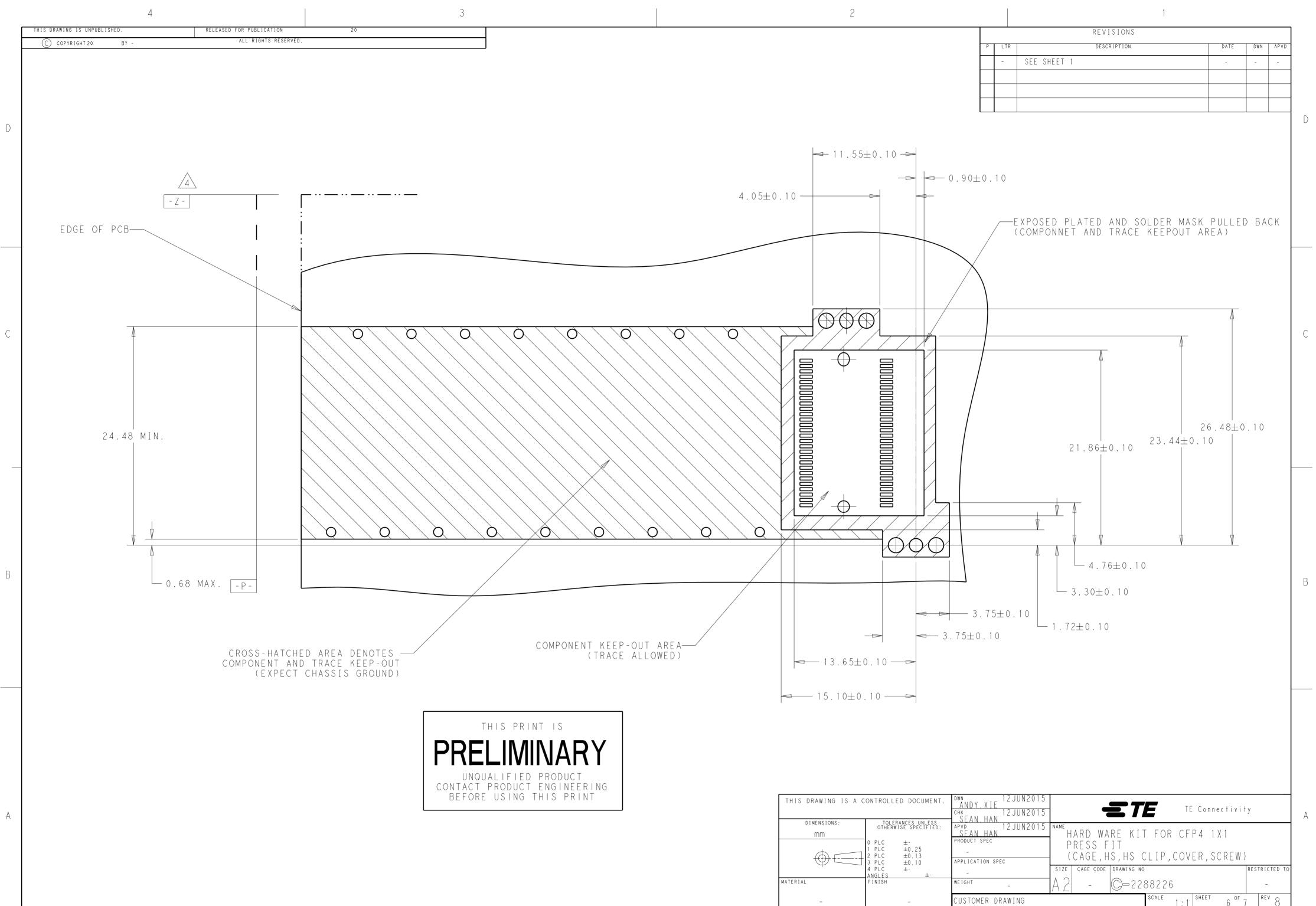
С

В

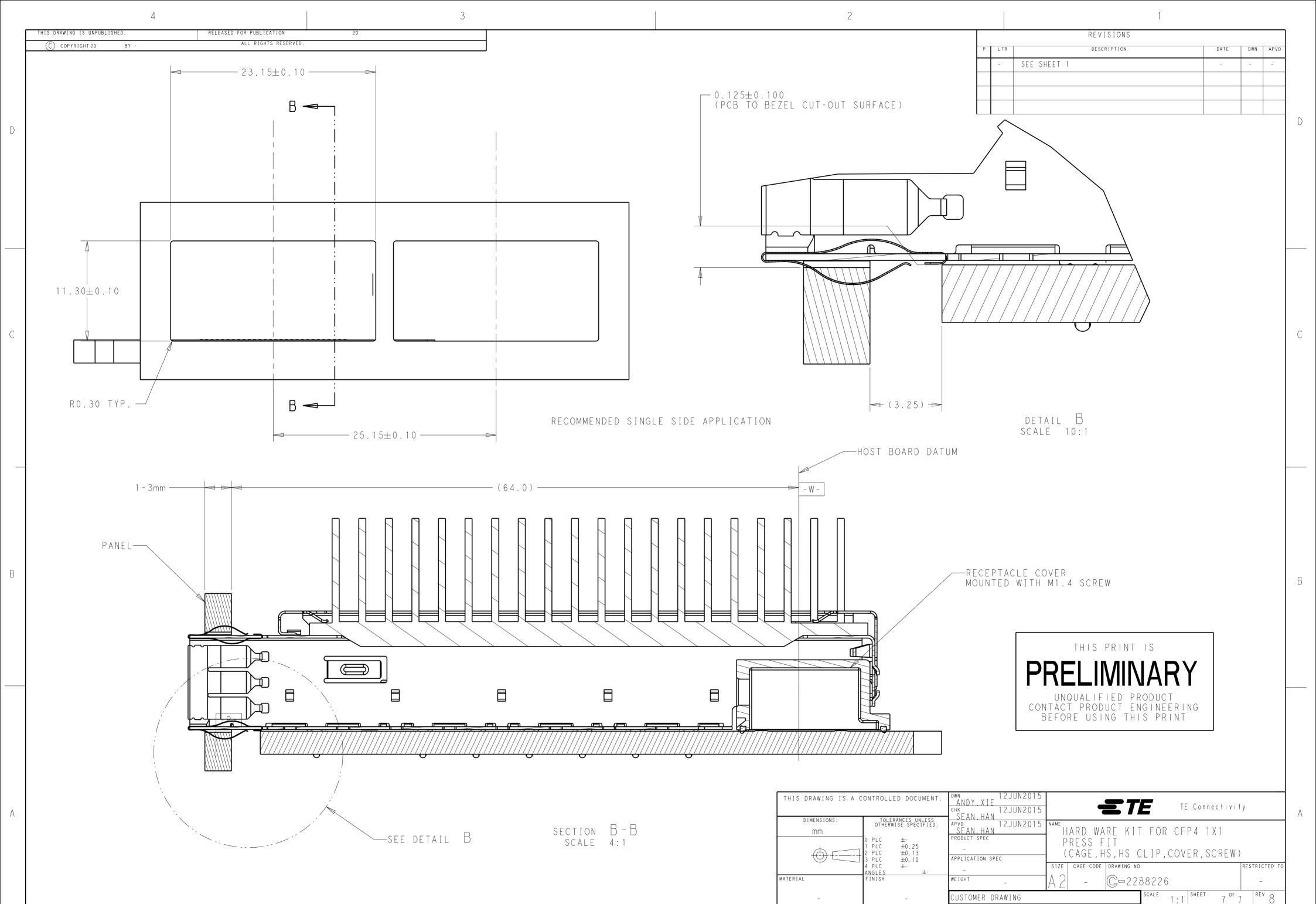
А



THIS DRAWING IS A C	ONTROLLED DOCUMENT.	DWN 12JUN2015 ANDY.XIE CHK 12JUN2015	TE Connectivity
DIMENSIONS:	TOLERANCES UNLESS OTHERWISE SPECIFIED: 0 PLC ±- 1 PLC ±0.25 2 PLC ±0.13 3 PLC ±0.10	APVD 12JUN2015 SFAN.HAN PRODUCT SPEC	HARD WARE KIT FOR CFP4 1X1 PRESS FIT (CAGE,HS,HS CLIP,COVER,SCREW)
MATERIAL -	4 PLC ±- ANGLES ±- FINISH	weight _ CUSTOMER DRAWING	SIZE CAGE CODE DRAWING NO A 2 - C=2288226 - SCALE 1:1 SHEET 5 OF 7 REV 8



_				
	THIS DRAWING IS A C	ONTROLLED DOCUMENT.	DWN 12JUN2015 ANDY.XIE CHK 12JUN2015 SEAN.HAN	TE Connectivity
-	DIMENSIONS:	TOLERANCES UNLESS OTHERWISE SPECIFIED: 0 PLC ±- 1 PLC ±0.25 2 PLC ±0.13 3 PLC ±0.10		HARD WARE KIT FOR CFP4 1X1 PRESS FIT (CAGE,HS,HS CLIP,COVER,SCREW)
	MATERIAL	4 PLC ±- ANGLES ±- FINISH		SIZE CAGE CODE DRAWING NO A 2 - C=2288226 - SCALE A SHEET OF TREV O
	-	-	COSTOMEN DRAWING	



|