Mounting Option

Contact Detail

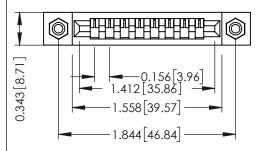
#4-40 Unified Threaded Inserts

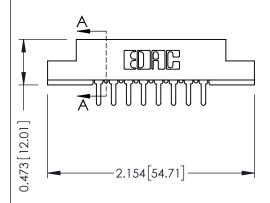
PC Tail .046x.013(1.17x0.33) - Tail LG=.213(5.41) .156 [3.96] Contact Spacing x .200 [5.08] Row Spacing

THIS IS A C.A.D. GENERATED DRAWING DO NOT MAKE MANUAL REVISIONS TO MASTER.



ISSUE NUMBER 1 ORIGINAL



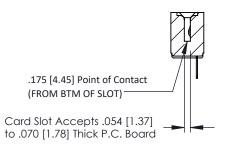


See Accompanying Pages for:

- **Contact Bend Details**
- **Mounting Options**

SECTION A-A

307 ENG MASTER



ACAD REFERENCE NO.

307 / 357 Card Edge Connector				
•				
Part Number: 307-008-425-108				
	EDAC INC	THESE DRAWINGS AND SPECIFICATIONS ARE THE PROPERTY OF EDAC INC. AND		
	TORONTO, ONTARIO	SHALL NOT BE REPRODUCED,OR COPIED		
	CANADA	OR USED AS THE BASIS FOR THE		

YOUR CONNECTION TO QUALITY & SERVICE

08		DRAWN: J.LFF	DATE: AL	IG. 11/09
		CHECKED:	DATE:	
THESE DRAWINGS AND SPECIFICATIONS ARE THE PROPERTY OF EDAC INC.,AND SHALL NOT BE REPRODUCED,OR COPIED OR USED AS THE BASIS FOR THE MANUFACTURE OR SALE OF APPARATUS WITHOUT WRITTEN PERMISSION.		SCALE: NTS	SHEET	1 OF 3
	DRAWING NUMBER	•	ISSUE	
	MANUFACTURE OR SALE OF APPARATUS	307 Assembly	/	1
	4			1



