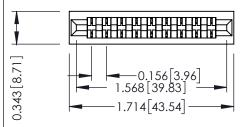
Mounting Option No Mounting Lugs **Contact Detail**

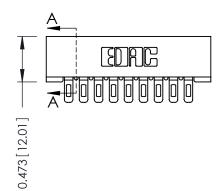
Wire Hole .089x.014(2.29x0.36) - Tail LG=.213(5.41) .156 [3.96] Contact Spacing x .200 [5.08] Row Spacing

THIS IS A C.A.D. GENERATED DRAWING DO NOT MAKE MANUAL REVISIONS TO MASTER.



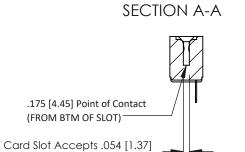
ISSUE NUMBER ORIGINAL





See Accompanying Pages for:

- **Contact Bend Details**
- **Mounting Options**



to .070 [1.78] Thick P.C. Board

307 / 357 Card Edge Connector Part Number: 357-009-401-101



EDAC INC TORONTO, ONTARIO CANADA

THESE DRAWINGS AND SPECIFICATIONS ARE THE PROPERTY OF EDAC INC.,AND SHALL NOT BE REPRODUCED,OR COPIED OR USED AS THE BASIS FOR THE MANUFACTURE OR SALE OF APPARATUS WITHOUT WRITTEN PERMISSION.

	ACAD REFERENCE NO.	307 ENG MASTER	
	DRAWN: J.LEE	DATE: AUG. 11/09	
	CHECKED:	DATE:	
	SCALE: NTS	SHEET	OF 3
	DRAWING NUMBER		ISSUE
	307 Assembly		1



